


Series 2, Wall-mounted cooker hood, 80 cm, clear glass black printed DWK85DK60B







The Inclined Hood with Touch Select Basic Control and a low noise motor for an odor and noise free kitchen.

- Especially silent: maximum hood performance, minimum noise.
- An impressive extraction rate of m3/h ensures this hood will have your kitchen odour free in no time.
- Intensive speed setting: removes strong kitchen odours quickly and effectively.
- Intensive speed setting with reset: automatically resets the hood to normal speed setting
- **LED Illumination:** The energy-saving lighting provides bright and clear lighting for the hob area.

Technical Data

Typology: Wall-mounted

Length of electrical supply cord: 150.0 cm

Height of the appliance: 375 mm

Minimum distance above an electric hob : 450 mm Minimum distance above a gas hob : 650 mm

Net weight : 11.7 kg Type of control : Electronic

Maximum output air extraction: 430 m³/h
Boost position output recirculating: 550.0 m³/h
Maximum output recirculating air: 445 m³/h
Boost position air extraction: 550 m³/h

Number of lights (Stck) : 2 Noise level : 60 dB(A) re 1 pW Diameter of air outlet : 150 mm

Grease filter material : Washable aluminium

EAN code: 4242005396290 Connection rating: 223 W Fuse protection: 4 A Voltage: 220-240 V Frequency: 50 Hz Plug type: GB plug

Installation type : Wall-mounted





Series 2, Wall-mounted cooker hood, 80 cm, clear glass black printed DWK85DK60B

The Inclined Hood with Touch Select Basic Control and a low noise motor for an odor and noise free kitchen.

Design:

- Inclined glass common design
- wall-mounted
- Black glass
- Suitable for ducted or recirculating operation
- For recirculated extraction recirculating kit (accessory) needed

Core Features:

- Capacitor motor
- 2 x LED lights
- Colour Temperature: 4000 K
- Light Intensity: 127 lux
- 1 metal grease filter(s).

Comfort Features:

- Electronic control via TouchControl, backlighted
- 3 power levels & intensive setting
- Automatic reset from intensive to normal setting after 5 min.
- Saturation indicator for metal and charcoal filter

Cleaning Comfort:

- Large opening angle of the glass plate with locking function for an easy filter accessibility and easy cleaning.
- Easy to clean smooth surfaces and materials.
- Removable metal grease filters dishwasher-safe

Performance Exhaust:

- According to EN 61591 and EN/ IEC 60704-2-13 your appliance can achieve the following values in exhaust mode: Speed 1: extraction rate 220 m3/h; noise level 46 dB (A) re1pW Speed 2: extraction rate 315 m3/h; noise level 53 dB (A) re1pW Speed 3: extraction rate 430 m3/h; noise level 60 dB (A) re1pW Intensive 1: extraction rate 550 m3/h; noise level 65 dB (A) re1pW

Performance Recirculation:

- According to EN 61591 and EN/ IEC 60704-2-13 your appliance can achieve the following values in recirculation mode with standard recirculation kit (available as optional accessory): Speed 1: extraction rate 215 m3/h; noise level 51 dB (A) re1pW Speed 2: extraction rate 300 m3/h; noise level 61 dB (A) re1pW) Speed 3: extraction rate 445 m3/h; noise level 69 dB (A) re1pW) Intensive Speed 1: extraction rate550 m3/h; noise level 72 dB (A) re1pW)

Technical Information and Sustainability:

- Consumption data:
- Energy Efficiency Class: A (at a range of energy efficiency classes from A+++ to D)
- Average Energy Consumption: 43.8 kWh/year*
- Blower Efficiency Class: A*
- Lighting Efficiency Class: A*
- Grease Filtering Efficiency Class: E*
- Power rating: 223 W
- Voltage: Nominal voltage: 220 240 V

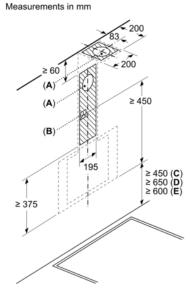
Planning and Installation Information:

- Dimensions exhaust air (HxWxD): 690-900 x 790 x 325 mm
- Dimensions recirculating (HxWxD): 720-975 x 790 x 325 mm
- Diameter pipe Ø 150 mm (Ø 150 mm enclosed)
- Electrical cable length 1.5 m
- Back-pressure flap: Yes

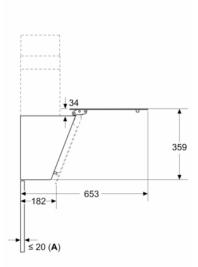


Series 2, Wall-mounted cooker hood, 80 cm, clear glass black printed DWK85DK60B

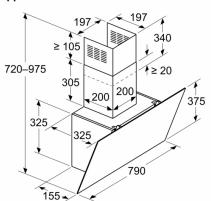
Managementa in man



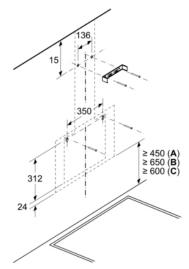
Measurements in mm



Measurements in mm Appliance in circulated air mode



Measurements in mm Wall installation with chimney



Measurements in mm Appliance in exhaust air mode

