

Ready when you are

Our stylish ready to fit kitchens come in a range of designs and colours, giving you a kitchen to be proud of, whatever your budget. It couldn't be easier to get everything you need for your kitchen, including cabinets, doors, handles and fixings, as well as taps, sinks, worktops and appliances. Choose from our ranges available in store or our online only ranges, you can then take away from the store, arrange a free delivery through a member of our team or order your whole project from wickes.co.uk for next day delivery.*

If you want to add some extras, like a boiling water tap, aluminium splashback or want to incorporate anything from our showroom range, we can order these for you. See page 48-49 for more information.



Free Delivery
When you spend £75 or more*



Take Home Today
Buy in store and take
home today



Free Click & Collect*
Order online and collect
in store

^{*} Terms & conditions apply. Visit wickes.co.uk/deliverydetails for more information

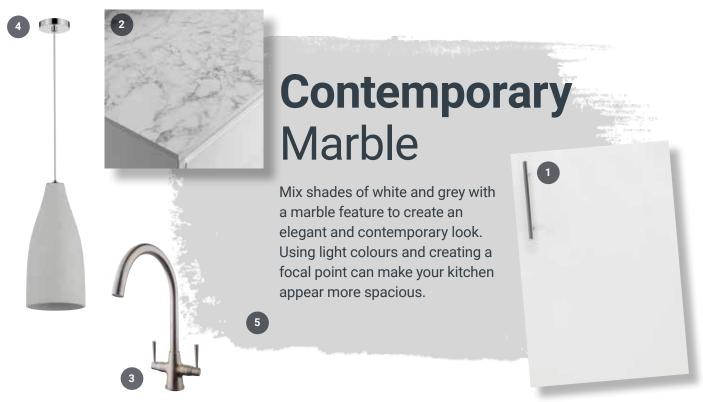


Contents

Get the look	4-5
Ready to Fit Kitchens	6-27
Madison White	6-7
Madison Grey	8-9
Madison Dark Grey	10-11
Orlando White	12-13
Orlando Cream	14-15
Orlando Grey	16-17
Orlando Dark Grey	18-19
Ohio Cream	20-21
Ohio Grey	22-23
Ohio Navy	24-25
Dakota White	26-27
Real Customer Kitchens	28-29
Worktops, Upstands & Accessories	30-33
Sinks & Taps	34-39
Ovens, Hobs & Hoods	40-45
Kitchen Accessories	46-47
Finishing Touches	48-5
Kitchen Planning Guide	52-6

Get the look

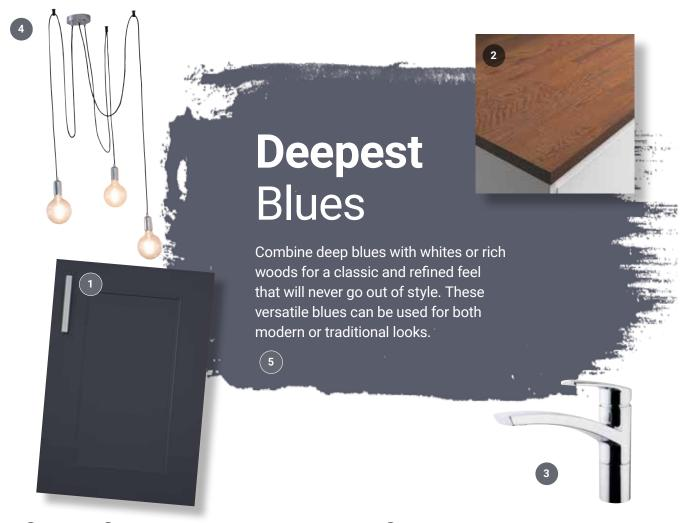
Create a stylish look for your kitchen, with everything available under one roof. Here are a selection of our favourite on-trend looks.



1 Orlando White 2 232710 Marmo Bianco Zenith Compact Laminate Worktop 3 170428 Toba Brushed Nickel Tap 210356 Concreto Pendant Light 5 121946 Wickes Kitchen Matt Emulsion Paint No.205 Nickel



Madison Grey
 232711 Polar Pine Square Edge Laminate Worktop
 232899 Abode Pico Matt Black Tap
 223682 Deco Matt Black Pendant Light
 121940 Wickes Kitchen Matt Emulsion Paint No.330 Soft Cashmere



- 1 Ohio Navy 2 232762 Smoked Rustic Oak Solid Wood Worktop 3 170096 Marano Chrome Tap
- 223686 Studio 3 Chrome Pendant Light 3 184496 Wickes Tough & Washable Matt Emulsion Paint No.970 Admiral

Bring your ideas to life

Our online Ready to Fit Kitchens visualiser allows you to see how different ranges, worktops, splashbacks and paint work together in a variety of layouts to help bring your vision to life.



Scan the QR code to be taken to our online visualiser or go to: www.wickes.co.uk/kitchen/ready-to-fit/visualiser

Madison White

A high-gloss, minimalist kitchen with integrated J-pull handles for a seamless look. Madison White is sleek and bright for a stunning contemporary look.



Sink 193818 - Contemporary 1 Bowl Ceramic Kitchen Sink - White, Tap 223123 - Kumai Monobloc Brushed Gold Tap, Hob 139075 - Zanussi 60cm Induction Hob Black, Oven 190568 - Zanussi Multifunction Single Fan Oven, Hood 112776 - Wickes 60cm Curved Glass Designer Cooker Hood



Pick up in store today or order online at wickes.co.uk for next day delivery*



▼ Combining light doors and natural wooden tones with a hint of black creates a modern minimalist look in any size kitchen.



*Terms & conditions apply. Visit wickes.co.uk/deliverydetails for more information.

Madison Grey

Minimalism with a modern twist. This sophisticated grey colourway in our high-gloss Madison range gives this sleek J-pull kitchen an urban feel.







Next day delivery* available at wickes.co.uk







▼ Keep your utility area clutter free with integrated appliances and the addition of a clothes rail to conveniently hang your freshly ironed clothes.



Madison Dark Grey

A contemporary high-gloss finish with sleek J-pull handles. Madison Dark Grey will complement any kitchen and pairs well with whites and woods.





Next day delivery available* at wickes.co.uk







lacktriangledown Combining light overhead cabinets with dark base units can help create the illusion of more space and open up the room.



*Terms & conditions apply. Visit wickes.co.uk/deliverydetails for more information.

Orlando White

For a bright, uncluttered kitchen, the smooth glossy lines of Orlando White fit the bill. Featuring a stylish, modern, bar handle for a contemporary feel.







Pick up in store today or order online at wickes.co.uk for next day delivery*





▲ The clean, crisp monochrome look will never go out of style. Adding a compact laminate worktop brings a modern edge.



 $\hbox{*Terms \& conditions apply. Visit wickes.co.uk/delivery details for more information.}\\$

Orlando Cream

Featuring clean lines and slimline bar handles, the glossy Orlando Cream offers a fresh, contemporary look with a hint of softness and warmth.







Next day delivery available* at wickes.co.uk







▼ Combining a neutral cabinet and wood effect worktop with a bold pop of colour can really bring your space to life.



Orlando Grey

The cool silvery tone of Orlando Grey gives you a high gloss contemporary kitchen with a subtle urban twist. Metallic bar handles complete the look.



Sink 199132- Leisure Albion 1 Bowl Reversible Inset Kitchen Sink, Tap 191329 - Nyos Monobloc Kitchen Mixer Tap Chrome, Hob 139075 - Zanussi 60cm Induction Hob Black, Hood 112775 - Flat Glass Designer Cooker Hood





Pick up in store today or order online at wickes.co.uk for next day delivery*











Orlando Dark Grey

This sleek high gloss kitchen with elegant bar handles will complement any home. The rich grey shade brings a contemporary look.





Next day delivery* available at wickes.co.uk







▼ Creating an effective working triangle (see page 53 for more information) can help make food preparation easier.



 $\hbox{*Terms \& conditions apply. Visit wickes.co.uk/delivery} details for more information.$

Ohio Cream

This Shaker-style kitchen looks as good in a classic home as it does in a modern one. Its warm colour and matt finish create a cosy space.







Pick up in store today or order online at wickes.co.uk for next day delivery*





▲ Combining a Shaker-style with a selection of candy pastels brings a modern twist on a classic country style.



Ohio Grey

The classic Shaker-style giving with a modern touch in this delicate shade of grey. Brushed strap handles complete the look seamlessly.





Next day delivery* available at wickes.co.uk







▼ Whether you're looking to create a modern or traditional kitchen, Ohio Grey can be adapted to create your ideal space, depending on how you choose to accessorise.



*Terms & conditions apply. Visit wickes.co.uk/deliverydetails for more information.

Ohio Navy

Bring some colour into your kitchen with Ohio Navy. This versatile Shaker-style suits both traditional and modern looks.





Next day delivery* available at wickes.co.uk







▼ No matter what space you have for your kitchen, this rich navy can make a bold statement in even the most compact spaces.



Dakota White

This versatile matt white kitchen can be tailored to suit your space and style. Matt chrome handles add a modern finishing touch to your home.





Pick up in store today or order online at wickes.co.uk for next day delivery*






▼ For an ideal family kitchen, keep utensils out of reach and add splashes of colour to create a fun but modern look.



*Terms & conditions apply. Visit wickes.co.uk/deliverydetails for more information.

Real customer kitchens










Post a photo or video to Instagram and tag @wickes for the chance to be featured on our social media pages and website!





@mi.chelle_athome

Orlando Cream



Worktops & upstands


We have a wide range of worktops available in store and even more online. Choose from a variety of materials such as the ultra-thin Zenith worktops and engineered wood worktops, or go classic with a chic laminate. Whatever your style, we have a worktop to suit your new kitchen.



Laminate



199695 Worktop H 600mm x W 28mm x D 3m **199696** Upstand H 70mm x W 12mm x D 3m



232717 Worktop H 600mm x W 38mm x D 3m 232741 Upstand H 600mm x W 38mm x D 3m 232729 Breakfast Bar H 38mm x W 900mm x D 3m



232715 Worktop H 600mm x 38mm x D 3m 232739 Upstand H 600mm x 38mm x D 3m 232727 Breakfast Bar H 38mm x W 900mm x D 3m



193110 Worktop H 600mm x W 28mm x D 2m 141387 Worktop H 600mm x W 38mm x D 3m 302876 Upstand H 70mm x W 12mm x D 3m



190993 Worktop H 600mm x W 28mm x D 3m **190994** Upstand H 600mm x W 38mm x D 3m



232713 Worktop H 610mm x W 22mm x D 3m 232737 Upstand H 600mm x W 38mm x D 3m 232725 Breakfast Bar H 22mm x W 900mm x D 3m




161162 Worktop H 600mm x W 38mm x D 3m **161175** Upstand H 600mm x W 38mm x D 3m




161181 Worktop H 600mm x W 38mm x D 3m **191319** Upstand H 600mm x W 38mm x D 3m




232712 Worktop H 610mm x 22mm x D 3m 232736 Upstand H 600mm x W 38mm x D 3m 232724 Breakfast Bar H 200mm x W 900mm x D 3m



252228 Worktop H 600mm x W 38mm x D 3m **252229** Worktop H 600mm x W 28mm x D 2m **252230** Upstand H 600mm x W 38mm x D 3m



232718 Worktop H 600mm x W 38mm x D 3m 232742 Upstand H 600mm x W 38mm x D 3m 232730 Breakfast Bar H 38mm x W 900mm x D 3m



232716 Worktop H 600mm x W 38mm x D 3m 232740 Upstand H 600mm x W 38mm x D 3m 232728 Breakfast Bar H 38mm x W 900mm x D 3m



213454 Worktop H 600mm x W 38mm x D 3m 213455 Upstand H 600mm x W 38mm x D 3m



167459 Worktop H 600mm x W 38mm x D 3m **167462** Upstand H 600mm x W 38mm x D 3m



232711 Worktop H 610mm x 22mm x D 3m **232735** Upstand H 600mm x W 38mm x D 3m **232723** Breakfast Bar H 22mm x 900mm x D 3m



232719 Worktop H 600mm x W 38mm x D 3m **232743** Upstand H 600mm x W 38mm x D 3m **232731** Breakfast Bar H 38mm x 900mm x D 3m



232714 Worktop H 600mm x W 38mm x D 3m 232738 Upstand H 600mm x W 38mm x D 3m 232725 Breakfast Bar H W 38mm x 900mm x D 3m

Zenith Compact Laminate



232710 Worktop H 610mm x W 12.5mm x D 3m **232734** Upstand H 100mm x W 12.5mm x D 3m **232722** Breakfast Bar H 12.5mm x W 900mm x D 3m



232708 Worktop H 610mm x W 12.5mm x D 3m 232732 Upstand H 100mm x W 12.5mm x D 3m 232720 Breakfast Bar H 12.5mm x W 900mm x D 3m



232709 Worktop H 610mm x W 12.5mm X D 3m 232733 Upstand H 100mm x W 12.5mm x D 3m 232721 Breakfast Bar H 12.5mm x W 900mm x D 3m

Worktops, upstands & splashbacks

Engineered Wood



232766 Worktop H 610mm x W 22mm x D 3m **232772** Upstand H 70mm x W 18mm x D 3m



232765 Worktop H 610mm x W 22mm x D 3m **232771** Upstand H 70mm x W 18mm x D 3m



232767 Worktop H 610mm x W 22mm x D 3m **232773** Upstand H 70mm x W 18mm x D 3m

Solid Wood



119517 Worktop H 600mm x W 26mm x D 3m **119565** Upstand H 70mm x W 18mm x D 3m



193142 Worktop H 600mm x W 28mm x D 3m **141393** Upstand H 70mm x W 18mm x D 3m



232762 Worktop H 610mm x W 27mm x D 3m **232768** Upstand H 70mm x W 18mm x D 3m



232764 Worktop H 610mm x W 27mm x D 3m **232770** Upstand H 70mm x W 18mm x D 3m




232763 Worktop H 610mm x W 27mm x D 3m **232769** Upstand H 70mm x W 18mm x D 3m

Splashbacks



Victoria Charcoal Alloy Splashback 232744 H 3050mm x W 600mm x D 4mm



Geometry Alloy Splashback 232745 H 3050mm x W 600mm x D 4mm



Maltese Ochre Alloy Splashback 232746 H 3050mm x W 600mm x D 4mm

Worktop accessories

To create a professional, protective finish use trims and waterproof colour-match sealants.

Worktop Oil for Wood Worktops



WOCA Worktop Oil - Natural 117691 750ml

WOCA Worktop Oil - White

233648 750ml



WOCA Worktop Oil - Black

233649 750ml

Trims



Corner Trim

310505 Matt Silver Effect 28 x 630mm 141390 Black 28 x 630mm Matt Silver Effect 38 x 630mm 161171

161169 Black 38 x 630mm



Straight Corner Trim

310510 Matt Silver Effect 28 x 630mm 141392 Black 28 x 630mm Matt Silver Effect 38 x 630mm 310037

160780 Black 38 x 630mm



End Cover Trim

310500 Matt Silver Effect 28 x 630mm 141391 Black 28 x 630mm Matt Silver Effect 38 x 630mm 161172 Black 38 x 630mm



Colour-match sealant

We recommend ColorFill, an effective worktop sealant that also repairs chips and scratches. Available in eight colours.







Polar White

193103



Andorra

206997

Diamond Black 193097



193096

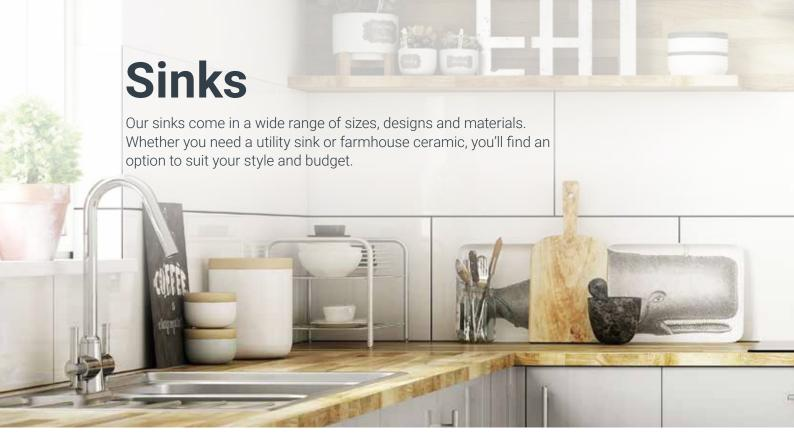
Light Brown 193101

Tawny Blush 193098

Stone Rose 193100

Sarum Grey 193099

[^] Showroom worktops and upstands are ordered from the supplier so may take a little time to arrive..



Stainless Steel

Offers long lasting, corrosion resistance with a modern look. All our sinks include waste kits.

abode



Abode Melbourne 1 Bowl Sink

- · Minimum base unit: 500mm
- Inset only
- · Easy to clean
- · 10 year guarantee

199139 Reversible L 495 x W 445 x H 185mm



Leisure Albion 1 Bowl Sink

- Minimum base unit: 500mm
- Fitted with high density sound deadening pads
- Durable and resistant to high temperatures
- · 25 vear quarantee

199132 Reversible L 950 x W 508 x H 155mm





Leisure Albion 1.5 Bowl Sink

- Minimum base unit: 600mm
- Fitted with high density sound deadening pads
- Durable and resistant to high temperatures
- 25 year guarantee

199133 Reversible L 950 x W 508 x H 155mm



Leisure Linear 1 Bowl Sink & Tap Pack

- · Minimum base unit: 500mm
- Satin finish reduces impact of scratches
- Durable and resistant to high temperatures
- · Tap minimum working pressure 0.5 bar
- · 25 year guarantee

199327 Reversible L 950 x W 508 x H 160mm



Leisure Linear 1.5 Bowl Sink & Tap Pack

- · Minimum base unit: 600mm
- Satin finish reduces impact of scratches
- Durable and resistant to high temperatures
- Tap minimum working pressure 0.5 bar
- · 25 year guarantee

199137 Reversible L 950 x W 508 x H 160mm



Leisure Linear Compact 1 Bowl Sink

- · Minimum base unit: 450mm
- Fitted with high density sound deadening pads
- Durable and resistant to high temperatures
- 25 year guarantee

199131 Reversible L 800 x W 508 x H 150mm





Leisure Euroline 1 Bowl Sink

- · Minimum base unit: 450mm
- Fitted with high density sound deadening pads Durable and resistant to high temperatures
- 25 year guarantee

199134 Reversible L 860 x W 435 x H 140mm





Leisure Lexin 1 Bowl Sink

- Minimum base unit: 500mm
- Fitted with high density sound deadening pads
 Durable and resistant to high temperatures
- · 25 year guarantee

199135 Right hand drainer L 950 x W 508 x H 160mm

199136 Left hand drainer

L 950 x W 508 x H 160mm

Composite

Stone-effect sink that's extremely durable and scratch-resistant.





Franke Titan 1 Bowl Sink

- Minimum base unit: 600mm
- Stone effect sink that is highly durable and scratch resistant
- Heat and impact-resistant
- 50 year guarantee
- Heat resistant up to 280°
- Added UV protection so the colour will not fade

199154 White Reversible L 970 x W 500 x H 200mm

177845 Graphite Reversible L 970 x W 500 x H 200mm

FRANKE



Franke Titan 1.5 Bowl Sink

- Minimum base unit: 600mm
- Stone effect sink that is highly durable and scratch resistant
- · Heat and impact-resistant
- 50 year guarantee
- Heat resistant up to 280°
- Added UV protection so the colour will not fade

199467 GraphiteReversible L 970 x W 500 x H 200mm

177846 White Reversible L 970 x W 500 x H 200mm

Ceramic

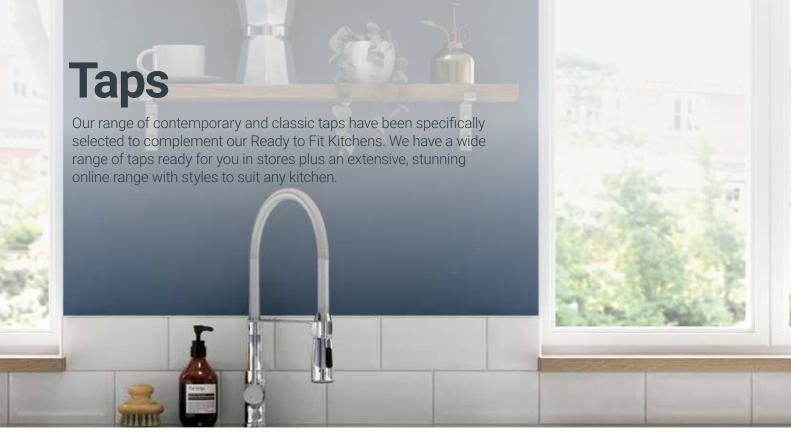
Traditional design with linear drainer pattern.



Farmhouse 1.5 Bowl Sink

- · Minimum base unit: 600mm
- Stain and scratch-resistant
- Easy to clean
- 50 year guarantee

199130 Reversible L 970 x W 520 x H 168mm



Monobloc Mixers



Toba

- Maximum worktop thickness: 44mm
- Supplied with flexible tap connectors
- Minimum operating pressure: 0.2 bar
- 5 year manufacturer guarantee

170428 Brushed Nickel 180982 Chrome

367 x 222 x 244mm



Angara

- Maximum worktop thickness: 43mm
- Minimum operating pressure: 0.2 bar
- 5 year manufacturer guarantee

410710 Chrome 316 x 183 x 185mm



Siena

- Maximum worktop thickness: 52mm
- High and low pressure compatibleMinimum operating
- pressure: 0.2 bar

 5 year manufacturer guarantee

207012 Chrome 330 x 213 x 196mm



Nyos

- Maximum worktop thickness: 60mm
- Minimum operating pressure: 0.2 bar
 5 year manufacturer
- guarantee

 191329 Chrome

 363 x 144 x 223mm



Cosa

- Maximum worktop thickness: 60mm
- Minimum operating pressure: 0.2 bar
- 5 year manufacturer guarantee

180981 Chrome 250 x 229 x 222mm



Modena

- Maximum worktop thickness: 36mm
- Minimum operating pressure: 0.2 bar
- 2 year manufacturer guarantee

207013 Chrome 237 x 201 x 187mm



Trade

- Maximum worktop thickness: 36mm
- Minimum operating pressure: 0.2 bar
- 2 year manufacturer guarantee

410156 Chrome 237 x 201 x 187mm



Vittoria

- Maximum worktop thickness: 53mm
- Supplied with flexible tap connectors
- Minimum operating pressure: 0.2 bar
- 5 year manufacturer guarantee

170430 Brushed Nickel **170429** Chrome 342 x 206 x 252mm



Abode Pico

- Minimum operating pressure: 0.5 bar
 5 year manufacturer
- 5 year manufacturer guarantee

232897 Chrome 365 x 194 x 240mm



Abode Pico

- Minimum operating pressure: 0.5 bar
- 5 year manufacturer guarantee

232898 Brushed Nickel 365 x 194 x 240mm



Abode Pico

- · Minimum operating pressure: 0.5 bar
- 5 year manufacturer guarantee

232899 Matt Black 365 x 194 x 240mm



Abode Pico

- Minimum operating pressure: 0.5 bar
- 5 year manufacturer guarantee

232900 Brushed Brass 365 x 194 x 240mm



Abode Coniq R

- Minimum operating pressure: 0.5 bar
- 5 year manufacturer guarantee

232903 Brushed Nickel 369 x 217 x 241mm



Abode Coniq R

- Minimum operating pressure: 0.5 bar 5 year manufacturer
- guarantee

232904 Matt Black 369 x 217 x 241mm



Abode Gosford

- Minimum operating pressure: 0.2 bar 5 year manufacturer
- guarantee

232915 Brushed Nickel 390 x 230 x 245mm

abode



abode



abode



abode







Abode Gosford

- Minimum operating pressure: 0.2 bar
- 5 year manufacturer guarantee

232916 Antique Brass 390 x 230 x 245mm





Abode Althia

- Minimum operating pressure: 0.3 bar
- 5 year manufacturer guarantee

232901 Chrome 281 x 212 x 251mm





Abode Althia

- Minimum operating pressure: 0.3 bar
- 5 year manufacturer

232902 Brushed Nickel 281 x 212 x 251mm





Abode Melford

- Minimum operating pressure: 0.3 bar
- 5 year manufacturer

232913 Brushed Nickel 245 x 225 x 175mm









Abode Melford

- Minimum operating pressure: 0.3 bar
- 5 year manufacturer guarantee

232914 Antique Brass 245 x 225 x 175mm

Pillar Taps



Modena

- Maximum worktop thickness: 36mm
- Minimum operating pressure: 0.1 bar
- 2 vear manufacturer guarantee

410714 Chrome 170 x 76.5 x 95mm



Trade

- Maximum worktop thickness: 37mm
- Minimum operating pressure: 0.1 bar
- 2 year manufacturer guarantee

410150 Chrome 153 x 76.5 x 95mm

Deck Taps



Modena

- Maximum worktop thickness: 36mm
- Minimum operating pressure: 0.1 bar
- 2 year manufacturer guarantee

410715 Chrome 217 x 201 x 167mm



Trade

- Maximum worktop
- thickness: 36mm Minimum operating pressure: 0.1 bar
- 2 vear manufacturer guarantee

410154 Chrome 217 x 201 x 167mm

Dimensions refer to: Height x Spout Reach x Spout Height

Taps

Single Lever



Curve

- Maximum worktop
- thickness: 65mm
 Minimum operating pressure: 0.3 bar
- 5 year manufacturer guarantee

207005 Chrome 319 x 202 x 242mm



Messina

- Maximum worktop thickness: 43mm Minimum operating pressure: 0.2 bar
- 2 year manufacturer guarantee

410705 Chrome 161 x 227 x 135mm



Marano

- Maximum worktop
- thickness: 122mm
 Supplied with flexible tap connectors
- Minimum operating pressure: 0.3 bar
- 5 year manufacturer guarantee

170096 Chrome 204 x 208 x 151mm



Fiora

- Maximum worktop thickness: 74mm Supplied with flexible tap connectors
- Minimum operating pressure: 0.3 bar
- 5 year manufacturer guarantee

170098 Brushed Nickel 170097 Chrome 372 x 222 x 247mm



Abode Althia

- Minimum operating pressure: 0.75 bar 5 year manufacturer
- guarantee

232907 Chrome 321 x 196 x 247mm



Abode Althia

- Minimum operating
- pressure: 0.75 bar 5 year manufacturer guarantee

232908 Brushed Nickel 321 x 196 x 247mm



Abode Althia

- Minimum operating pressure: 0.75 bar
- 5 year manufacturer guarantee

232909 Matt Black 321 x 196 x 247mm



Abode Althia

- Minimum operating pressure: 0.75 bar
- 5 year manufacturer guarantee

232910 Brushed Brass 321 x 196 x 247mm



Abode Coniq R

- Minimum operating pressure: 0.8 bar
- 5 year manufacturer guarantee

232905 Brushed Nickel 369 x 217 x 241mm



Abode Coniq R

- Minimum operating pressure: 0.8 bar
- 5 year manufacturer guarantee

232906 Matt Black 369 x 217 x 241mm

Pull Out



Spiralle

- Maximum worktop
- thickness: 36mm
 Minimum operating pressure: 0.5 bar
- Warning this tap must be supplied from a storage cistern
- 5 year manufacturer guarantee

207004 Chrome 378 x 217 x 246mm



Simeto

- Maximum worktop thickness: 74mm Minimum operating
- pressure: 1.5 bar
- Warning this tap must be supplied from a storage
- 5 year manufacturer guarantee

170100 Chrome 439 x 224 x 92mm



Kisdon

- Maximum worktop
- thickness: 35mm Supplied with flexible tap connectors
- Minimum operating pressure: 0.5 bar
- Warning this tap must be supplied from a storage
- 5 year manufacturer guarantee

170099 Chrome 355 x 174 x 227mm



Abode Czar

- Minimum operating pressure: 0.9 bar
- 5 year manufacturer

232911 Chrome 357 x 200 x 178mm

Filter Tap

abode





Abode Puria

- Filter Size H 260 x W 62mm
- Minimum operating pressure: 1 bar
- 5 year manufacturer

232920 Chrome 409 x 216 x 284mm

Pronteau 3 in 1 Steaming Hot Water Tap

abode











Abode Prothia

- Boiler size H 280 x D 220 x W 220mm
- Minimum operating pressure: 1.5 bar
- 5 year manufacturer quarantee

232917 Chrome 232918 Brushed Nickel 352 x 201 x 273mm

Abode Prothia

- Boiler size H 280 x D 220 x W 220mm
- Minimum operating pressure: 1.5 bar
- 5 year manufacturer quarantee

232919 Matt Black 352 x 201 x 273mm

Bridge Tap



Seattle

- Maximum worktop thickness: 38mm
- Minimum operating pressure: 0.1 bar
- 5 year manufacturer guarantee

207009 Chrome 304 x 205 x 215mm

Dimensions refer to: Height x Spout Reach x Spout Height

39

Ovens

Your oven is at the heart of your kitchen. At Wickes we have a range of Italiandesigned Zanussi ovens to suit both modern and classic kitchen styles. These beautiful appliances offer performance and reliability as well as being great value for money.

Conventional ovens

Conventional ovens have roof and base heating for even cooking and variable elements that allow you to simultaneously cook dishes at different temperatures.

Fan ovens

Fan ovens offer faster heating and even cooking, with a rotating rear fan that circulates heat quickly and evenly around the oven at lower temperatures ensuring an economical and effective method of cooking.



Zanussi Conventional Single Oven with Grill **ZOB10501XA**

Product code	190569
Capacity (litres)	68
Size (mm)	H 589 x W 594 x D 568
Weight (kg)	25
Internal oven size (mm)	H 328 x W 408 x D 416
Min. aperture (mm)	H 600 x W 560 x D 550
No. of shelves	1
Additional features	4 functions
	Bottom heat, conventional baking, conventional cooking, grilling



Zanussi Multifunction
Single Fan Oven
ZOB20701XA

190568
68
H 589 x W 594 x D 568
27
H 328 x W 408 x D 401
H 600 x W 560 x D 550
1
6 functions
Bottom heat, conventional baking, conventional cooking, grilling, fan cooking, fast grilling



Zanussi Multifunction Single Fan Oven with Timer Z0B25702XA

190567
72
H 589 x W 594 x D 568
27
H 330 x W 437 x D 401
H 600 x W 560 x D 550
2
7 functions
Bottom heat, conventional baking, conventional cooking, grilling, fan cooking, fast grilling, timer



on cabinets



ZANUSSI

Product shown: 190569 - Zanussi Conventional Single Oven with Grill

Hobs

Whatever your requirements, we have the right hob for you.

Electric

Speed of heat is the key with these hobs. The clever design has eliminated dirt traps, so cleaning couldn't be easier.

Gas

We know how important peace of mind is to you, so all our gas hobs have flame safety. When the flame goes out, the gas cuts off.

Ceramic

Ceramic hobs don't just heat up fast. They have a smooth, reinforced glass surface over the heat source that makes them easier to clean.

Induction

Induction hobs use clever technology to heat the base of the pan and not the hob. Please note, you will need pots and pans that are suitable for induction hobs.



Zanussi 58cm Electric Hob Stainless Steel ZEE6942FXS

	13
	18

Zanussi 58cm Gas Hob Stainless Steel ZGH62414XS



Zanussi 58cm Electric Ceramic Hob Black Z6114IOK



Zanussi 60cm Electric Induction Hob Black ZITN646K

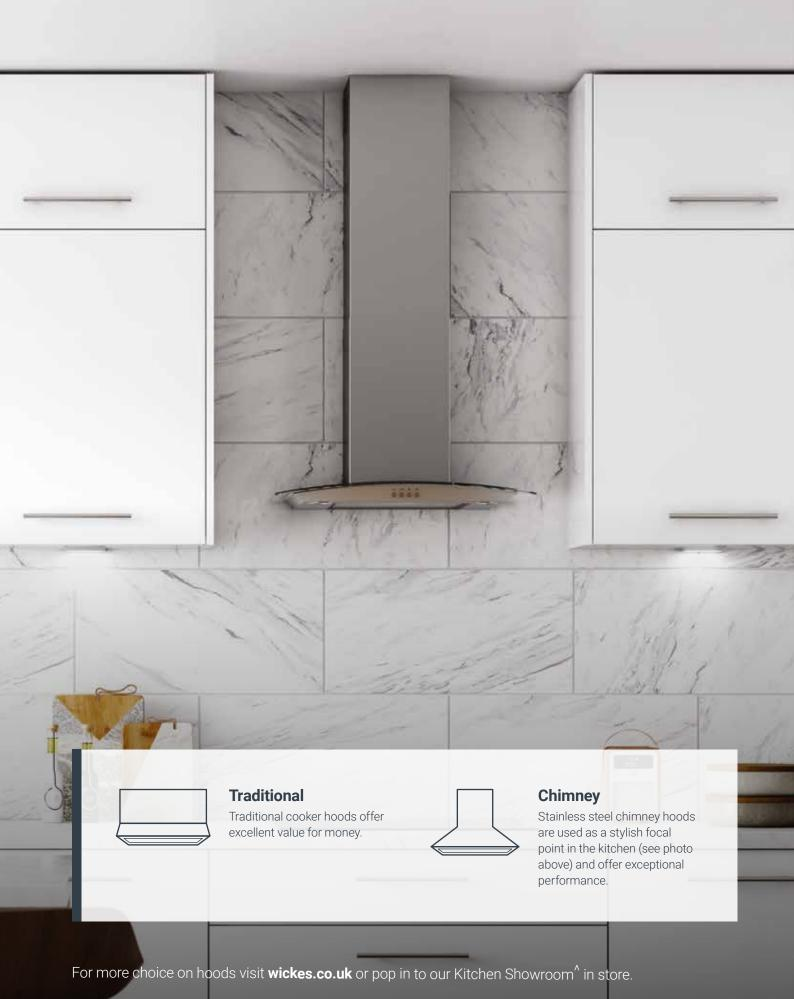
Product code	401403
Zones	4 variable solid hotplates, inc. 2 rapid heat zones
Size (mm)	H 30 x W 580 x D 500
Weight (kg)	11
Min. aperture (mm)	H 30 x W 550 x D 470
Controls	Bottom controls
Finish	Stainless steel
Additional features	Neon 'Hob On' indicator light for safety

401433	401376
4 burner gas hob with different size burners	4 rapid heat zones
H 30 x W 580 x D 500	H 30 x W 590 x D 520
7.7	9.90
H 30 x W 550 x D 470	H 50 x W 560 x D 490
Side controls	Side controls
Stainless steel	Black ceramic
LPG conversion kit	Residual heat indicator for safety

139075
4 rapid heat zones
H 50 x W 590 x D 520
9
H 50 x W 560 x D 490
Electronic touch
Black
Booster, child-lock, key-lock function, residual temp. Indication



Hoods















Zanussi Telescopic Cooker Hood ZFPT16S

Zanussi 60cm Cooker Hood **ZHT631X**

Wickes 60cm **Curved Glass Designer Cooker** Hood

Wickes **Flat Glass Designer Cooker Hood**

Electrolux 60cm **Chimney Cooker** Hood EFC60240EX

	ZFP1103		пооц		
Product code	252242	401248	112776	112775	112774
Max. Extractor rate	360m³/h	220m³/hr	368m³/hr	368m³/hr	375m³/hr
Suitable for	Extraction only	Extraction and re-circulation	For internal re-circulation (requires charcoal filter kit)	For internal re-circulation (requires charcoal filter kit)	Extraction and re-circulation (requires charcoal filter kit)
			Can be vented externally	Can be vented externally	
Speed settings	3 speed fan	3 speed fan	Mechanical push buttons 3 speed fan	3 speed fan	3 speed fan
Noise level (ducted/ recirculated)	68dB	67dB(A)	62/42dB(A)	59.5/42dB(A)	59.5/42dB(A)
Electrical connections	2 x 5W LED lights	1 x 4W LED lights	2 x 4W LED lights	2 x 4W LED lights	2 x 28W Halogen bulb
Size (mm)	H 179 x W 598 x L 284	H 150 x W 598 x D 482	H 603-1130 x W 600 x D 450	H 639-1116 x W 598 x D 450	H 739-861 x W 598 x D 450
Min. aperture (mm)	H 179 x W 598 x D 284	H 150 x W 598 x D 480			H 739-861 x W 598 x D 450
Weight (kg)	7	5.905	19.80	18.75	7.88
Finish	Polycarbonate	White/Stainless steel	Glass/Stainless steel	Glass/Stainless steel	Stainless steel
Energy rating	С	D	D	D	D
Additional information	Pull out feature	Paper grease filter, Slider controls	Cooker hood adjustable flute, 1 x aluminium filter, chimney bracket, fixings, Push button controls	Push button controls	Cooker hood adjustable flute, 2 x aluminium filters, chimney bracket, fixings and fitting instructions, Slider controls

Cooker Hood Filters



Cooker Hood Internal Charcoal Filter

310020

- · Can be cut to size according to your requirements.
- Fire resistant impregnation
- The activated charcoal filter absorbs odours from the air



Cooker Hood Grease Filter 310021

• Filter grease vapours and prevent

- unhygienic grease deposits on furniture and walls
- Biodegradable. With fat saturation indicator (colour of indicator changes from grey-brown to red)

Kitchen bins & accessories

From recycling to slimline bins, we have the essentials to complete your kitchen.



Curver Metallic Effect Deco Duo Recycling Bin 10L + 18L

- Contemporary and compact
- · Hygiene friendly foot pedal
- · Great for separating recycling and waste

212428



Curver Metallic Effect Deco Pedal Bin 50L

- Features a flat back to fit neatly against the wall Hygiene friendly foot pedal
- Easy to clean and finger print resistant

212366



Curver Metallic Effect Slim Bin 40L

- Stylish & compact will fit neatly
- alongside kitchen units Hygiene friendly foot pedal
- Easy to clean & finger print

212365



Metallic Effect Touch Top Deco Bin 40L

- Features a flat back to fit neatly
- against the wall Simple to use touch top lid with retaining ring for bin liner
- · East to clean and finger print resistant

199142



Curver Metallic Effect Deco Pedal Bin 20L

- · Compact bin for use in the kitchen and around the house
- · Easy to operate, hands free foot
- Easy to clean and finger print resistant

221627



Curver Swing Mistral Bin 50L

- Incorporates bag lock feature to secure the bin liner
- · Easy, wipe clean

212429



Curver Adjustable Cutlery Tray

- · Flexible solution for drawer organisation
- Space to store anything from teaspoons to larger kitchen utensils
- Adjusts from a minimum width of 295mm to a maximum of

212430

Don't forget the accessories...



Soft Close Door Buffer

- Upgrade vour kitchen cupboard doors
- Easy to install
- Pack of 5

122944



Soft Close Drawer Upgrade

- Allows your drawers to cushion close
- Easy to install Pack of 5
- 122945



Adjustable Plinth Feet

- Black
- · Pack of 4

Looking for even more inspiration?

Why not visit your local Wickes Kitchen Showroom for more choice?

Our Kitchen Showroom collection offers a free design service, 2 year workmanship guarantees on our installation and flexible payment options.



Finishing touches

Our Ready to Fit Kitchens are designed to be affordable and convenient. You can take away your kitchen on the same day, or order online for next day delivery.

If you want to mix and match products from our Showroom ranges, we can order items including worktops, sinks, taps, appliances, lighting and accessories for you.

Our Showroom range will take a little longer to arrive, but trust us, it will be worth the wait to add the finishing touches to your kitchen.


To find out more, please speak to one of our in-store Design Consultants.

Splashbacks

AluSplash®

These advanced aluminium-based splashback and wall panels are water and steam-resistant. Not only are they easy to clean and maintain but they come in an array of colour choices and are all eco-friendly.





Clever solutions

Wireless charging to pop up sockets, we have a range of accessories to help you make the most of your space.



Innovative appliances

With the new ComboHob technology from AEG you are no longer limited to where you place your hob in your kitchen. The hob already has an integrated hood which makes it easier to plan your dream kitchen island for cooking.

Pendant lights

From minimalist designs to elegant fixtures, our range of pendant lights will brighten up your new kitchen.









Luxurious worktop surfaces

We have a worktop to suit every style and budget, from durable, long-lasting laminates to the timeless beauty of granite. Ungrade to a solid surface for a sophisticated look

Instant boiling water taps

Enjoy hot, cold and boiling water instantly with a 3-in-1 tap. Get just the amount you need, without waiting for the water to heat up. Plus, no kettle cluttering up your worktop.

Finishing touches

Once you've selected your kitchen and any other extras, you can also complete your whole project with our wide range of paint, tiles and flooring.







Paint

Add a splash of colour to your kitchen with our wide range of paint. Our Kitchen paint is specially formulated to be moisture and grease resistant, making your wall easy to wipe clean.

Explore our wide range of paint, tiles and flooring at wickes.co.uk or visit one of our stores.



Tiles

Whether you want to tile the whole kitchen or just make a splashback or feature wall, you'll find a huge variety of tiles at Wickes.



Flooring

Choose from our stunning range of laminate, solid and engineered wood or luxury vinyl flooring

4 Simple steps to your new kitchen

Use this guide to measure, plan and understand what you need to create your dream kitchen. We have also included graph paper, unit guides and a checklist at the back of this brochure, to help you plan you ideal space.



Step 1Measure your space



Step 2Plan what goes where



Step 3Buy in store or online



Step 4Install your new kitchen



Step 1

Measure and draw your space



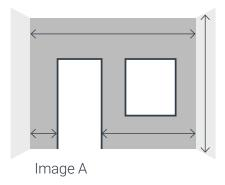
All your planning - and therefore the success of your new kitchen - is based on your measurements. Ensure to take your measurements in millimetres (mm) as our ranges are shown in this.

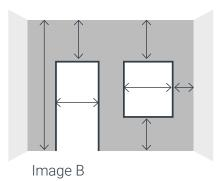
- 1. Measure from the floor to the ceiling (see image A)
- 2. Then measure the distance from wall to wall (see image A)
- 3. Measure from the corner to the door(s) frames (see image A)
- 4. Now measure each window and door from the frame, plus their distance from the floor, the ceiling, and the corner of the room (see image B)
- 5. Make a note of everything that sticks out into the room, such as switches and pipes. There's a checklist on the graph paper
- **6.** Finally, note what can and can't be moved, and what you'd like to stay



Hints & Tips

Take your measurements in millimetres (mm) as our ranges use this measurement too.





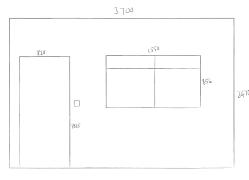


Hints & Tips

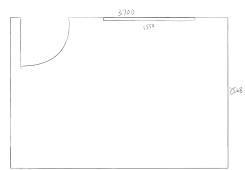
Because walls aren't always completely square, especially in older houses, it's a good idea to take multiple measurements for each surface.

You should draw a front on and bird's-eye view of each wall.

Example front-on view



Example birds-eye view



Step 2

Plan what goes where



Now the dream can start becoming reality. There's lots to think about, including what you'd like to keep and what you want to replace. Always start planning from the corner outwards. A closed corner base unit needs to be stepped out 125mm and a closed corner wall unit stepped out 25mm.

The working zones

Plan your kitchen around the idea of a working triangle of three zones, having what you use the most in easy reach of each other. Each zone should ideally be equal in distance from each other.

Food storage zone

Includes the fridge, freezer and dry storage

Consider the amount of storage you'll need, including the size of the fridge and freezer. A worktop near the fridge is really handy for unpacking the shopping, and for cooking.

Cooking zone

Includes the oven, hob, microwave and where you cook

It's handy to have the cooking zone close to the sink so you're not carrying hot things far. Allow worktop space for food preparation and utensils.

Washing zone

The sink and dishwasher

Plan everything that needs plumbing next to each other and/or along the same wall. Keep the fridge close to the sink for washing fruit and veg. Also, keeping the worktop above the dishwasher free of appliances leaves space for stacking and unloading dishes.

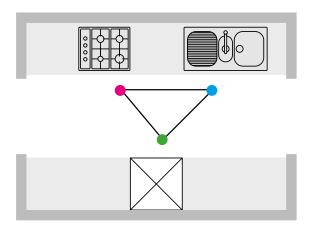


Hints & Tips

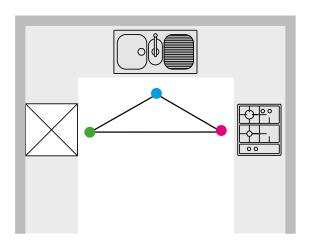
Improve accessibility with pull-out cabinets and corner options, including floor and ceiling larder cupboards.

Think about your working triangle

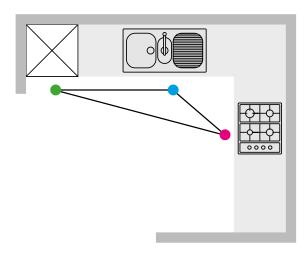
Galley kitchen



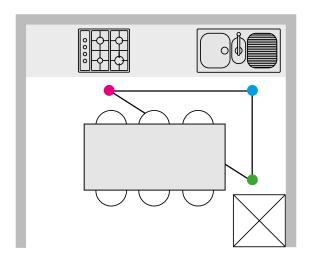
U-shaped kitchen



L-shaped kitchen



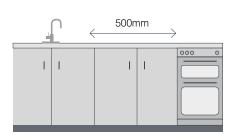
Open plan kitchen



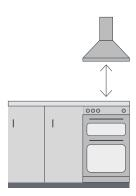


Important things to think about...

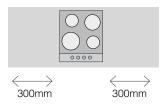
The oven and hob



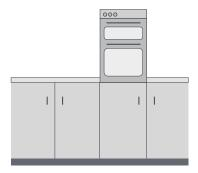
The best place for preparing food? The work surface between the hob and the sink.




When installing your hood above your hob, follow the manufacturer's recommended height guide. Ask us if you have questions.



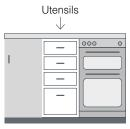
Leave space for taking hot pans off the hob and putting them down quickly on the side. Always use a trivet to protect your work surface.



Putting your hob and oven in separate places gives more space for storage. An elevated oven means you don't have to bend down to use it. However, it will use up worktop pace in a small kitchen. Opt for a Built Under oven if worktop space is a priority.

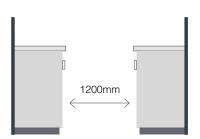


An oven next to the wall limits your workspace and puts your walls at risk from heat and stains.



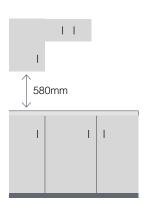
Keep your pots, pans and utensils near the oven so that they're within easy reach.

Storage



Make sure the distance between opposite rows of cabinets is wide enough that both doors can open fully at the same time.

Where this gap cannot be achieved, consider using wall units instead of base units as they're shallower. Allow for 800mm minimum walkthrough clearance.

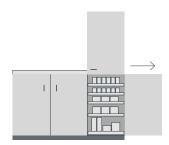


Plan the height of the wall cabinets so that they don't block the view over the worktop.



Hints & Tips

Don't forget panels, plinths and trims to finish off your kitchen.



Finding things in your kitchen is easy when groceries and utensils are in fully extendable drawers and a pull-out pantry.



Fit a decor panel between a cabinet and the wall so drawers and doors can open fully.

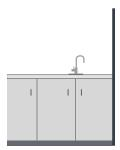


Overhangs of 300mm or less do not need extra support.

The sink



Put the dishwasher close to the sink and draining board to minimise spills when unloading and loading.



A sink against a wall or at the end of a row of cabinets limits the amount of space you have to cook, prep, and hold dirty pots.



Most people like to have the sink under the window. Check that yours does not open inwards, as it could get blocked by the tap.

Once you're happy with your plan, you're ready to order your items.

Your shopping list

Use this handy list to make sure you've remembered everything. We can deliver to you or you can pick up from a store yourself.

			Dakota		Ohio		Orlando				Madison			
Туре		Size (mm)	White	Cream	Grey	Navy	White	Grey	Cream	Dark Grey	White	Grey	Dark Grey	
		300mm	122898	122778	249911	249937	122826	122961	122850	250027	122730	122987	249963	
Base Units		400mm		122779	249912	249938	122827	122962	122851	250028	122731	122988	249964	
		500mm	122899	122780	249913	249939	122828	122963	122852	250029	122732	122989	249965	
		600mm		122781	249914	249940	122829	122964	122853	250030	122733	122990	249966	
		1000mm	122897	122777	249910	249936	122825	122960	122849	250026	122729	122986	249962	
		925mm		122784	249917	249943	122832	122968	122856	250033	122736	122994	249969	
Base Corner l	Jnits	1000mm	122904	122783	249916	249942	122831	122967	122855	250032	122735	122993	249968	
Oven Units		600mm	122902	122782	249915	249941	122830	122966	122854	250031	122734	122992	249967	
Pull Out Unit		150mm		233388	249930	249956	233766	233385	233767	250051	233386	233387	249982	
		300mm	122915	122797	249932	249937	122845	122980	122869	250046	122749	123976	250002	
		400mm		122798	249933	249938	122846	122981	122870	250047	122750	123977	250003	
Wall Unit		500mm	122916	122799	249934	249939	122847	122982	122871	250048	122751	123978	250004	
		600mm		122800	249935	249940	122848	122983	122872	250049	122752	123979	250005	
		1000mm	122914	122796	249931	249936	122844	122979	122868	250045	122748	123975	249983	
N W-II I	600mm		122905	122785	249918	249944	122833	122969	122857	250034	122737	122995	249970	
Narrow Wall U	Inits	900mm		122794	249928	249954	122842	122965	122866	250043	122746	122996	249980	
Wall Corner U	nits	600mm	122906	122786	249919	249945	122834	122970	122858	250035	122738	122762	249971	
		300mm	122907	122787	249920	249946	122835	122971	122859	250036	122739	122997	249972	
Drawer Unit		500mm	122908	122788	249921	249947	122836	122972	122860	250037	122740	122998	249973	
Drawer Unit		600mm		233384	249922	249948	233764	233381	233765	250050	233382	233383	249974	
		900mm		122795	249929	249955	122843	122978	122867	250044	122747	122999	249981	
	Infill	600x131mm	122910	122790	249925	249951	122838	122975	122862	250039	122742	123982	249977	
scia	Door A	600x1319mm	122913	122793	249927	249953	122841	122977	122865	250042	122745	123984	249979	
Appliance Fascia	Door B	600x731mm	122909	122789	249923	249949	122837	122973	122861	250038	122741	123980	249975	
plian	Door C	600x584mm	122912	122792	249924	249950	122840	122974	122864	250041	122744	123981	249976	
Ap	Door D	600x437mm	122911	122791	249926	249952	122839	122976	122863	250040	122743	123983	249978	
		Base Panel		122930	250008	250016	184903	184898	184895	250054	184903	184898	250054	
End Panels		Wall Panel		122932	250011	250018	184901	184900	184897	250052	184901	184900	250052	
		Tall Panel		122931	250009	250017	184902	184899	184896	250053	184902	184899	250053	
		Plinth	122928	122928	250007	250015	122923	122918	122933	250022	122923	122918	250022	
		Cornice 2.6m	122946	122949	250006	250014	122947	122984	122951	250021	122947	122984	250021	
Other		Wine Rack		122929	250013	250020	122924	122919	122934	250024	122924	122919	250024	
		Handle	122958	122955	250025	250025	122956	122956	122956	122956				
		Edging Tape		122950	250012	250019	122948	122985	122952	250023	122948	122985	250023	

	Univ	ersal	
Soft Close Buffer pack 5 - 122944	Soft Close Drawer Buffer pack - 122945	Drawer 2 of 2 - 122943	Larder Unit - 122917

All our units come with...

- Adjustable legs for uneven floors
- · Cam and dowel fitting for easy assembly
- Service void at the back of base units for plumbing and pipework
- · Handles for base and wall units

	Range	name:				Cold	our:				
		H:8	Base Units 375mm x D:570r is exclude the 19mm	mm		Oven			Drawer Units H:875mm x D:570mm		
	W:300mm	mm W:400mm W:500mm W:600mm		W:1000mm	W:600mm	W:300mm	W:500mm	W:600mm	W:150mm		
ity											

	Corner Base Units H:735mm x D:570mm		Wall Units H:735mm x D:307mm					Wall Bridging Units H:363mm x D:307mm		Corner Wall Units H:735mm x D:307mm	
	W:1000mm Corner Base Unit	W:925mm L-Shape Corner Unit	W:300mm	W:400mm	W:500mm	W:600mm	W:1000mm	W:600mm	W:900mm	600mm x 325mm	
Quantity											

		Large Pan Draw Unit			
	600mm Larder	Single Oven	Double Oven	Fridge	
	3 boxes: 600mm Door A Door B	4 boxes:600m-mDoor BDoor C Infill	4 boxes: 600mm Door C Door D Infill	3 boxes:600m-mDoor ADoor B	2 boxes: 900mm Drawers
Quantity					

	Wine rack	Appliance doors			Matching wall panels			
	W:150mm	H:1319mm	H:731mm	H:584mm	H:437mm	Wall End L:795mm x D:337mm	Base End L:890mm x D:600mm	Tall End L:2400mm x D:600mm
		Door A	Door B	Door C	Door D	Decor X	Decor Y	Z Decor Z
Quantity								

Step 3 Buy in store or online (Im)





Have it delivered

Place your order at wickes.co.uk or over the phone on 0330 123 4123 and we can deliver your order at a convenient time for you.



Pick up in store

Head to Wickes with your shopping list. If you need assistance, we'll be happy to help you find everything.



Click & Collect


Order online and collect in store.

Step 4 Install your new kitchen

How To Guides

We have plenty of guides at wickes.co.uk to help you with your project, including:

- How to build base cabinets
- How to fit a drawer
- How to fit sinks, taps and worktops



Scan the QR code to straight to our kitchen how to guides.

Rather we install it for you?

We'd be happy to give you a quote to have your kitchen installed by one of our professionals if you require, ask in store or call 0330 123 4123 for more details.











Have it delivered
Place your order at wickes.co.uk or over the
phone on 0330 123 4123 and we can deliver
your order at a convenient time for you.



Pick up in store
Head to Wickes with your shopping
list. If you need assistance, we'll be
happy to help you find everything.



Click & Collect







For more ideas, inspiration and to stay up to date on our latest bathroom offers, follow us on Pinterest, Instagram and Facebook and sign up to our emails at wickes.co.uk

Visit wickes.co.uk or call 0330 123 4123

Wickes Building Supplies Limited, Vision House, 19 Colonial Way, Watford, WD24 4JL.

Wickes take every care to ensure that the product design, descriptions, specifications and techniques of constructing our products are accurate at the date of printing. We constantly strive to improve our products and this may result from time to time in changes to our ranges. Please check that design, descriptions, specifications and techniques of construction described in this brochure are still valid at the time of purchase. Colours in this Brochure are as accurate as the print process will allow. © Wickes Building Supplies Limited 2021. All rights reserved. No part of this publication may be produced or transmitted in any form or by any means electronic, mechanical, photocopying, recordings or otherwise or stored in any retrieval system of any nature without the written permission of the copyright holder and the publisher.