



From ovens to dishwashers, washing machines to wine coolers, we've got a wide range of appliances to suit you and your budget.



Expert design service

Because we know our free-standing and integrated appliances so well, we can design with style and function in mind.



Product demonstrations

Your dedicated Design Consultant can demonstrate the features and benefits of our appliances in person or during a virtual appointment.



An installation service you can trust

Our Wickes Approved Installers will fit each appliance just as the manufacturer recommends.



Quality guaranteed

All our appliances come with standard manufacturers' warranties.*



Flexible payment options

We can find appliances and payment plans to help your budget go further.



ed Top brands

We offer a choice of market-leading brands and state-of-the-art technology.

*Please ask your Design Consultant for more details by product.

Contents

Ovens	4-1
Built In Single Ovens	8-1
Compact & Microwave Ovens	13-1
Built In Double Ovens	1
Warming Drawers	1
Coffee Machines	1
Hobs	20-2
Gas Hobs	22-2
Gas on glass Hobs	23-2
Ceramic Hobs	2
Induction Hobs	25-2
Hoods	30-3
Designer Hoods	3
Chimney Hoods	32-3
Island Hoods	3
Canopy/Integrated/Ceiling Hoods	36-3
Extras	3
Dishwashers	40-4
45cm Dishwashers	4
60cm Dishwashers	41-4
Laundry	44-4
Washing Machines	4
Tumble Dryers	4
Washer Dryers	4
Cooling	48-5
Fridges	5
Freezers	5
Fridge Freezers	52-5
Wine Coolers	5
Rangemaster	58-6
45cm Dishwashers	4
60cm Dishwashers	49-5
Rangemaster	58-6
Range Cookers	59-6
Hoods	64-6
Leisure	66-6
Range Cookers	66-6
Hoods	6
Energy Ratings	70-7

Ovens



We offer innovative technology for every cook and stylish designs for every decor.





Steam cooking

Cooks more evenly and enhances flavours and textures by preserving more of your food's nutrients. Delivers heat more effectively so you can cook at lower temperatures.

Multifunction cooking

Combines all the benefits of grill, fan, conventional or microwave cooking into one single oven – perfect if space is at a premium.





Fan cooking

Distributes heat more evenly so you can cook faster using lower temperatures, saving you money and time.

Innovation for good with the Matt Black Collection

Cleaning



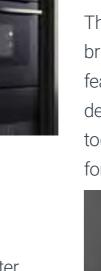


Great features include:

CombiQuick®

All the taste, half the time

The CombiQuick® oven is the faster way to exceptional flavours and exciting dishes, combining hot air fan cooking with the speed of a microwave to give you the mouth-watering finish and textures of a conventional oven in one compact space



The **Matt Black Collection**

Ranges across ovens, hoods and compact appliances.

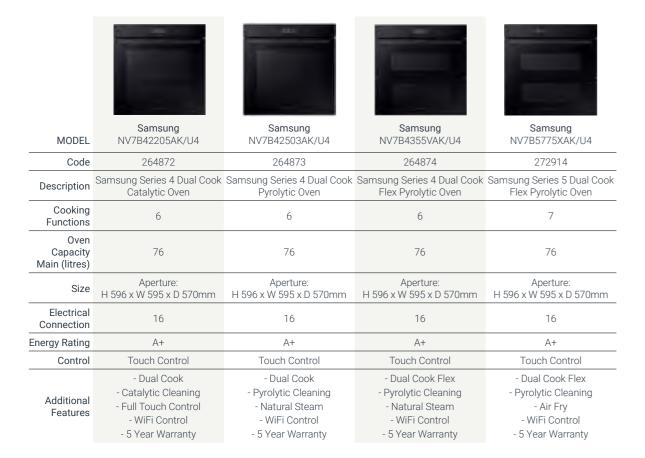
The Matt Black Collection from AEG brings a new tactile finish to the range, featuring the latest technology to deliver the best performance. It brings together years of material engineering for an exclusive and premium execution.



Food Sensor

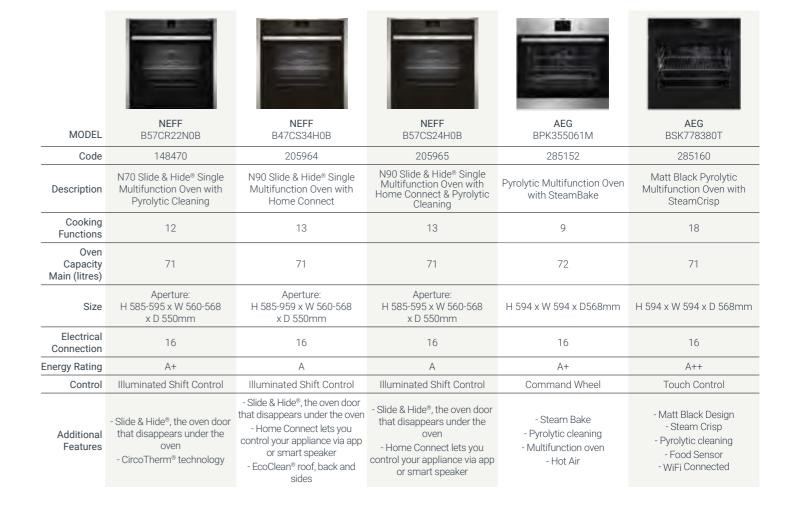
The food sensor allows to precisely monitor the cooking process and achieve the perfect results according to the personal taste. The oven will tell you and end the cooking process when the food has reached the right temperature

Built In Single Ovens




MODEL	NEFF B1ACE4HN0B	NEFF B3ACE4HG0B	NEFF B3ACE4HN0B	NEFF B6ACH7HH0B	NEFF B47CR32N0B
Code	285442	285443	178421	272904	148469
Description	N50 Built-in Single Oven	N50 Slide & Hide® Single Oven	N50 Slide & Hide® Single Multifunction Oven	N50 Slide & Hide®Single Oven	N70 Slide & Hide® Single Multifunction Oven
Cooking Functions	6	7	7	8	12
Oven Capacity Main (litres)	71	71	71	71	71
Size	H 595 x W 594 x D 548mm	H 595 x W 594 X D 548mm	Aperture: H 585-595 x W 560-568 x D 550mm	Aperture: H 585-595 x W 560-568 x D 550mm	Aperture: H 585-595 x W 560-568 x D 550mm
Electrical Connection	13	13	13	13	16
Energy Rating	А	А	А	А	A+
Control	Retractable control dials	Retractable control dials	Touch Control Timer	Retractable control dials	Illuminated Shift Control
Additional Features	- CircoTherm® technology - EcoClean® back panel - Multifunction oven	- Slide & Hide® with fixed handle - the oven door tucks away under the bottom - CircoTherm® technology - Multifunction oven	- EcoClean® back panel - CircoTherm® technology - Slide & Hide®, the oven door the disappears under the oven	- CircoTherm® Smart - Pyrolytic and easy clean options - Home Connect	- Slide & Hide®, the oven door that disappears under the oven - CircoTherm® technology

Built In Single Ovens



MODEL	AEG BPK948330M	AEG BSK978330M	AEG BPK748380B	AEG BPK748380M
Code	239027	239030	239031	239036
Description	Connected Multifunction Single Oven with Pyrolytic cleaning	Connected SteamCrisp Pyrolytic single oven with Quarter steam	Multifunction Single Oven with Pyrolytic cleaning	Multifunction single oven with Pyrolytic cleaning
Cooking Functions	17	19	16	16
Oven Capacity Main (litres)	71	71	71	71
Size	H 590 x W 560 x D 550mm	H 590 x W 560 x D 550mm	H 590 x W 560 x D 550mm	H 590 x W 560 x D 550mm
Electrical Connection	16	16	16	16
Energy Rating	A++	A++	A++	A++
Control	Command Wheel	Command Wheel	Touch Control	Touch Control
Additional Features	- Connected Via My AEG app - Pyrolytic cleaning - Food probe - Multifunction oven - SurroundCook function for fast and efficient cooking	- 25% steam ensures moist cooking and efficient reheating - Connected Via My AEG app - Pyrolytic cleaning - Food probe	- Pyrolytic cleaning - Food probe - Multifunction oven - SurroundCook function	- Pyrolytic cleaning - Food probe - Multifunction oven - SurroundCook function

Built In Single Ovens

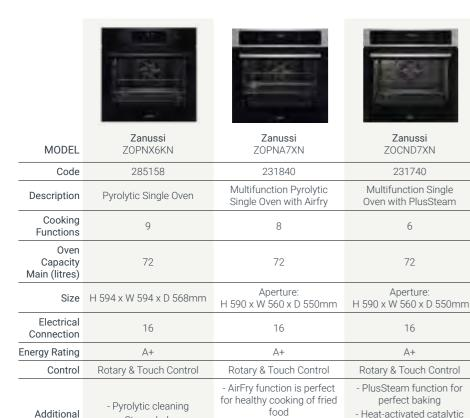


perfect baking

cleaning

FanCook circulates hot air

heat for efficient cooking



- Food probe

SurroundCook function for

fast and efficient cooking

Pyrolytic cleaning

- FanCook circulates hot air

heat for efficient cooking



- Steambake function for

perfect baking





duration cook function

Zanussi ZOPNA7KN	Electrolux EOF6H46X2	
231735	285153	
Pyrolytic Air Fry Single Oven	Electric Single Oven	
8	8	
72	72	
H 594 x W 594 x D 568mm	Aperture: H 594 x W 594 x D 568mm	
16	16	
A+	A+	
Retractable Oven Controls	Retractable control dials	
- Pyrolytic cleaning - Fan controlled defrosting - Retractable oven controls with LFD display	- Turbo grilling - Smooth enamel interior - easier to clean - Ultrafan Cooking	





beneath the oven when not in use. So nothing gets in the way of your creativity.

Circo Therm® hot air technology focuses heat directly on the food being cooked, so surfaces of bakes and roasts are sealed quickly. This prevents flavour transfer, meaning you can cook on three levels at once.

cleaning afterwards. The duo for easy cleaning.

With our detachable rails, you can place them right where you need them to be - top, middle or bottom - our Cliprails can be used on all levels. And the rails extend far out, so you can check your dishes without getting too much heat.

Please ask in-store for further details.



Model shown - B3ACE4HG0B / 285443

- Hot Air

Features

Compact appliances

Compact ovens & microwaves

Powerful performance in a small design.

This range offers the same great cooking performance and range of features as the full size equivalent.







Coffee machines

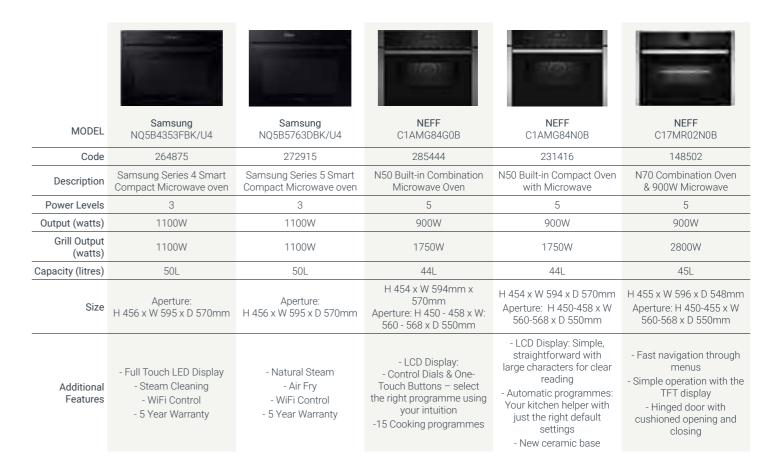
Enjoy the luxury of authentic Italian espressos and creamy cappuccinos in your own home with these stunning additions to your kitchen.

Warming drawers

The AEG Vacuum Sealer Drawer lets you apply the professional sous vide cooking method at home, perfectly sealing in flavour, moisture and nutrients. Our warming drawers will keep your dishes at the perfect temperature, ready to bring to the table.



Compact & Microwave Ovens













13

MODEL	NEFF C17MS32H0B	NEFF HLAWD23G0B	AEG KMK768080B	AEG KMK968000M	AEG KMK768080M
Code	205963	285446	231741	239033	239034
Description	N90 HomeConnect Combination Oven & 900W Microwave	N50 Built-in Microwave Oven	CombiQuick Connected Combi Microwave	Connected Combination Oven with Microwave	Connected Combination Oven with Microwave
Power Levels	5	5	3	30°C - 230°C	30°C - 230°C
Output (watts)	900W	800W	1000W	1000W	1000W
Grill Output (watts)	-	-	1900W	1900W	1900W
Capacity (litres)	45L	20L	43L	43L	43 L
Size	H 455 x W 596 x D 548mm Aperture: H 450-455 x W 560-568 x D 550mm	H-382 x W 594mm x D 317mm Aperture: H 362 - 365 x W 560 - 568 x D 300mm	Aperture: H 450 x W 560 x D 550mm	H 455 x W 595 x D 567mm	H 455 x W 595 x D 567mm
Additional Features	- Catalytic coating on the inside of the oven makes cleaning easier - Home Connect lets you control your appliance via app or smart speaker	- LED interior light -7 Cooking Programmes	- Combi Quick combines Microwave cooking with traditional fan cooking to halve the cooking time - Connected feature lets you control the oven from your smartphone	- Command wheel control - Connected Via My AEG app	- 23 Cooking functions -Combi Quick combines Microwave cooking with traditional fan cooking to halve the cooking time - 100 Auto programmes



Watch our professional cook rustle up some fluffy jacket potatoes in half the time with this appliance.

0330 123 4123 wickes.co.uk/kitchen half the time with this appliance

Compact & Microwave Ovens

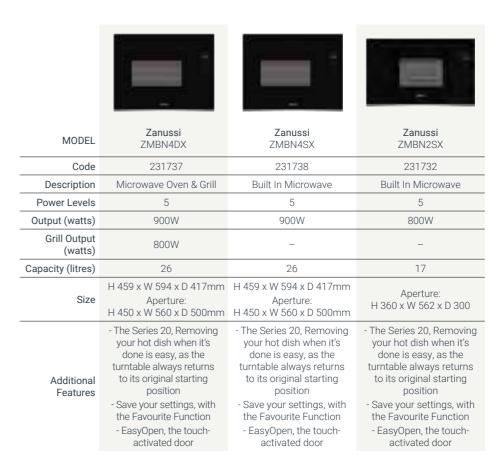
access



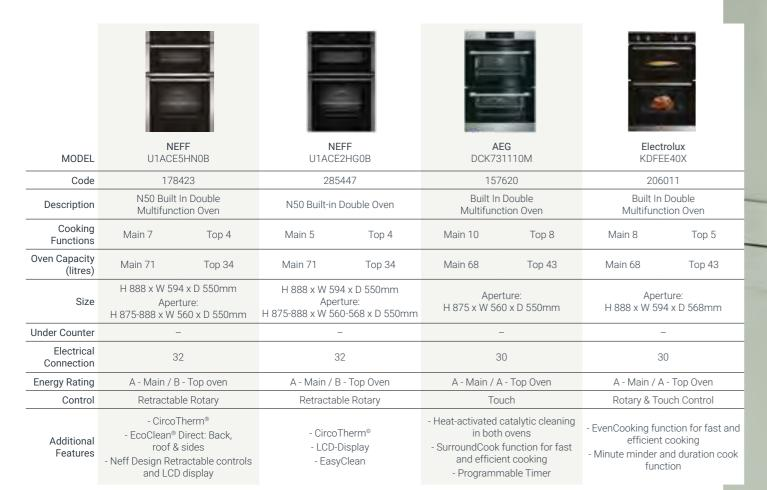
MODEL	Electrolux KMFD264TEX	AEG KMK365060M	Zanussi KMK565060B	AEG KMK768080T	Electrolux KMFE172TEX
Code	206003	285166	285167	285159	206002
Description	Built in 26L 900W Microwave & Grill	43L Convection Oven with Microwave	43L Convection Oven with Microwave	Matt Black 43L Combination Compact Oven with Microwave	Built in 17L 800W Microwave
Power Levels	5	-	-	-	5
Output (watts)	900W	1000W	1000W	1000W	800W
Grill Output (watts)	800W	1000W	1000W	1000W	-
Capacity (litres)	26	43	43	43	17
Size	H 459 x W 594 x D 404mm Aperture: H 450 x W 594 - 562 x D 500mm	H 455 x W 595 x D 567mm	H 455 x W 595 x D 567mm	H 455 x 595 x D 567mm	H 371 x W 594 x D 316mm Aperture: H 360 x W 562 x D 300mm
Additional Features	- Save your settings as a Favourite Function for quick and easy selection - Convenient turntable always returns to where it started - TouchOpen for easy	- LED digital display - Child lock for added safety - Isofront® Plus quadruple glazed door - Fan controlled defrosting	- LED digital display - Child lock for added safety - Isofront® Plus quadruple glazed door - Fan controlled defrosting	- LED digital display - Child lock for added safety - Isofront® Plus quadruple glazed door - Fan controlled defrosting	- Frequently used microwave settings can be saved and accessed quickly - Convenient turntable always returns to where it started

Compact & Microwave Ovens





Built In Double Ovens



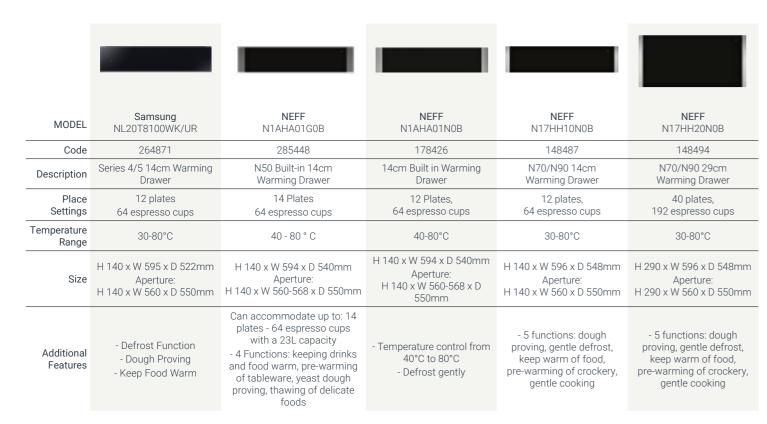


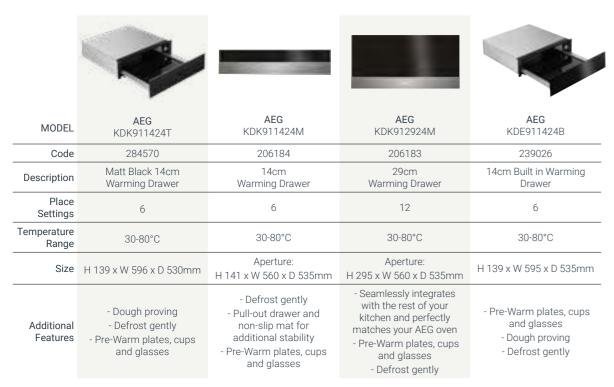


MODEL	NEFF J1ACE2HN0B		AEG DUK731110M	
Code	178	424	157	621
Description	N50 Built Under Double Multifunction Oven		Built Under Double Multifunction Oven	
Cooking Functions	Main 6	Top 4	Main 10	Top 7
Oven Capacity (litres)	Main 47	Top 34	Main 46	Top 40
Size	H 717 x W 594 x D 550mm Aperture: H 720 x W 560 x D 550mm		Aperture: H 720 x W 600 x D 550mm	
Under Counter	٧		✓	
Electrical Connection	25		30	
Energy Rating	A - Main / B	- Top oven	A - Main / A - Top Oven	
Control	Retractab	ole Rotary	Tou	uch
Additional Features	- Circo - Neff Design Ret and LCD	ractable controls	- Heat-activated catalytic cleaning	



Warming Drawers






Coffee Machines

ground coffee

				(i)
MODEL	NEFF C17KS61H0	AEG KKA894500T	AEG KKK994500M	AEG KKK994500B
Code	205959	284345	178436	270536
Description	N90 Automatic Coffee Machine with Home Connect	Matt Black Integrated Coffee Machine	Integrated Coffee Machine	Integrated Coffee Machine
Functions	8	16	16	9
Capacity	2.4L	2.5L	2.5L	2.5L
Size	H 455 x W 596 x D 377mm Aperture: H 449 x W 558 x D 356mm	Aperture: H 455 x W 595 x D 450mm	Aperture: H 455 x W 595 x D 450mm	Aperture: H 455 x W 595 x D 450mm
Guarantee	2 Years	2 Years	2 Years	2 Years
Additional Features	- 8 personalised beverages - One-touch function for Cappuccino, Espresso Macchiato, Latte Macchiato, white coffee, personalised milk mix beverage- Home Connect lets you control your appliance via app or smart speaker - Touch controls - Suitable for coffee beans and	- Up to six cups of coffee at a touch The MultiCup setting is ideal for serving several guests at once -Touch Control	- Serve up to six cups of coffee at once - Two separate heaters for coffee and water - Auto-start function - Touch controls - Suitable for coffee beans and ground coffee - 500ml thermal milk jug included	- Serve up to six cups of coffee at once - Two separate heaters for coffee and water - Auto-start function - Touch controls - Suitable for coffee beans and ground coffee - 500ml thermal milk jug included

Hobs

From gas to induction, our hobs offer their own benefits and features with various burners and cooking zone options.



Induction

Induction technology is the fastest, safest and most energy efficient way to cook on a hob, heating the pan directly with no pre-heat required.





Dual fuel

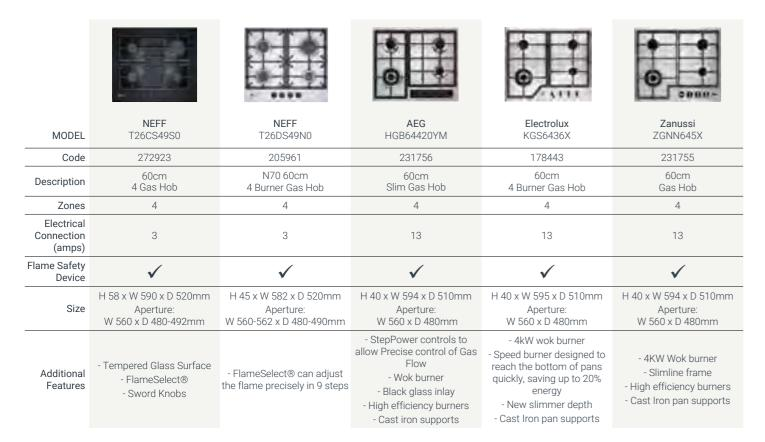
Get the best of both worlds with our dual fuel hob. Choose whether to use gas or electric to get your cooking just the way you want it.

Gas

A traditional choice that provides controlled cooking with instant heat and flexibility. All gas hobs feature flame safety devices for your peace of mind.



60cm Gas Hobs



75cm Gas Hobs





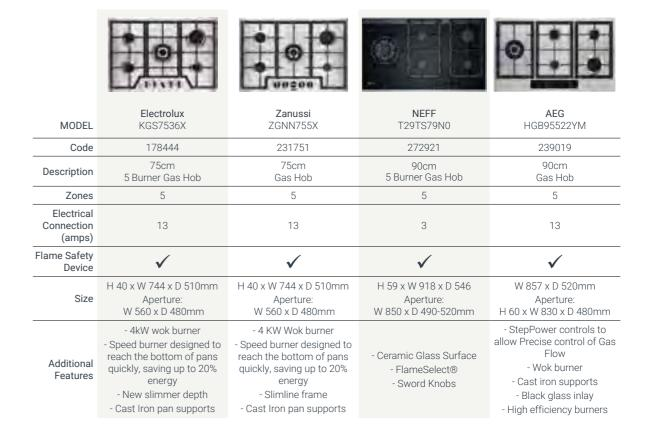




	+ 10000			
MODEL	Samsung NA75J3030AS/EU	NEFF T27CS59S0	NEFF T27DS59N0	AEG HGB75420YM
Code	272908	272922	205962	231752
Description	Samsung 75cm Gas Hob - Stainless Steel	75cm 5 Burner Gas Hob	N70 75cm 5 Burner Gas Hob	75cm Slim Gas Hob
Zones	5	5	5	5
Electrical Connection (amps)	3	3	3	13
Flame Safety Device	✓	\checkmark	\checkmark	\checkmark
Size	H 98 x W 750 x D 510mm Aperture: W 560-562 x D 480-490mm	H 58 x W 752 x D 520mm Aperture: W 560 x D 480-492mm	H 53 x W 750 x D 520mm Aperture: W 560 x D 480-490mm	H 40 x W 745 x D 510mm Aperture: W 560 x D 480mm

75cm Gas Hobs

90cm Gas Hobs



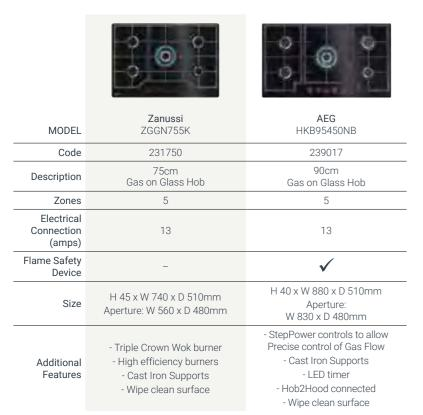
60cm Gas on glass Hobs

75cm Gas on glass Hobs

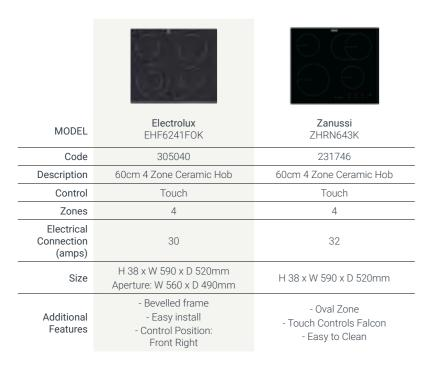
MODEL	Samsung	AEG	Zanussi	AEG
IVIOUEL	NA64H3000AK/U1	HKB64450NB	ZGGN645K	HKB75450NB
Code	272907	239018	231753	239016
Description	Samsung 60cm Gas Hob - Black Glass	60cm Gas on Glass Hob	60cm Gas on Glass Hob	75cm Gas on Glass Hob
Zones	4	4	4	5
Electrical Connection (amps)	3	13	13	13
Flame Safety Device	✓	\checkmark	-	✓
Size	H 98 x W 600 x D 520mm Aperture: W 560-562 x D 480-490mm	H 40 x W 590 x D 520mm Aperture: W 560 x D 480mm	H 45 x W 590 x D 510mm Aperture: W 560 x D 480mm	H 40 x W 740 x 510mm Aperture: W 560 x D 480mm
Additional Features	- Powerful Heat - Seamless rails to slide pots easily - Safety Shut Off - Easy Clean Grates	- StepPower controls allows Precise control of Gas Flow - Cast Iron Supports - LED timer - Hob2Hood connected - Wipe clean surface	- Triple Crown Wok burner - High efficiency burners - Cast Iron Supports - Wipe clean surface	- StepPower controls to allow - Precise control of Gas Flow - Cast Iron Supports - LED timer - Hob2Hood connected - Wipe clean surface

Gas on glass Hobs

90cm Gas on glass Hobs



60cm Ceramic Hobs



60cm Induction Hobs

MODEL	NEFF T46FD53X2	Samsung NZ64B4016FK/U1	Samsung NZ64B6056GK/U1
Code	210026	267198	272909
Description	N70 60cm 4 Zone Induction Hob	Samsung 60cm Slim Fit Induction Hob	Samsung 60cm Slim Fit Induction Hob
Control	Touch	Touch	Touch
Zones	4	4	4
Electrical Connection (amps)	30	16	16
Size	H 51 x W 592 x D 522mm Aperture: H 51 x W 560 x D 490-500mm	H 48 x W 590 x D 520mm	H 48 x W 590 x D 520mm
Additional Features	Combi zone: 2 individual induction cooking zones can be combined to 1 large zone with even heat distribution Power Boost is an optimised power level function for more flexible and even faster heating	- Slim Fit (worktops >10mm) - Sliding Control - 4 Burner - Child Safty Lock - WiFi Control - 5 Year Warranty	- Slim Fit (worktops >10mm) - Sliding Control - 4 Burner - Flex Zone Plus - Child Safty Lock - WiFi Control - 5 Year Warranty

			A. J.	
MODEL	NEFF T56FT60X0	AEG IKB64401FB	AEG IPE64551FB	AEG IAE64421FB
Code	157597	223853	206537	239015
Description	N70 60cm 4 Zone Induction Hob with TwistPad® Control	60cm 4 Zone Induction Hob	60cm 4 Zone Pure Induction Hob	60cm Senseboil Induction Hob
Control	TwistPad®	Touch	Illuminated controls	Direct Touch
Zones	4	4	4	4
Electrical Connection (amps)	32	32	32	32
Size	H 51 x W 592 x D 522mm Aperture: H 51 x W 560 x D 490-500mm	H 44 x W 590 x D 520mm Aperture: W 560 x D 490mm	H 44 x W 560 x D 490mm Aperture: W 560 x D 490mm	H 44 x W 590 x D 520mm Aperture: W 560 x D 490mm
Additional Features	- TwistPad® is a removable, magnetic control knob that gives you precise, convenient control over all cooking zones - 2 flex zones	- Hob2Hood - DirectAccess heat controls - Child lock - Illuminated controls - Power boost function	-Unique Black Design Direct Access lets you adjust heat settings faster - MaxiSense® self-sizing cooking zones detect the size and shape of each pan - Power booster - Bridge Function - Hob2Hood	- SenseBoil detects rising bubbles and automatically reduces zone to a low simmer - Touch slide controls - Bridging zone - Pause - Hob2Hood connected

60cm Induction Hobs

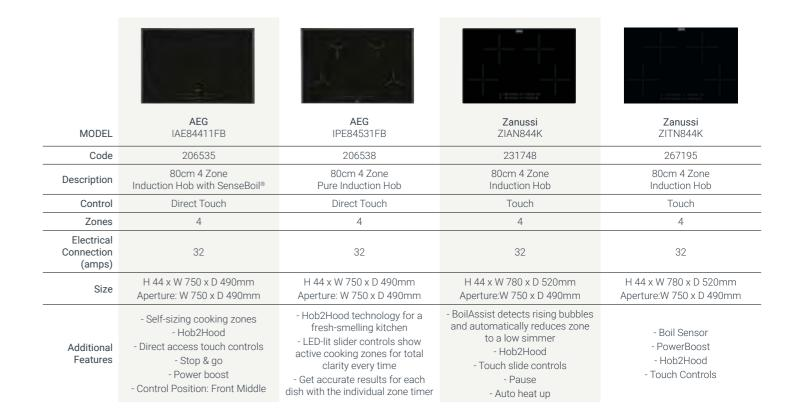
MODEL	AEG ILB64334CB	Electrolux KIV644	Electrolux LIT604	Zanussi ZIAN644K
Code	239021	231793	148375	231747
Description	60cm Plug and Play Induction Hob	60cm Induction Hob	300 60cm 4 Zone Induction Hob	59cm 4 Zone Boil Assist Induction Hob
Control	Direct Touch	Direct Touch	Direct Touch	Touch
Zones	4	4	4	4
Electrical Connection (amps)	13	32	32	32
Size	H 44 x W 590 x D 520mm Aperture: W 560 x D 490mm	H 44 x W 590 x D 520mm Aperture:W 560 x D 490mm	H 44 x W 590 x D 520mm Aperture: W 560 x D 490mm	H 44 x W 590 x D 520mm Aperture: W 560 x D 490mm
Additional Features	- Touch controls - Zone timers - Pause - Hob2Hood connected	- Dual bridging zones - Touch slide controls - Stop & go - Auto heat up	- Hob2Hood - Power boost function - Highly responsive sliding controls - Count up timer	- Boil assist detects rising bubbles and automatically reduces zone to a low simmer - Hob2Hood - Touch slide controls - Pause

80cm Induction Hobs

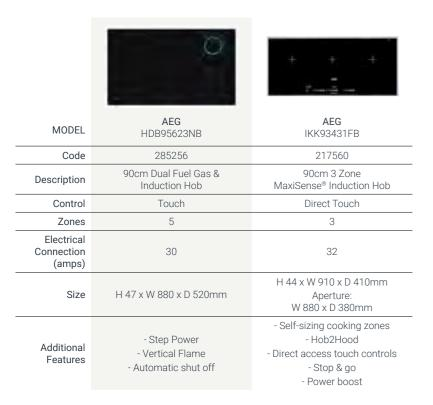
MODEL	Zanussi ZITN643K	Samsung NZ85C6058FK/U1
Code	231745	285172
Description	59cm 4 Zone Induction Hob	Samsung 80cm Slim Fit Induction Hob
Control	Touch	Touch
Zones	4	5
Electrical Connection (amps)	32	32
Size	H 44 x W 590 x D 520mm Aperture: W 560 x D 490mm	H 48 x W 800 x D 520mm
Additional Features	- Hob2Hood - Touch controls - Auto heat up	- Slim Fit (worktops >10mm) - Touch / Magnetic Knob - 5 Burner - Flex Zone Plus - Child Safty Lock - WiFi Control - 5 Year Warranty

80cm Induction Hobs

MODEL	NEFF T48FD23X2	AEG IKE85751FB	AEG IAE84421FB	AEG IKK86681FB
Code	205967	270539	284572	284573
Description	N70 80cm 5 Zone Induction Hob	80cm Induction Hob	80cm Induction Hob	80cm Induction Hob
Control	Touch	Touch	Touch	Touch
Zones	5	5	4	6
Electrical Connection (amps)	32	32	32	32
Size	H 51 x W 802 x D 522mm Aperture: H 51 x W 750 x D 490-500mm	H 44 x W 780 x D 520mm Aperture: W 750 x D 490mm	H 44 x W 780 x D 520mm	H 44 x W 780 x D 520mm
Additional Features	- TouchControl - Combi induction: 2 individual induction cooking zones can be combined to 1 large zone with even heat distribution	- Left and Right Bridge - Hob2Hood - PowerBoost - Individual Zone Timers - Pause	- Power Boost - Direct Touch Control - Boil Sensor	-TotalFlex - Active Touch - Hob2Hood - Power Boost



90cm Induction Hobs



Induction Hobs with Extractor





Hoods

Combi

Save space in the kitchen by installing a hob with the extractor built in.





Island

Make your island the real focus of the kitchen by complementing it with an island hood, combining the practicality of a hood with the elegant design statement of a centrepiece light.

Designer

Streamlined and elegant, a designer hood will bring a bold and unique feel to your kitchen.





Chimney

From traditional to ultra-modern styles, these designs will create a stunning statement piece in your home.

60cm Designer Hoods



90cm Designer Hoods

MODEL	NEFF D95IHM1S0B	AEG DVE5971HR	AEG DVK6981HB	AEG DVE5971HG
Code	157607	285161	231781	231791
Description	N50 90cm Designer Cooker Hood Black	Matt Black 90cm Designer Glass Screen Hood	90cm Designer Hood	90cm Designer Hood
Max. Extraction Rate	700m³/h	700m³/h	720/750m³/h intensive	425/700m³/h intensive
Speed Settings	3 + intensive	3 + 2 Intensive	3 + 2 intensive	3 + 1 intensive
Noise Level (ducted/recirculated)	58/67 dB(A)	54/73 dB(A)	54/68 dB(A)	54/73 dB(A)
Electrical Connection (amps)	10	13	13	13
Size	H 928-1198 x W 890 x D 499mm	H 380 x W 898 x D 418mm	H (1260-915) 380 x W 896 x D 456mm	H (1265-915) 380 x W 898 x D 418mm
Energy Rating	В	А	A+	А
Additional Features	- Touch control - Intensive speed setting - LED lighting	- Silencetech - Hob2Hood - LED lighting	- Charcoal and grease filter included - Breeze function - Silent tech - Hob2Hood - Touch on glass control	- Charcoal and grease filter included - Breeze function - Hob2Hood - Touch on glass control

60cm Chimney Hoods





60cm Chimney Hoods

		THE STATE OF THE S	
MODEL	Zanussi ZFT516X	Zanussi ZHC62352X	Zanussi ZHC62653XA
Code	231789	205970	205969
Description	60cm Chimney Hood	60cm Chimney Cooker Hood Stainless Steel & Glass	60cm Chimney Cooker Hood Stainless Steel & Glass
Max. Extraction Rate	415/600m³/h	500m³/h	600m³/h
Speed Settings	3	3	3
Noise Level (ducted/recirculated)	68/73 dB(A)	69 dB(A)	69 dB(A)
Electrical Connection (amps)	13	3	3
Size	H (1180-678) 60 x W 600 x D 450mm	H 605-1020 x W 600 x D 500mm	H 605-1020 x W 600 x D 500mm
Energy Rating	С	С	С
Additional Features	- Charcoal filter available as accessory (ECFB01) - Grease filter included - Chimney section included	- Charcoal filter available as accessory (ECFB01) - 2 x LED spotlights - 2 x aluminium mesh grease filters - Chimney Section included	Charcoal filter available as accessory (ECFB01) - 2 x LED spotlights - 2 x aluminium mesh grease filters Chimney Section included



90cm Chimney Hoods





Island Hoods





Canopy, Integrated & Ceiling Hoods



MODEL	AEG DGE5661HM	AEG DPB3631S	Electrolux LFE216S	AEG DGE5861HM
Code	231913	206209	197754	231912
Description	60cm Integrated Hood	60cm Telescopic Cooker Hood	60cm Integrated Hood	80cm Integrated Hood
Max. Extraction Rate	435/700m³/h intensive	370m³/h	283/133m³/h intensive	435/700m³/h intensive
Speed Settings	3 + 1 intensive	3	3	3 + 1 intensive
Noise Level (ducted/ recirculated)	67/74 dB(A)	68/69 dB(A)	67/71 dB(A)	67/74 dB(A)
Electrical Connection (amps)	13	10	13	13
Size	H 331 x W 540 x D 300mm	H 179-179 x W 598 x D 284mm	H 400 x W 598 x D 270mm	H 331 x W 770 x D 300mm
Energy Rating	А	С	D	А
Additional Features	- Charcoal and grease filter included - Hob2Hood - Remote control included	- Discreet hood only visible when in use - Pull out smoothly to activate, push back into place when idle - Charcoal filter included	- Charcoal and grease filter included	- Charcoal and grease filter included - Hob2Hood - Remote control included

Canopy, Integrated & Ceiling Hoods

MODEL	AEG DGE5861HB	NEFF 195CAQ6N0B	AEG DPB392S	AEG DDE5980G
Code	285164	205966	206234	157646
Description	Matt Black 80cm Canopy Hood	N50 90cm Ceiling Cooker Hood with Home Connect	90cm Telescopic Cooker Hood	90cm Downdraft Cooker Hood
Max. Extraction Rate	580m³/h	798m³/h	370m³/h	350/700m³/h intensive
Speed Settings	3 + 1 intensive	3 + 2 intensive	3	3 + 2 Intensive
Noise Level (ducted/ recirculated)	67/74 dB(A)	56 dB	68/69 dB(A)	40/54 dB(A)
Electrical Connection (amps)	13	13	10	10
Size	H 331 x W 770 x D 300mm	H 300 x W 900 x D 500mm	H 179 x W 900 x D 284mm	H 407 x W 880 x D 95mm
Energy Rating	А	А	С	А
Additional Features	- Hob2Hood - LED lighting	- Home Connect - Hob-Hood Control with WiFi enabled hob T68TS6RN0 - softLight Dimmer Function - 2 metal grease filter cassettes and easy to clean inner frame	- Discreet hood only visible when in use - Pull out smoothly to activate, push back into place when idle - Charcoal filter included	- Breeze function - Silent tech - Charcoal and grease filter included

Extras

					MII.º
MODEL	NEFF Z51AII1X6	NEFF Z51ITI1X4	NEFF Z52JCC1N6	NEFF Z811DU0	NEFF Z51AIV1X6
Code	250166	263628	231413	231670	256914
Description	CleanAir Plus Anti- Pollen Recirculation kit for D65IHM1S0B & D95IHM1S0B – with chimney installation	Cleanair recirculation Kit for D46ED22N1B 241268	Clean Air Plus, Anti pollen recirculation module for 195CAQ6N0B	Fully ducted starter kit for Venting model T58TL6EN2	CleanAir Plus Anti-Pollen Recirculation kit for 157606 D65IHM1S0B & 157607 D95IHM1S0B - to be used in a 'CHIMLESS' Installation
Additional Features	- >90% odour reduction - Noise reduction up to 5dB - >99% of pollen is neutralised - Anti-fish functionality - Lifetime minimum 12 months - Improved performance up to 100m³h	- Anti-fish functionality - Noise reduction and improved air extraction	- Odour reduction >90% - Anti-Fish-functionality - Noise reduction up to 5 dB	- 1 x set of Acoustic Filters for reduced noise levels - Suitable for NEFF venting hobs	- >90% odour reduction - Noise reduction up to 5dB - >99% of pollen is neutralised

SAMSUNG

Master two dishes at once and save over 25% on your energy

With a hinged Flexible Door, you can access the whole oven or just the top half without losing heat from the bottom and ruining your meal. Dual Cook technology allows you to heat up only the top half, so you can save over 25% on energy and pre-heat up to 52% faster*.








264874 - Samsung NV7B4355VAK/U4 A+ Series 4 Dual Cook Flex Smart Oven - Black Glass

*25.3% energy savings and 52% faster pre-heating based on using only the top half of the oven. Internal testing on Series 5 NV7B5675LAK, upper vs. whole compartment for small cake baking at convection 165°C (IEC-60350)

Dual Cook Flex™







American Style Fridge Freezer with Beverage Center™

Enjoy fast and easy access to refreshingly cold and flavored water. The Beverage Center™ inside the fridge is easy to access, but less likely to get contaminated. It has a dishwasher safe and BPA free 1.4L Autofill

Pitcher for purified water, which can be infused with fruits or herbs, so it's always ready to drink.

285238 - Samsung Series 9 RH69B8931S9/EU American Style Fridge Freezer with Beverage CENTER™ - Silver

Save over £1500 with top energy rated laundry appliances

Wash and dry your laundry effectively at cooler temperatures with an A rated Samsung Washing Machine and an A+++ Heat Pump Tumble Dryer and save over £1500 on your energy*.

285168 - Samsung Series 5+ WW11BB534DABS1 Auto Dose 11kg Washing Machine - Black

285169 - Samsung Series 5+ DV90BB5245ABS1 with OPTIMALDRY™ 9kg Tumble Dryer - Black



*£1595 saving based on 5 year running costs of Samsung A rated Washing Machines (£106 saving) compared to the average energy use of other manufacturer D rated washing machines (most purchased energy rating 2022, GFK). using 284 cycles/yr on an eco 40-60 program and Samsung A+++ Heat Pump Tumble Dryers (£1489 saving) versus the average energy usage of condenser tumble dryers, completing 260 cycles per year (Based on the EU Energy Label Standard). Comparison made against appliances sold in major UK retailers as of 20/09/22 as determined by Youreko, using an average 34p tariff.

Dishwashers

Slimline 45cm

If you need to save space in your kitchen, the slimline is perfect – and you won't lose any of the functionality or energy efficiency of a 60cm.





Standard 60cm

These dishwa a larger capac racking and a number of specialist programmes that deliver great results.

45cm Dishwashers

MODEL

Description

Programmes

Consumption Noise Level

Settings Water

> (dBA) Energy

Efficiency

Code



S875HKX20G

231414

N50 45cm Slimline Home

Connect Integrated Dishwasher

8.5L

46

H 815 x W 448 x D 550mm

Aperture:

H 815-875 x 450-458 x D 550mm



FSE72507F

231726

45cm Slimline Dishwasher

with cutlery drawer

10

9.9L

45

H 818 x W 446 x D 550mm

Aperture:

H 880 x W 450 x D 550mm



ZSLN1211

231728

45cm Slimline Integrated



MODEL	Samsung DW60M6040BB/EU
Code	272906
Description	Series 6 60cm Integrated Dishwasher
Programmes	6
Place Settings	13
Water Consumption	10.5L
Noise Level (dBA)	44 dB
Energy Efficiency	E
0:	11.01F W F00 D FF0

60cm Dishwashers

Dishwasher 9 9.9L 49

> Additional Features

Size H 815 x W 598 x D 550mm - FixedHinge - Cutlery Basket - Express Wash (60mins) - Quiet Wash - Delicate Wash - Flexible Interior Space

41

ashers are ideal for	
city. They have flexible	

Additional Features - Home Connect: WiFi enabled, for dishwasher control

- Height Adjustable Top Basket - InfoLight: Red light projection on the floor indicating when the machine is running

- Extra Dry: for difficult-to-dry loads select the extra drying option

- AquaStop for a lifetime guarantee against water damage - VarioHinge smoothly lifts the furniture front above the plinth and base

- Clean utensils of all shapes & amp; sizes with the customizable MaxiFlex drawer

Beam on floor projects a red light onto the floor while the cycle is still in progress

- Even closely stacked or larger dishes receive deep cleaning with SatelliteClean® - Tailor your dishwashing cycle effortlessly with

OuickSelect - QuickLift adjust the basket height even when fully loaded - PerfectFit sliding hinge system

cycle, letting fresh air inside performing three times better than our closed-door systems. Automatic drying, with no extra effort from you - Every dish clean thanks to dual spray arms

H 818 x W 446 x D 550mm

Aperture:

H 880 x W 450 x D 550mm

- AirDry dishwasher

automatically opens the

door in the final part of the

- Quick cycle - Rinse & hold -PerfectFit sliding hinge system

60cm Dishwashers



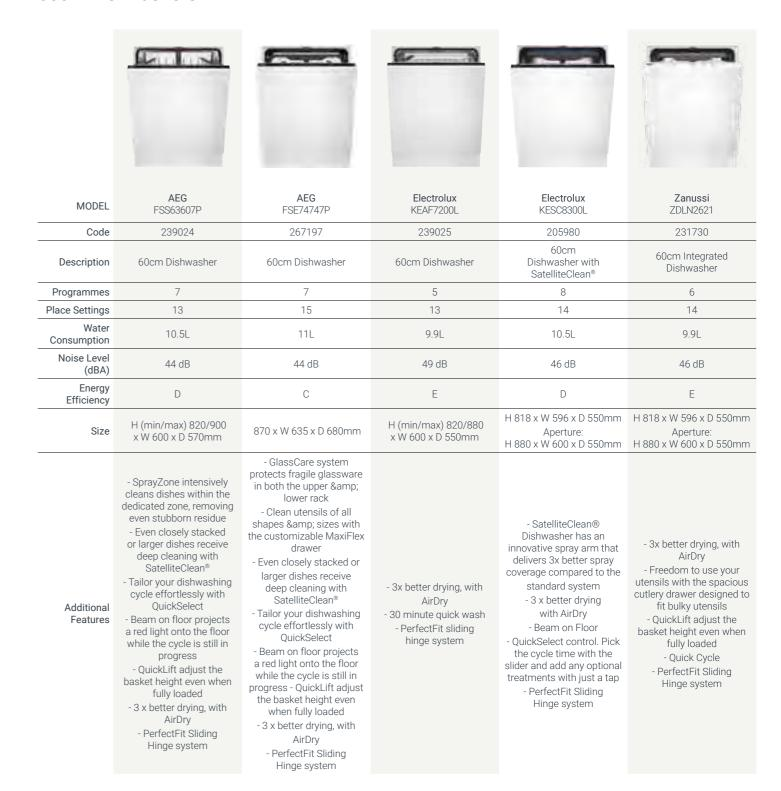




MODEL	Samsung DW60BG830I00EU	NEFF S187ECX23G	NEFF S155HCX27G	AEG FSK52617Z
Code	285185	241271	241270	205977
Description	Series 11 60cm Integrated Dishwasher with Water Jet Clean	N70 60cm Dishwasher with door Open Assist	N50 60cm Dishwasher	60cm Dishwasher
Programmes	9	8	6	7
Place Settings	14	14	14	13
Water Consumption	8L	9.5L	9.5L	9.9L
Noise Level (dBA)	40 dB(A)	42 dB(A)	46 dB(A)	44 dB
Energy Efficiency	В	D	D	Е
Size	H 815 x W 595 x D 552mm	H 815 x W 598 x D 550mm	H 815 x W 598 x D 550mm	H 818 x W 596 x D 550mm Aperture: H 880 x W 600 x D 550mm
		- DoorOpen Assist - Simple		

- Additional Features
- Sliding Hinge - Water Jet Clean - Cutlery Tray
- Autodoor with Info Light - Express Wash (60mins)
 - Eco Wash - Quiet Wash
- Delicate Wash
- Flexible Interior Space - SmartThings Enabled
- . .
- 3rd level
 3 stage Rackmatic heightadjustable top basket
- 6 foldable plate racks in top and bottom basket - Glass rack in bottom basket
- Time Light Light projection on the floor
- White interior EmotionLightTime delay (3, 6 or 24 hours)
- to use, designed for handleless kitchens
 Home Connect WiFi enabled
 Flex Cutlery Drawer loading on 3rd level
 - 3 stage Rackmatic heightadjustable top basket
 - 6 foldable plate racks in top and bottom basket
 - Glass rack in bottom basket
 Time Light Light projection on the floor
 - Time delay (3, 6 or 24 hours)
 Home Connect WiFi enabled
- i enabled oading on Tailor your dishwashing cycle effortlessly with QuickSelect GlassCare system securely holds
- heightsket - Beam on floor projects a red light
 - onto the floor while the cycle is still in progress
 - AirDry delivers up to 3x better drying performance when compared to closed- door systems.
 - PerfectFit Sliding Hinge system

60cm Dishwashers





AEG ComfortLift Dishwashers

The ComfortLift feature allows you take the strain off your back. The bottom basket slides out and can be lifted with one click to a comfortable height to make loading and unloading easier.

Laundry

Integrated washing machines

We have a wide selection of integrated washing machines to suit your needs.





Washer dryers

These space-saving models are a standard built-in size, but they can still wash large loads and dry items up to 4kg.

Freestanding washing machines

Freestanding washing machines can give you design flexibility whilst increasing load capacity.



Washing Machines



Zanussi MODEL Z712W43BI Code 205992 Integrated 7kg Washing Description Programmes Washer Load 7 Capacity (kg) 1200rpm Spin Speed Noise Level 52 **Energy Efficiency** Size H 820 x W 596 x D 540mm

Additional Features

-Autoadjust weighs the load and adjusts the cycle time, water and energy accordingly -Flexitime allows you to adjust the length of a full cycle, so it's ready when you are

Tumble Dryers







		100	
MODEL	Samsung DV90T6240LN/S1	Samsung DV90BB5245AES1	Samsung DV90BB5245ABS1
Code	208204	272917	285169
Description	Freestanding 9kg Heat Pump Tumble Dryer	Freestanding 9kg Heat Pump Tumble Dryer	Freestanding 9kg Heat Pump Tumble Dryer
Programmes	20	16	20
Dryer Load Capacity (kg)	9	19	19
Noise Level (dBA)	63	64	64
Energy Efficiency	A+++	A+++	A+++
Size	H 850 x W 600 x D 600mm	H 850 x W 600 x D 600mm	H 850 x W 600 x D 600mm
	- Pair with 208203	- Pair with 272916	

- Pair with 208203
- Heat Pump Technology
- Reversible Door
- WiFi Control
- Quick Dry
- Optimal DryTM
- Hygiene Care

- 5 Year Warranty

- Pair with 2/2916
- Heat Pump Technology
- Reversible Door

- WiFi Control
- Quick Dry
- Optimal Dry
- 2 in 1 Filter
- 5 Year Warranty

- Pairs with 285168 - Heat Pump Technology - Optimal Dry

- Quick Dry ry - 2 in 1 Filter r - 5 Year Warranty

Washer Dryers











MODEL	Samsung WD90T654DBN/S1	NEFF V6540X2GB	AEG LWR7485M4U	AEG L7WC8632BI	Electrolux E776W402BI
Code	208212	234851	285255	205989	205991
Description	Freestanding 9kg Smart Washer Dryer	Integrated 7kg Washer Dryer	Freestanding 8kg Washer Dryer	Integrated 8kg Washer Dryer	Integrated 7kg Washer Dryer
Programmes	24	17	12	14	14
Washer Load Capacity (kg)	9	7	8	8	7
Dryer Load Capacity (kg)	6	4	5	5 4	
Spin Speed	1400rpm	1400rpm	1400rpm	1600rpm	1600rpm
Noise Level (dBA)	72	72	76 dB 70		70
Energy Efficiency	E/B	E/E	D/A	E/D	E/D
Size	H 850 x W 600 x D 650mm	H x 820 W x 595 x D 560mm	H 847 x W 597 x D 660mm	H 819 x W 596 x D 540mm	H 819 x W 596 x D 540mm

Additional Features

- ecobubble™ Addwash™ - WiFi Control - Super Speed

- Digital Inverter Motor

- 5 Year Warranty

- LED display - 24hr Time Delay and - Hygiene Steam remaining indicator - Drum Clean + - Aquastop complete water - Stay Clean Draw protection

- UniversalDose - Steam Refresh - MixLoad - SpecialCare - PreciseLoad

-DualSense technology allows the cycle settings to be adjusted according to fabric type in load -ProSense weighs the load and adjusts the cycle time, automatically weighs each programme refreshes clothes without the need for a full cycle, protecting clothes and reducing water consumption

-DualCare automatically adjusts cycles to fabric types and load weights -SensiCare system

water and energy Steam load, so clothes are cleaned for the right amount of time

-Steamwwith steam reducing creases and minimising need to iron



MODEL	Z716WT83BI
Code	205993
Description	Integrated 7kg Washer Dryer
Programmes	14
Washer Load Capacity (kg)	7
Dryer Load Capacity (kg)	4
Spin Speed	1600rpm
Noise Level (dBA)	70
Energy Efficiency	E/D

-Autoadjust weighs the load and adjusts the cycle time, water and energy -DueoSensor adjust the cycle to the type of fabric you're leaning Additional -Nonstop 60min programme will clean Features and dry clothing in one hour - Flextime feature means you can adjust the length of a full cycle, so laundry is

H 819 x W 596 x D 540mm

ready when you are

Accessories

	Samsung	Samsung	Samsung	AEG
MODEL	SKK-UDX	SKK-SSW	SKK-SSV	SKP11GW
Code	206546	285170	285171	232491
Description	Stacking Kit	Stacking Kit	Stacking Kit	Stacking Kit
Additional Features	- Enables stacking of appliances and has slide out shelf for holding your linen basket - Compatible with 208203 and 208204	- The stacking kit is the perfect match for any Samsung Series 6 Washing Machine and Heat Pump Tumble Dryers - Compatible with 272916 and 272917	- The stacking kit is the perfect match for any Samsung Series 6 Washing Machine and Heat Pump Tumble Dryers - Compatible with 285168 and 285169	- Create extra space in your laundry room with this stacking kit with including a sliding shelf - It safely enables you to install your tumble dryer on top of the washing machine without any fixings



Cooling

Our wide range of cooling appliances includes different designs, benefits and features by market-leading brands Samsung, NEFF, AEG, Electrolux, Zanussi and CDA.

Fridges

Our fridges can be integrated, which is ideal for smaller kitchens.

These products have a variety of capacities to suit any kitchen size.



Freezers

We have a range of frost-free freezers, which will ensure that the appliances are as efficient as possible.



Wine coolers

Wine coolers are stylish and can be easily integrated under your work surface or within a kitchen island.

Optimum storage ensures your wine tastes better for longer by protecting it from heat, light and humidity.

Fridge Freezers

Choose a 50:50 or 70:30 split to suit your family's lifestyle requirements. If you have a large family or entertain regularly, there's also the option of one of our freestanding American fridge freezers.



Integrated Fridges

Code

Description

Energy Efficiency

Size

Shelves/Drawers

Capacity (litres)

Zanussi MODEL ZRDN18FS1

234611

Integrated Tower Fridge

5/1

310L

Aperture: H 1780 x W 560

x D 550mm

- Electronic control

	_		200
	The same of	-	
	-		•
		Medi	
	40.00		
		0	м.
- 10			
	Mar .		
	-	•	
		ю.	_
	50 May 17		ж.
	-	-	
	-	91	
- 11		м.	
- 1	-		
- 1	-	-	
- 11		•	
- 11		31	
- 11		-	
- 11		×1.	
	_	54	
-		-	75





Samsung BRR29600EWW/EU	AEG SKE818E1DC	AEG SKK818E9ZC
285239	239079	231836
ntegrated One Door Fridge with SpaceMax™	6000 Series Fridge	LongFresh MultiFlow Fridge
5/2	6/1	5/3
289L	314L	212 / 86L
Е	Е	E
1775 x W 540 x D 550mm	H 1780 x W 560 x D 550mm	Aperture: H 1780 x W 560 x D 550mm

	- Metal back
Additional	- DynamicAir stable temperature
Features	technology
	- Coolmatic, Telescopic drawer





	- Metal back
nicAir stable temperature	- Noise level 37 dB(A)
technology	- Longfresh 0°C compartment
matic, Telescopic drawer,	- MultiFlow stabilising temperature
- Flexishelf	and humidity
- Softclose	- Clean air filter
	- Soft LED lighting

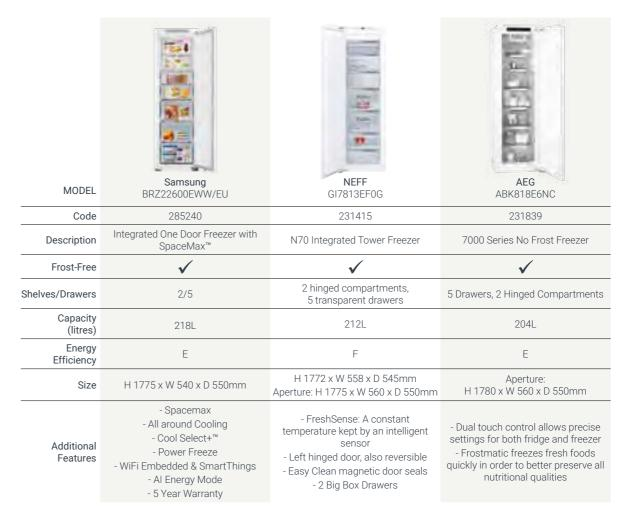






				ideab (
MODEL	NEFF KI1812SF0G	Zanussi ZRAN88FS	AEG SKB582F1AF	NEFF K4316XFF0G
Code	234850	234616	234618	231673
Description	N50 Tall Single Door Fridge	Integrated Mid Height Fridge	5000 Series UC Fridge	N50 Integrated Under Counter Fridge
Shelves/Drawers	7/2	3/1	3/1	3/1
Capacity (litres)	319L	143L	133L	137L
Energy Efficiency	F	F	F	F
Size	H 1772 x W 541 x D 545mm Aperture: H 1775 x W 560 x D 550mm	Aperture: H 880 x W 560 x D 550mm	Aperture: H 820 x W 600 x D 550mm	H 820 x W 598 x D 548mm Aperture: H 820 x W 600 x D 550mm
Additional Features	- Bright interior LED fridge light	- Metal back - OptiSpace innovative custom storage solutions - Safety Glass	- Metal back - Robust safety glass shelves - Noise level 37 dB(A) - OptiSpace innovative custom storage solutions	- LED Lighting: Bright light in the entire fridge - Bottle holder in x-deep door tray - Easy clean interior

Integrated Freezers







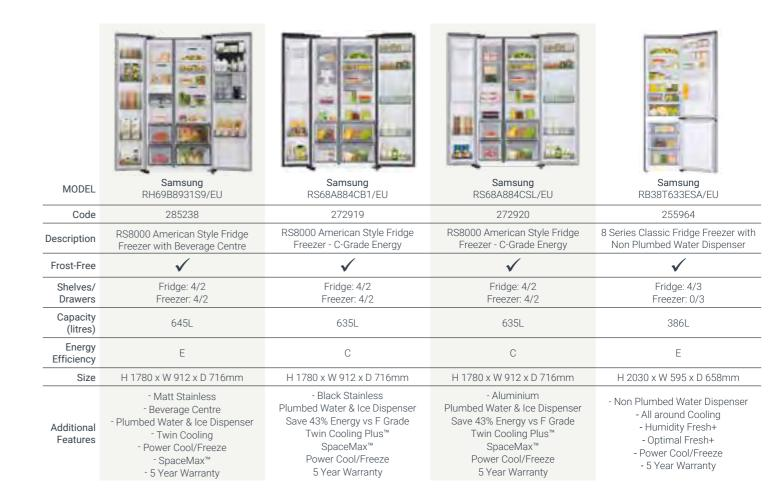


MODEL ZYAE82FR		AEG ABE682F1NF
Code	231835	231834
Description	Integrated Under Counter Freezer	7000 series Under Counter Freezer
Frost-Free	-	✓
Shelves/Drawers	4 Drawers	3 Drawers
Capacity (litres)	86L	86L
Energy Efficiency	F	F
Size	Aperture: H 820 x W 600 x D 550mm	Aperture: H 820 x W 600 x D 550mm
Additional Features	- By quickly cooling ingredients with FastFreeze, the most important nutrients are locked in	Frostmatic freezes fresh foods quickly in order to better preserve all nutritional qualities FastFreeze function activates the maximum freezing power

Integrated Fridge Freezers

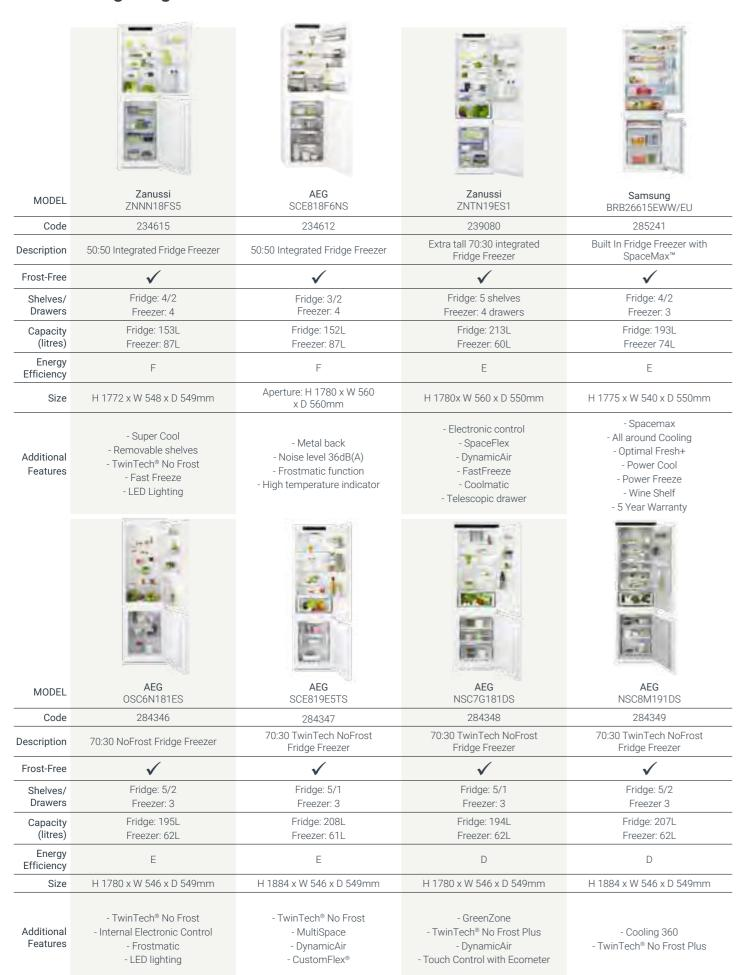








Freestanding Fridge Freezers



Wine Coolers



MODEL	CDA FWC153SS	CDA FWC304SS	CDA FWC304BL
Code	149392	148784	161384
Description	150mm Wine Cooler Stainless, Steel	300mm Wine Cooler Stainless, Steel	300mm Wine Cooler, Black
Storage capacity (no of 75cl bottles)	7	20	20
Temperature range	5 - 20°C	5 - 20°C	5 - 20°C
Electronic temperature control	✓	√	✓
Touch control	✓	✓	✓
Energy Efficiency	G	G	G
Noise (dBA)	40	40	40
Dimensions	H 820-890 x W 148 x D 525mm	H 820-890 x W 295 x D 570mm	H 820-890 x W 295 x D 570mm
Additional features	Includes: temperature alarm, humidity control, UV glass protection and LED interior lighting	Includes: temperature alarm, humidity control, UV glass protection and LED interior lighting	Includes: temperature alarm, humidity control, UV glass protection and LED interior lighting



Take your kitchen to the next level

Find out more about some of the latest technology in our appliances to help make your life easier in the kitchen, providing great results and saving energy.

Steam cooking

Adding steam creates a more intense heat and humidity to keep your food moist on the inside and crispy on the outside. Perfect for baking and roasts.

Available across AEG, Samsung and NEFF.





Pyrolytic cleaning

Save yourself time with a self cleaning oven. Pyrolytic technology allows the oven to reach up to 500°C, turning dirt and grease to ash. This effortless cleaning is perfect for busy homes. Available across AEG, Samsung and NEFF.

SenseBoil

No more boiling over saucepans. A sensor on the hob detects rising bubbles and automatically adjusts the temperature settings, reducing it to a controlled simmer.


SenseBoil is available on selected AEG hobs.



Fresher food for longer

With precise temperature controls and two separate air flows being circulated around the fridge and freezer, your food can stay fresher for longer without drying out, helping to minimise your food waste.

Available across AEG and Samsung.



Air dry your dishes

Let your dishwasher dry your dishes in the most natural and energy efficient way. During the final stage of the cycle the door automatically opens a small amount, letting the steam out and allowing for air to circulate so that everything dries perfectly.

Available across AEG, Samsung and NEFF.



Steam Clean

Be kinder to your clothes that don't need a full wash, instead give them a steam refresh. This refreshes odours and reduces wrinkles, including delicates, in just 25 minutes. It also uses just 2L of water, compared to some cycles that can use up to 150L.

Available on selected AEG.

Rangemaster



Rangemaster is Britain's best lovedrange cooker brand, synonymous withdesign, innovation, performance, quality and reliability - making it the design-conscious consumer's brand of choice.



Why choose a Rangemaster?

1. Style and choice.

We offer a wide range of styles, sizes and fuel types, making it easy for you to find the perfect Rangemaster for your kitchen.

2. The right ingredients.

It can take weeks to carefully craft a Rangemaster. The highest gauge steel is pressed, cut, washed, polished, and finally enamelled with endurance finish. The frame is triple folded, creating a unique encasement for some of the highest quality components you'll find.

3. When it comes to cooking, experience matters.

There's over 185 years of manufacturing excellence at our factory in Royal Leamington Spa. Generations of local families have all played their part in making Rangemaster the success it is today.

Rangemaster Range Cookers

Infusion













Infusion 110 Infusion 90 Infusion 100 Fuel Type Electric Dual Fuel Electric Dual Fuel Gas Induction Cast iron pan supports Number of hob zones/gas 5 5 5 5 5 6 -Optional extra Optional extra --✓ -✓ Teppanyaki griddle -Available Available Available Traditional grill pan ✓ ✓ ✓ ✓ Dual circuit variable grill ✓ \checkmark ✓ 79 79 79 79 LH Oven Capacity 67 79 RH Oven Capacity 67 82 79 LH Oven Function Fanned Fanned Fanned RH Oven Function Handy rack Telescopic shelf LH oven LH oven LH oven RH Oven 4th cavity Energy rating AA A/A

Professional FX/FXP







	Professio	nal FX 90	Professional FXP 90
Fuel Type	Electric	Dual Fuel	Dual Fuel
Hob	Induction	Gas	Gas
Cast iron pan supports	-	✓	✓
Number of hob zones/gas burners	5	5	5
Multizone (2 ceramic zones and flat griddle)	-	-	-
Wok cradle	-	✓	✓
Cast aluminium griddle	-	-	-
Teppanyaki griddle	-	✓	✓
LPG conversion kits (hob)	-	Available	Available
Grilling Functions	✓	✓	✓
Glide out grill™	-	-	-
Deluxe glide out grill	-	-	-
Dual circuit variable grill	-	-	-
2/3/6 button timer/programmable feature	✓	✓	✓
Single Oven Capacity	114	114	114
Half Oven Capacity (in divided mode)	49	49	49
Single Oven Function	Multifu	ınction	Multifunction
Half Oven Function	Multifu	ınction	Multifunction
Handy rack	-	-	-
Telescopic shelf	-	-	-
Pyrolytic liners	-	-	✓
Enamelled liners	✓	✓	-
3rd cavity	Storage	Drawer	Storage Drawer
Energy rating	AA	AA	AA

^{*}This guarantee does not affect your statutory rights.

Rangemaster Range Cookers

Classic







	Classic 90		Classi	ic 100	Classic 110	
Fuel Type	Electric	Dual Fuel / Gas	Electric	Dual Fuel / Gas	Electric	Dual Fuel / Gas
Hob	Induction	Gas	Induction	Gas	Induction	Gas
Cast iron pan supports	-	✓	-	✓	-	✓
Number of hob zones/gas burners	5	5	5	5	5/6	6
Multizone (2 ceramic zones and flat griddle)	-	-	-	-	-	-
Wok cradle	-	Optional extra	-	Optional extra	-	Optional extra
Cast aluminium griddle	-	✓	-	✓	-	✓
Teppanyaki griddle	-	Optional	-	Optional	-	Optional extra
LPG conversion kits (hob)	-	Available	-	Available	-	Available
Traditional grill pan	-	-	-	-	-	-
Glide out grill™	✓	✓	✓	✓	✓	✓
Deluxe glide out grill	-	-	-	-	-	-
Dual circuit variable grill	✓	✓	✓	✓	✓	✓
2/3/6 button timer/ programmable feature	✓	✓	✓	✓	✓	✓
LH Oven Capacity	79	79/86	79	79/86	79	79/86
RH Oven Capacity	67	67	82	82	79	79/86
LH Oven Function	Fanned	Electric / Gas	Fanned / Electric	Electric / Gas	Electric	Electric / Gas
RH Oven Function	Far	ned	Fanned / Electric	Fanned / Gas	Fanned	Fanned / Gas
Handy rack	✓	✓	✓	✓	✓	✓
Telescopic shelf	-	-	-	-	-	-
Catalytic liners	LH Oven	LH Oven	LH Oven	LH Oven	LH & RH	LH & RH
Enamelled liners	RH Oven	RH Oven	RH Oven	RH Oven	-	-
4th cavity	-	-	-	-	Storage	Drawer
Energy rating	A/A	A/A - A+/A	A/A	A/A - A+/A	A/A	A/A÷

Professional+







	Professional+ 90		Professional+ 100		Professional+ 110	
Fuel Type	Electric	Dual Fuel / Gas	Electric	Dual Fuel / Gas	Electric	Dual Fuel / Gas
Hob	Induction	Gas	Induction	Gas	Induction	Gas
Cast iron pan supports	-	✓	-	✓	-	✓
Number of hob zones/gas burners	5	5	5	5	5/6	6
Multizone (2 ceramic zones and flat griddle)	-	-	-	-	-	-
Wok cradle	-	Optional extra	-	Optional extra	-	Optional extra
Cast aluminium griddle	-	✓	-	✓	-	✓
Teppanyaki griddle	-	Optional extra	-	Optional extra	-	Optional extra
LPG conversion kits (hob)	-	Available	-	Available	-	Available
Traditional grill pan	-	-	-	-	-	-
Glide out grill™	✓	✓	✓	✓	✓	✓
Deluxe glide out grill	-	-	-	-	-	-
Dual circuit variable grill	✓	✓	✓	✓	✓	✓
2/3/6 button timer/ programmable feature	✓	✓	✓	✓	✓	✓
LH Oven Capacity	79	79/86	79	79/86	79	79/86
RH Oven Capacity	67	67	82	82	79	79/86
LH Oven Function	Fanned	Fanned / Gas	Fanned	Fanned / Gas	Electric	Electric / Gas
RH Oven Function	Far	nned	Fani	ned	Fanned	Fanned / Gas
Handy rack	✓	✓	✓	✓	✓	✓
Telescopic shelf	-	-	-	-	-	-
Catalytic liners	LH Oven	LH Oven	LH Oven	LH Oven	LH & RH	LH & RH
Enamelled liners	RH Oven	RH Oven	RH Oven	RH Oven	-	-
4th cavity	-	-	-	-	Storage	Drawer
Energy rating	A/A	A/A - A+/A	A/A	A/A - A+/A	A/A	A/A - A+/A+

Rangemaster Range Cookers

Classic Deluxe















	Classic Deluxe 90		Classic De	eluxe 100	Classic Deluxe 110	
Fuel Type	Electric	Dual Fuel	Electric	Dual Fuel	Electric	Dual Fuel
Hob	Induction	Gas	Induction	Gas	Induction	Gas
Cast iron pan supports	-	✓	-	✓	-	✓
Number of hob zones/ gas burners	5	5	5	5	5/6	7
Multizone (2 ceramic zones and flat griddle)	-	-	-	-	-	✓
Wok cradle	-	✓	-	✓	-	✓
Cast aluminium griddle	-	✓	-	✓	-	-
Teppanyaki griddle	-	Optional extra	-	Optional extra	-	Optional extra
LPG conversion kits (hob)	-	Available	-	Available	-	Available
Traditional grill pan	-	-	-	-	-	-
Glide out grill™	-	-	-	-	-	-
Deluxe glide out grill	✓	✓	✓	✓	✓	✓
Dual circuit variable grill	✓	✓	✓	✓	✓	✓
2/3/6 button timer/ programmable feature	✓	✓	✓	✓	✓	✓
LH Oven Capacity	79	79	79	79	79	79
RH Oven Capacity	67	67	82	82	79	79
LH Oven Function	Multifu	nction	Multifu	nction	Multifu	nction
RH Oven Function	Fan	ned	Fani	ned	Fanr	ied
Handy rack	✓	✓	✓	✓	✓	✓
Telescopic shelf	-	-	-	-	-	-
Catalytic liners	LH oven	LH oven	LH oven	LH oven	LH & RH	LH & RH
Enamelled liners	RH Oven	RH Oven	RH Oven	RH Oven	-	-
4th cavity	-	-	-	-	Proving Drawer	
Energy rating	A/A	A/A	A/A	A/A	A/A	A/A

Professional Deluxe





	Pro Del	uxe 90	Pro Deluxe 100		Pro Deluxe 110	
Fuel Type	Electric	Dual Fuel	Dual	Fuel	Electric	Dual Fuel
Hob	Induction	Induction	Ga	ıs	Induction	Gas
Cast iron pan supports	-	✓	-	✓	-	✓
Number of hob zones/gas burners	5	5	5	5	5	7
Multizone (2 ceramic zones and flat griddle)	-	-	-	-	-	-
Wok cradle	-	✓	-	✓	-	✓
Cast aluminium griddle	-	✓	-	✓	-	✓
Teppanyaki griddle	-	Optional extra	-	Optional extra	-	Optional extra
LPG conversion kits (hob)	-	Available	-	Available	-	Available
Traditional grill pan	-	-	-	-	-	-
Glide out grill™	-	-	-	-	-	-
Deluxe glide out grill	✓	✓	✓	✓	✓	✓
Dual circuit variable grill	✓	✓	✓	✓	✓	✓
2/3/6 button timer/ programmable feature	✓	✓	✓	✓	✓	✓
LH Oven Capacity	79	79	79	79	79	79
RH Oven Capacity	67	67	82	82	79	79
LH Oven Function	Multifu	nction	Multifunction		Multifu	nction
RH Oven Function	Fan	ned	Fanı	ned	Fanı	ned
Handy rack	✓	✓	✓	✓	✓	✓
Telescopic shelf	-	-	-	-	-	-
Catalytic liners	LH Oven	LH Oven	LH Oven	LH Oven	LH & RH	LH & RH
Enamelled liners	RH Oven	RH Oven	RH Oven	RH Oven	-	-
4th cavity	-	-	-	-	Proving	Drawer
Energy rating	A/A	A/A	AA	AA	A/A	A/A

61

Rangemaster Range Cookers

Nexus



White Stainless Slate Black Steel

	Nexus 110	Nexus Steam 110
Fuel Type	Dual Fuel	Dual Fuel
Hob	Gas	Gas
Cast iron pan supports	✓	✓
Number of hob zones/ gas burners	7	7
Multizone (2 ceramic zones and flat griddle)	-	✓
Wok cradle	✓	✓
Cast aluminium griddle	✓	✓
Teppanyaki griddle	Optional extra	Optional extra
LPG conversion kits (hob)	Available	✓
Traditional grill pan	-	-
Glide out grill™	-	-
Deluxe glide out grill	✓	✓
Dual circuit variable grill	✓	Separate, Full & Half
2/3/6 button timer/ programmable feature	✓	✓
LH Oven Capacity	79	79
RH Oven Capacity	79	35
LH Oven Function	Multifunction	Multifunction 10 Functions
RH Oven Function	Fanned	Steam Combi 3 Functions
Handy rack	✓	Optional extra
Telescopic shelf	-	✓
Catalytic liners	LH & RH	✓
Enamelled liners	-	-
4th cavity	Proving Drawer	Proving or Storage
Energy rating	A/A	AA

Elise



THE REST OF THE PARTY OF	

ite	Stainless Steel	Cream	China Blue	Cherry Red	Slate	В

	Elise 90		Elise	110
Fuel Type	Electric	Dual Fuel	Electric	Dual Fuel
Hob	Induction	Gas	Induction	Gas
Cast iron pan supports	-	✓	-	✓
Number of hob zones/gas burners	5	5	5	6
Multizone (2 ceramic zones and flat griddle)	-	-	-	-
Wok cradle	-	✓	-	✓
Cast aluminium griddle	-	-	-	-
Teppanyaki griddle	-	-	-	-
LPG conversion kits (hob)	-	Available	-	Available
Traditional grill pan	-	-	-	-
Glide out grill™	✓	✓	✓	✓
Deluxe glide out grill	-	-	-	-
Dual circuit variable grill	✓	✓	✓	✓
2/3/6 button timer/ programmable feature	-	-	-	-
LH Oven Capacity	79	79	79	73
RH Oven Capacity	67	67	79	73
LH Oven Function	Multifu	unction	Multifu	nction
RH Oven Function	Fan	ned	Fann	ied
Handy rack	✓	✓	✓	✓
Telescopic shelf	-	-	-	-
Catalytic liners	LH oven	LH oven	LH & RH	LH & RH
Enamelled liners	RH Oven	RH Oven	-	-
4th cavity	-	-	Storage Drawer	
Energy rating	A/A	A/A	A/A	A/A

Rangemaster Range Cookers

Kitchener





	Kitchener 90	Kitchener 100	Kitchener 110
Fuel Type	Dual Fuel	Dual Fuel	Dual Fuel
Hob	Gas	Gas	Gas
Cast iron pan supports	✓	✓	✓
Number of hob zones/gas burners	5	5	6
Multizone (2 ceramic zones and flat griddle)	-	-	-
Wok cradle			
Cast aluminium griddle	Optional extra	Optional extra	Optional extra
Teppanyaki griddle			
LPG conversion kits (hob)	Available	Available	Available
Traditional grill pan	✓	✓	✓
Glide out grill™	✓	✓	✓
Deluxe glide out grill	-	-	-
Dual circuit variable grill	✓	✓	✓
2/3/6 button timer/ programmable feature	✓	✓	✓
LH Oven Capacity	79/86	79/86	79/86
RH Oven Capacity	67	82	79
LH Oven Function	Fanned	Fanned	Fanned
RH Oven Function	Fanned	Fanned	Fanned
Handy rack	✓	✓	✓
Telescopic shelf	-	-	-
Catalytic liners	LH oven	LH oven	LH & RH
Enamelled liners	RH oven	RH oven	-
4th cavity	-	-	Storage Drawer
Energy rating	A/A	A/A	A/A

Esprit









	Espri	t 110
Fuel Type	Electric	Dual Fuel
Hob	Induction	Gas
Cast iron pan supports	-	✓
Number of hob zones/gas burners	5	6
Multizone (2 ceramic zones and flat griddle)	-	-
Wok cradle	✓	✓
Cast aluminium griddle	Option	al extra
Teppanyaki griddle	Optiona	al extra
LPG conversion kits (hob)	-	✓
Traditional grill pan	-	-
Glide out grill™	✓	✓
Deluxe glide out grill	-	-
Dual circuit variable grill	Separate,	Full & Half
2/3/6 button timer/ programmable feature	✓	✓
LH Oven Capacity	79	79
RH Oven Capacity	79	79
LH Oven Function	Fan	ned
RH Oven Function	Fan	ned
Handy rack	Optiona	al extra
Telescopic shelf	✓	✓
Catalytic liners	✓	✓
Enamelled liners	-	-
4th cavity	Slow Cooker	Slow Cooker
Energy rating	AA	AA

Rangemaster Hoods



Rangemaster Hoods

				÷			
Description	Toledo Hood 90cm	Toledo Hood 100cm	Toledo Hood 110cm	Opal Hood 60cm	Opal Hood 90cm	Opal Hood 100cm	Elite Hood 110cm
Code	145458	219781	145459	117346	117347 117348	117344 117345	144479
Family	Toledo Hood	Toledo Hood	Toledo Hood	Opal Hood	Opal Hood	Opal Hood	Elite Hood
Widths	900mm	1000mm	1100mm	600mm	900mm	1000mm	1100mm
Overall Height (Min - Max)	788mm - 993mm	788mm - 993mm	788mm - 993mm	835mm - 1020mm	835mm - 1020mm	835mm - 1020mm	810mm - 1100mm
Number of Lamps	2 LED						
Lamp Power (Watts)	1	1	1	1	1	1	1
Control Type	Push Button	Push Button	Push Button	Touch Control	Touch Control	Touch Control	Push Button
Type of filter	Aluminium or Charcoal						
No of Cassette Filters	3	3	3	3	3	3	4
Charcoal filter provided	Yes						
No of Charcoal Filters	2	2	2	2	2	2	2
Maximum Noise Level db(A)	67	67	67	67	67	67	67
Max Air Capacity m³/hr	600	600	600	605	605	605	610
Boost Setting	Boost						
Air Capacity m³/hr	670	670	670	690	690	690	685
Boost Noise Level db(A)	70	70	70	70	70	70	70

Leisure Range Cookers



Each Leisure range cooker is prepared with methodical care, seasoned with thoughtfully selected, refined technologies and garnished with both rustic and modern designs.







		CK100F232	CK90F232	CK90C230	CK90G232	CK100D210K
	Cookmaster	Black: 117357	Black: 119657	Black: 119661	Black: 119664	Black: 285041
		Silver: 117356	Cream: 119658	Cream: 119663	Cream: 119665	
	Cooker Fuel	Dual Fuel	Dual Fuel	Electric	Gas	Electric
Details	Colours	Black, Silver	Black, Cream	Black, Cream	Black, Cream	Black
	Pan support type	Cast Iron	Cast Iron	Ceramic glass	Cast Iron	Ceramic glass
Hob Features	Ignition	Mains push button	Mains push button	-	Mains push button	-
Burners/	No. Of Burners/Heating zones	7	5	5	5	5
Heating zones	Wok burner	✓	✓	-	✓	-
Timer	Туре	Programmable LED Timer and clock	Programmable LED Timer and clock	Programmable LED Timer and clock	LED Timer and clock	Programmable LED Timer and clock
	Function	Grill	Grill	Grill	Grill	Grill
Top Left Cavity	Telescopic runner system	✓	✓	✓	✓	-
	Oven type	Fan	Fan	Fan	Conventional	Fan
	Volume (litre)	63L	63L	63L	63L	63L
	Energy Rating	A	A A		A÷	A
Bottom Left Cavity	Oven temp range	80-240°C	80-240°C	80-240°C	Gas mark 1 - 9	80-240°C
Ouvity	Removable inner door glass	✓	✓	✓	✓	✓
	Catalytic liners on side walls	✓	✓	✓	✓	✓
	Telescopic runner system	Shelf pos 2	✓	✓	✓	Shelf pos 2
	Oven type	Conventional	Fan	Fan	Fan	Conventional
	Volume (litre)	65L	79L	79L	79L	65L
Top Right	Energy Rating	A	A	A	A	A
Cavity	Oven temp range	80-240°C	80-240°C	80-240°C	80-240°C	80-240°C
	Removable inner door glass	✓	✓	✓	✓	✓
	Catalytic liners on side walls	✓	✓	✓	✓	✓
Bottom Right Cavity	Function	Storage	n/a	n/a	n/a	Storage
A	Number of shelves	5	6	6	6	5
Accessories included	Grill Pan set	✓	✓	✓	✓	✓
	Grill Pan handle	✓	✓	✓	✓	✓
	Net Weight (kg)	99.6	90.1	87.2	92.4	91.2
Dimensions & Weights	Gross Weight (kg)	108.4	100	97	102	102.2
3	W x H X D (mm)	1000 x 900 x 600	900 x 900 x 600	900 x 900 x 600	900 x 900 x 600	1000 x 900 x 600
	Adjustable feet for levelling	✓	✓	✓	✓	✓
	Minimum Fuse Protection	32A	32A	40A	13A	40A
Installation	LPG conversion kit available	✓	✓	n/a	-	-
	Flame Safety Device (FSD) (Gas + DF only)	✓	✓	n/a	✓	-
Enorgy rating	(525 2. 5)	Δ/Δ	Δ/Δ	Δ/Δ	Λ±/Λ	Δ/Δ









		CS110F722	CS100F520	CS90F530	CS90C530	CS90D530X	CS100D510X
	Cuisinemaster	Stainless Steel:117349	Stainless Steel: 117354	Stainless Steel: 119653	Stainless Steel: 119655	Stainless Steel: 285043	Stainless Steel: 285042
		Black: 117350	Black: 117355	Black: 119654	Black: 119656		
Details	Cooker Fuel	Dual Fuel	Dual Fuel	Dual Fuel	Electric	Electric	Electric
Details	Colours	Stainless Steel, Black	Stainless Steel, Black	Stainless Steel, Black	Stainless Steel, Black	Stainless Steel	Stainless Steel
	Dedicated hob top griddle	✓	✓	✓	-	-	-
Hob Features	Pan support type	Cast Iron	Cast Iron	Cast Iron	Ceramic Glass	Ceramic Glass	Ceramic Glass
	Ignition	Automatic	Automatic	Automatic	-		
Burners/ Heating zones	No. Of Burners/Heating zones	5+1	5+1	5	5	5	5
	Wok burner	✓	✓	✓	-	-	-
Timer	Туре	Programmable with graphical display	Programmable LED Timer and clock				
	Туре	Grill	Grill	Conventional Oven + Grill	Conventional Oven + Grill	Grill	Grill
Top Left Cavity	Removable Door Glass	✓	✓	✓	✓	✓	✓
TOP LETT CAVITY	Telescopic runner system	✓	✓	✓	✓	-	-
	Energy Rating	A	A	A	Α	A	Α
	Oven type	Multi-function	Fan	Fan	Fan	Fan	Fan
	Volume (litre)	72L	63L	63L	63L	63L	63L
	Energy Rating	Α	Α	Α	Α	Α	Α
Pottom Loft	Oven temp range	80-240°C	80-240°C	80-240°C	80-240°C	80-240°C	80-240°C
Bottom Left Cavity	Removable inner door glass	✓	✓	✓	✓	✓	✓
	Catalytic liners on side walls	√	✓	✓	✓	✓	✓
	Telescopic runner system	Shelf pos 2	Shelf pos 2	✓	✓	Shelf pos 2	Shelf pos 2
	Oven type	Conventional with slow cook	Conventional with slow cook	Fan	Fan	n/a	Conventional with slow cook
Top Right	Volume (litre)	33L	33L	79L	79L	n/a	33L
Cavity	Energy Rating	A	A	Α	Α	n/a	A
	Oven temp range	50-240°C	50-240°C	80-240°C	80-240°C	n/a	50-240°C
	Removable inner door glass	✓	✓	✓	✓	n/a	✓
	Oven type	Fan	Conventional	n/a	n/a	Fan	Conventional
	Volume (litre)	63L	65L	n/a	n/a	79L	65L
Rottom Dight	Energy Rating	Α	Α	n/a	n/a	Α	A
Bottom Right Cavity	Oven temp range	80-240°C	80-240°C	n/a	n/a	80-240°C	80-240°C
	Removable inner door glass	✓	✓	n/a	n/a	✓	✓
	Catalytic liners on side walls	✓	✓	n/a	n/a	n/a	✓
Accordance	Number of shelves	6	6	6	6	5	6
Accessories included	Grill Pan set	✓	✓	✓	✓	✓	✓
	Grill Pan handle	8	✓	✓	✓	✓	✓
Dina an ai	Net Weight (kg)	99.6	99.6	99.6	90.9	87.0	98.9
Dimensions & Weights	Gross Weight (kg)	108.4	108.4	108.4	103	102.4	109
	W x H X D (mm)	1100 x 900 x 600	1000 x 900 x 600	900 x 900 x 600	900 x 900 x 600	1000 x 900 x 600	1000 x 900 x 600
Installation	Adjustable feet for levelling	√	✓	✓	✓	√	✓
	LPG conversion kit available	√	✓	✓	n/a	n/a	n/a
Energy rating		A/A/A	A/A/A	A/A/A	A/A/A	A/A/A	A/A/A

Leisure Hoods

	H92PX	H92PK	H102PX	H102PK
Code	104080	104081	104078	104079
Hood Style	Chimney Hood	Chimney Hood	Chimney Hood	Chimney Hood
Recirculation Filter Included	Yes	Yes	Yes	Yes
Control	Simple Push Button Controls			
Dishwasher Safe Grease Filter	Yes	Yes	Yes	Yes
Number of Grease Filters	3	3	3	3
Number of Speeds	3	3	3	3
Illumination	2 x 1.5W LED Lights			
Extraction Capacity (m³/h)	190-325-590	190-325-590	190-325-590	190-325-590
Total Power Consumption (W)	216	216	216	216
Noise Level (dBA)	47-63-70	47-63-70	47-63-70	47-63-70
Overall Energy Efficiency Class	С	С	С	С
Fluid Dynamics (Motor) Efficiency Class	D	D	D	D
Lighting (Lamp) Efficiency Class	А	А	А	А
Grease Filtering Efficiency Class	С	С	С	С
Average Energy Consumption of the Hood per Year	94.3	94.3	94.3	94.3
Width (cm)	90	90	100	100
Colour	Stainless Steel	Black	Stainless Steel	Black

Unlock a Wickes kitchen

Check out our easy to follow recipes that showcase some of the best AEG appliances and kitchen features, helping to take your cooking to the next level.



Scan this QR for a quick link or visit wickes.co.uk/unlock-a-wickes-kitchen









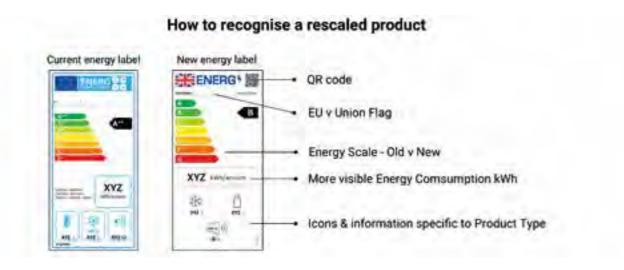




Energy efficiency rating for appliances

What's Changed?

- With a high demand for energy efficient appliances, brands began breaking through the previously set standards finding more ways for products to improve efficiency. In 2010, the grading system expanded, introducing ratings of A+, A++ and even A+++.
- These new ratings blurred the lines between gradings and made it harder for buyers to assess an appliances' true energy efficiency.
- Today's scale has been reverted to a simpler system, with appliances awarded a rating between A and G.
- This means some products that previously rated highly, falling within the A+ categories, have shifted down the scale. This does not mean they have decreased in efficiency.
- This new, simpler scale makes it easier for buyers to detect energy efficiency. It also
 encourages brands to produce products that are even more energy efficient. You can
 now find the latest energy rating labels on all new appliances and bulbs.



What do we mean by energy efficient?

If an appliance is deemed energy efficient, it operates effectively using less energy. An energy-efficient appliance saves you money and helps you live sustainably.

The formula to calculate energy efficiency considers how much power an appliance uses and produces. This means we look for the product that uses the least energy to provide the right amount of power.

Which product categories are changing?

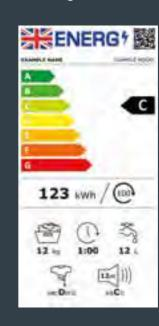
Fridges/Freezers, Washing Machines, Washer-Dryers, Dishwashers and Wine Coolers are now on the new rating system.

Changes to further product categories will occur in 2026, this will include Tumble Dryers, Range Cookers, Ovens and Hoods.

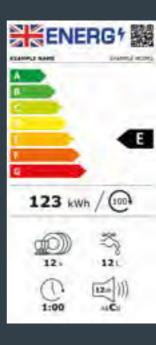
Fridges/Freezers



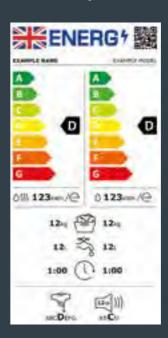
Washing Machines



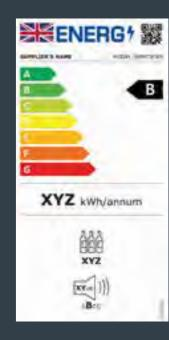
Dishwashers



Washer-Dryers



Wine Coolers





on Pinterest, Instagram, Facebook and TikTok and sign up to our emails at wickes.co.uk









Visit wickes.co.uk or call 0330 123 4123

Wickes Building Supplies Limited, Vision House, 19 Colonial Way, Watford, WD24 4JL.

Wickes take every care to ensure that the product design, descriptions, specifications and techniques of constructing our products are accurate at the date of printing. We constantly strive to improve our products and this may result from time to time in changes to our ranges. Please check that design, descriptions, specifications and techniques of construction described in this brochure are still valid at the time of purchase. Colours in this Brochure are as accurate as the print process will allow. © Wickes Building Supplies Limited 2023. All rights reserved. No part of this publication may be produced or transmitted in any form or by any means electronic, mechanical, photocopying, recordings or otherwise or stored in any retrieval system of any nature without the written permission of the copyright holder and the publisher.

