



From ovens to dishwashers, washing machines to wine coolers, we've got a wide range of appliances to suit you and your budget.



Expert design service

Because we know our free-standing and integrated appliances so well, we can design with style and function in mind.



Product demonstrations

Your dedicated Design Consultant can demonstrate the features and benefits of our appliances in person or during a virtual appointment.



An installation service you can trust

Our Wickes Approved Installers will fit each appliance just as the manufacturer recommends.



Quality guaranteed

All our appliances come with standard manufacturers' warranties.*



Flexible payment options

We can find appliances and payment plans to help your budget go further.



aranteed Top brands

We offer a choice of market-leading brands and state-of-the-art technology.

Contents

Ovens	4-19
Built In Single Ovens	8-11
Compact & Microwave Ovens	13-16
Double Ovens	17
Warming Drawers	18-19
Coffee Machines	19
Hobs	20-28
Gas Hobs	22-23
Gas on glass Hobs	23-24
Ceramic Hobs	24
Induction Hobs	24-28
Hoods	30-37
Designer Hoods	31-32
Chimney Hoods	32-35
Island Hoods	35
Canopy/Integrated/Ceiling Hoods	36-37
Extras	37
Dishwashers	40-43
45cm Dishwashers	41
60cm Dishwashers	41-43

Laundry	44-47
Washing Machines	45
Tumble Dryers	46
Washer Dryers	46-47
Accessories	47
Cooling	48-55
Integrated Fridges	50
Integrated Freezers	51-53
Integrated Fridge Freezers	52-53
Freestanding Fridge Freezers	53-54
Wine Coolers	55
Rangemaster	58-65
Range Cookers	59-63
Hoods	64-65
Leisure	66-68
Range Cookers	66-67
Hoods	68
Energy Ratings	70-71





The easy way to healthy cooking results.

With their impressive technology, elegant design and crystal clear TFT touchDisplay, Bosch Series 8 ovens meet every need and more in the kitchen. The intuitive Digital Control Ring engraved into the glass with TFT touchDisplay, provides convenience and functionality with full control over your cooking at all times.

Including innovative features such as the Air Fry Function for healthier, tastier and more crispy meals with hardly any oil. Not forgetting the Oven Assistant to suggest the most suitable settings or programmes and switch directly to your selection – pure convenience.



Ovens

We offer innovative technology for every cook and stylish designs for every decor.



Steam cooking

Cooks more evenly and enhances flavours and textures by preserving more of your food's nutrients. Delivers heat more effectively so you can cook at lower temperatures.

Multifunction cooking


Combines all the benefits of grill, fan, conventional or microwave cooking into one single oven – perfect if space is at a premium.





Fan cooking

Distributes heat more evenly so you can cook faster using lower temperatures, saving you money and time.



Cleaning



Easy cleaning enamel

A smooth enamel lining makes it quick and simple to wipe away grease and spillages from the oven's interior.

Steam cleaning

A special pre-set programme helps you to loosen food residue inside the oven for easier cleaning.

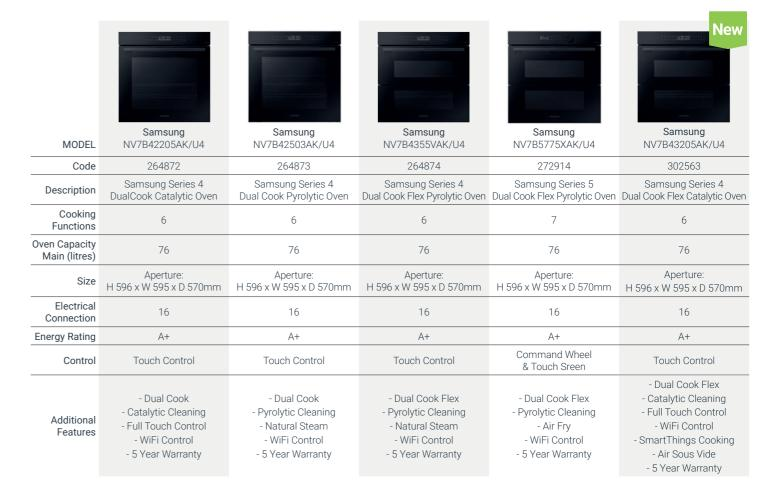
Pyrolytic cleaning

This is a self-cleaning programme that heats the oven up to 500°C whilst safely locking the door during the session. Food residue is turned to ash for you to simply wipe clean.

Self cleaning catalytic liners


The special coating on these catalyticlined cookers and ovens oxidises grease and residue when heated to 200°C, meaning you can clean as you cook.

Built In Single Ovens





Built In Single Ovens



MODEL	AEG BPK355061M	AEG BSK778380T	AEG BPK948330M	AEG BSK978330M	AEG BPK748380B
Code	285152	285160	239027	239030	239031
Description	Pyrolytic Multifunction Oven with SteamBake	Matt Black Pyrolytic Multifunction Oven with SteamCrisp	Connected Multifunction Single Oven with Pyrolytic cleaning	Connected SteamCrisp Pyrolytic single oven with Quarter steam	Multifunction Single Oven with Pyrolytic cleaning
Cooking Functions	9	18	17	19	16
Oven Capacity Main (litres)	72	71	71	71	71
Size	H 594 x W 594 x D568mm	H 594 x W 594 x D 568mm	H 590 x W 560 x D 550mm	H 590 x W 560 x D 550mm	H 590 x W 560 x D 550mm
Electrical Connection	16	16	16	16	16
Energy Rating	A+	A++	A++	A++	A++
Control	Command Wheel	Touch Control	Command Wheel	Command Wheel	Touch Control
Additional Features	- Steam Bake - Pyrolytic cleaning - Multifunction oven - Hot Air	- Matt Black Design - Steam Crisp - Pyrolytic cleaning - Food Sensor - WiFi Connected	- Connected via My AEG app - Pyrolytic cleaning - Food probe - Multifunction oven - SurroundCook function for fast and efficient cooking	- 25% steam ensures moist cooking and efficient reheating - Connected via My AEG app - Pyrolytic cleaning - Food probe	- Pyrolytic cleaning - Food probe - Multifunction oven - SurroundCook function

Built In Single Ovens

MODEL	AEG BPK748380M	AEG BSK978330B	AEG BPK948330B	AEG BPK556260B	AEG BPK556260M
Code	239036	270531	270532	270533	270538
Description	Multifunction single oven with Pyrolytic cleaning	Connected SteamCrisp Pyrolytic single oven with Quarter steam	Connected Multifunction single oven with Pyrolytic cleaning	Multifunction single oven with Pyrolytic cleaning	Multifunction single oven with Pyrolytic cleaning
Cooking Functions	16	19	17	9	8
Oven Capacity Main (litres)	71	71	71	71	71
Size	H 590 x W 560 x D 550mm	Aperture: H 567 x W 595 x D 567mm	Aperture: H 594 x W 595 x D 567mm	Aperture: H 594 x W 595 x D 567mm	Aperture: H 594 x W 595 x D 567mm
Electrical Connection	16	16	16	16	16
Energy Rating	A++	A++	A++	A+	A+
Control	Touch Control	Command wheel	Command wheel	Rotary & Touch Control	Rotary & Touch Control
Additional Features	- Pyrolytic cleaning - Food probe - Multifunction oven - SurroundCook function	- 25% steam ensures moist cooking and efficient reheating - Connected via My AEG app - Pyrolytic cleaning - Food probe	- Connected via My AEG app - Pyrolytic cleaning - Food probe - Multifunction oven - SurroundCook function for fast and efficient cooking	- Pyrolytic cleaning - Food probe - SurroundCook function for fast and efficient cooking - Steambake function for perfect baking	Pyrolytic cleaning Food probe - SurroundCook function for fast and efficient cooking Steambake function for perfect baking



Built In Single Ovens





*Based on external tests, compared to our standard hob surface without special treatment or coating.

Compact appliances

Compact ovens & microwaves

Powerful performance in a small design. This range offers the same great cooking performance and range of features as the full size equivalent.







Coffee machines

Enjoy the luxury of authentic Italian espressos and creamy cappuccinos in your own home with these stunning additions to your kitchen.

Warming drawers

The AEG Vacuum Sealer Drawer lets you apply the professional sous vide cooking method at home, perfectly sealing in flavour, moisture and nutrients. Our warming drawers will keep your dishes at the perfect temperature, ready to bring to the table.



Compact & Microwave Ovens

MODEL	Samsung NQ5B4353FBK/U4	Samsung NQ5B5763DBK/U4	Samsung MS22M8254AK/E3	NEFF C1AMG84G0B	NEFF C1AMG84N0B
Code	264875	272915	302564	285444	231416
Description	Samsung Series 4 Smart Compact Microwave oven	Samsung Series 5 Smart Compact Microwave oven	Samsung Built-In Solo Microwave	N50 Combination Microwave Oven in Graphite Grey	N50 Combination Microwave Oven
Power Levels	3	3	2	5	5
Output (watts)	1600W	1600W	850W	900W	900W
Grill Output (watts)	2600W	2600W	-	_	-
Capacity (litres)	50L	50L	22L	44L	44L
Size	Aperture: H 456 x W 595 x D 570mm	Aperture: H 456 x W 595 x D 570mm	H 446 x W 560 x D 549mm	H 454 x W 594 x 570mm Aperture: H 450-458 x W 560-568 x D 550mm	H 454 x W 594 x D 570mm Aperture: H 450-458 x W 560-568 x D 550mm
Additional Features	- Full Touch LED Display - Steam Cleaning - WiFi Control - 5 Year Warranty	- Natural Steam - Air Fry - WiFi Control - 5 Year Warranty	- Keep Warm - Quick Defrost - Eco Mode - 2 Year Warranty	- LCD Display - Control Dials & One-Touch Buttons -15 Cooking programmes	- LCD Display - Control Dials & One-Touch Buttons - 15 Cooking programmes



Compact & Microwave Ovens

AEG AEG AEG MODEL KMK768080B KMK968000M KMK768080M KMK968000B KMK565060X 239033 239034 270534 270535 Code CombiQuick Connected Connected Combination Connected Combination Combination Microwave Combination Microwave Description Combi Microwave Oven with Microwave Oven with Microwave Compact Oven Compact Oven Power Levels 30°C - 230°C 30°C - 230°C 1000W 1000W Output (watts) 1000W 1000W 1000W **Grill Output** 1900W 1900W 1900W 1900W 1900W Capacity 43L 43L 43 L 43 43 Aperture: Aperture: H 455 x W 595 x D 567mm H 455 x W 595 x D 567mm H 450 x W 560 x D 550mm H 455 x W 595 x D 567mm H 455 x W 595 x D 567mm - Combi Quick combines - 23 Cooking functions - 23 Cooking functions - 10 Cooking functions Microwave cooking with - Combi Quick combines - Combi Quick combines - Combi Quick combines traditional fan cooking to - Command wheel control Additional Microwave cooking with Microwave cooking with Microwave cooking with halve the cooking time - Connected via My AEG Features traditional fan cooking to traditional fan cooking traditional fan cooking - Connected feature lets halve the cooking time to halve the cooking time to halve the cooking time you control the oven from - 100 Auto programmes - 90 Auto programmes - Fully programmable your smartphone

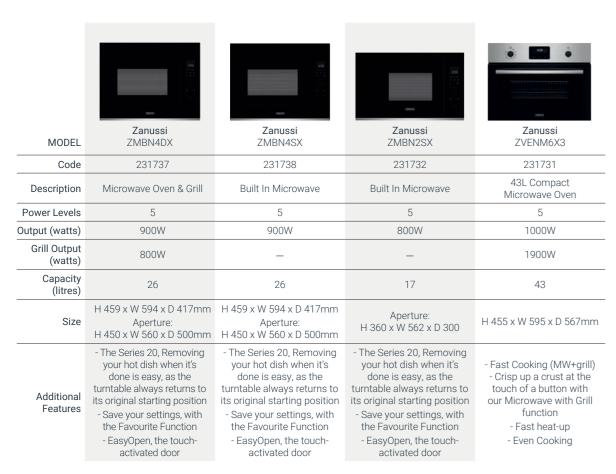
MODEL	AEG MBB1756SEM	AEG MBE2658SEM	AEG KMK365060M	AEG KMK565060B	AEG KMK768080T
Code	205997	205998	285166	285167	285159
Description	17L 800W Microwave	26L 900W Microwave	43L Convection Oven with Microwave	43L Convection Oven with Microwave	Matt Black 43L Combination Compact Oven with Microwave
Power Levels	s 5 5		_	_	_
Output (watts)	800W	900W	1000W	1000W	1000W
Grill Output (watts)	-	_	1000W	1000W	1000W
Capacity (litres)			43	43	43
Size	Aperture: H 360 x W 562 x D 300mm	Aperture: H 450 x W 562 x D 550mm	H 455 x W 595 x D 567mm	H 455 x W 595 x D 567mm	H 455 x W 595 x D 567mm
Additional Features	- Electronic, touch-activated door - Opens with just a tap	 Frequently used microwave settings can be saved and accessed quickly Once a customised programme has been set, simply activate it via the star-shaped icon 	- LED digital display - Child lock for added safety - Isofront® Plus quadruple glazed door - Fan controlled defrosting	- LED digital display - Child lock for added safety - Isofront® Plus quadruple glazed door - Fan controlled defrosting	- LED digital display - Child lock for added safety - Isofront® Plus quadruple glazed door - Fan controlled defrosting

Compact & Microwave Ovens

MODEL	AEG KMX365060B	AEG KMX365060M	Bosch CMG7241B1B	Bosch BFL523MS0B	Bosch CMA583MS0B
Code	303184	303185	303857	292117	292118
Description	Combination Microwave Compact Oven	Combination Microwave Compact Oven	Series 8 Built-in Oven Combi - Black	Series 4 Built-in Microwave	Series 4 Built-in Combination Microwave
Power Levels	-	_	5	5	5
Output (watts)	1000W	1000W	900W	800W	900W
Grill Output (watts)	1900W	1900W	-	-	_
Capacity (litres)	43	43	45	20	44
Size	H 455 x W 595 x D 567mm	H 455 x W 595 x D 567mm	H 455 x W 594 x D 564 mm	H 382 x W 594 x D 371mm	H 454 x W 594 x D 570mm
Additional Features	 - 14 Cooking functions - Combi Quick combines Microwave cooking with traditional fan cooking to halve the cooking time - 45 pre-set assisted cooking programmes 	 - 14 Cooking functions - Combi Quick combines Microwave cooking with traditional fan cooking to halve the cooking time - 45 pre-set assisted cooking programmes 	_	- AutoPilot 7: every dish is a perfect success thanks to 7 pre-set automatic programmes - Pop-out controls: for an easy to clean front - Automatic safety switch off	- Hotair: perfect results on one level thanks to optimal distribution of heat - AutoPilot 15: every dish is a perfect success thanks to 15 pre-set automatic programmes



Compact & Microwave Ovens



Built-in Double Ovens

	NEFF	NEFF	AEG	New	New
MODEL	U1ACE5HN0B	U1ACE2HG0B	DCK731110M	DCB535060M	DUB535060M
Code	178423	285447	157620	302697	302698
Description	N50 Built In Double Multifunction Oven	N50 Built-in Double Oven in Graphite Grey	Built In Double Multifunction Oven	Built In Double Multifunction Oven	Built Under Double Multifunction Oven
Cooking Functions	Main 7 Top 4	Main 5 Top 4	Main 10 Top 8	Main 10 Top 6	Main 9 Top 6
Oven Capacity (litres)	Main 71 Top 34	Main 71 Top 34	Main 68 Top 43	Main 68 Top 43	Main 45 Top 40
Size	H 888 x W 594 x D 550mm Aperture: H 875-888 x W 560 x D 550mm	erture: H 875-888 x Aperture: H 875-888 x		H 888 x W 594 x D 568mm	H 715 x W 594 x D 568mm
Under Counter			-	_	-
Electrical Connection	32	32	30	30	30
Energy Rating	A - Main / B - Top oven A - Main / B - Top Oven		A - Main / A - Top Oven	A - Main / A - Top Oven	A - Main / A - Top Oven
Control	Retractable Rotary Retractable Rotary		Touch	Rotary & Touch Control	Rotary & Touch Control
Additional Features	- CircoTherm® - EcoClean® Direct: Back, roof & sides - LCD Display - Clip Rails	- CircoTherm® - LCD-Display - EasyClean	- Heat-activated catalytic cleaning in both ovens - SurroundCook function for fast and efficient cooking - Programmable Timer	- Heat-activated catalytic cleaning in both ovens - SurroundCook function for fast and efficient cooking - LED display with touch buttons	- Air Fry - LED Timer Display - Catalytic Cleaning liners

Built-in Double Ovens

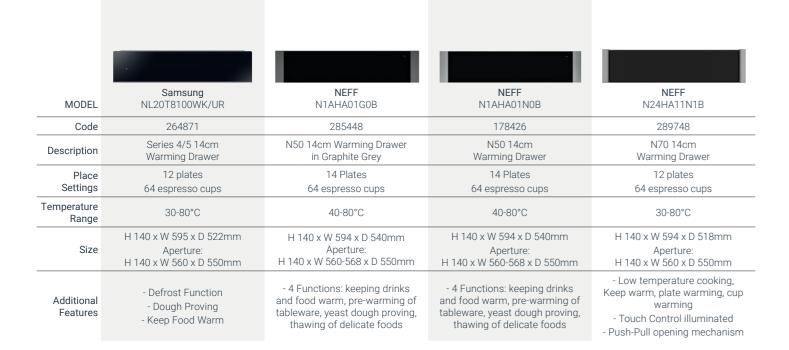
MODEL	AEG DUK731110M		Bosch MHA133BR0B					New Bosch BS533BS0B Zanussi ZKCNA7XN		
Code	157	621	292	120	3038	374	303	875	239	041
Description	Built Under Double Multifunction Oven			Electric Built-in Series 4 Built-In Juble Oven Double Oven - Black			Series 4 Built-In Double Oven		Built-In AirFry Double Oven	
Cooking Functions	Main 10	Top 7	Main 2	Top 3	Main 2	Top 3	Main 2	Top 3	Main 10	Top 6
Oven Capacity (litres)	Main 46	Top 40	Main 76	Top 34	Main 71	Top 34	Main 71	Top 34	Main 61	Top 42
Size	Aper H 720 x W 60		H 888 x W 59	4 x D 550mm	888 x 594	x 550mm	888 x 594	x 550mm	H 888 x W 59	4 x D 568mm
Under Counter	√		-		✓		٧		-	-
Electrical Connection	30		25		32	2	3	2	3)
Energy Rating	A - Main / A - Top Oven		A - Main / B	- Top oven	A - Main / B	- Top oven	A - Main / B - Top Oven		A - Main / A	- Top Oven
Control	Touch		Rotar	y dial	Retractab	le Rotary	Retractab	le Rotary	Retrac	table
Additional Features	ditional - Heat-activated catalytic		- EcoClean Direct effort thanks coating which of wall of the - Oven with 2 he 3D Hotair, H	to a special covers the rear ower oven ating methods:	_		-	-	- Air - LED Tim - Catalytic Clo	er Display



Coffee Machines



Warming Drawers



Warming Drawers

MODEL	NEFF N24HA11G1B	AEG KDK911424T	AEG KDK911424M	AEG KDE911424B
Code	289749	284570	206184	239026
Description	N70 14cm Warming Drawer - Graphite Grey	Matt Black 14cm Warming Drawer	14cm Warming Drawer	14cm Built in Warming Drawer
Place Settings	12 plates 64 espresso cups	6	6	6
Temperature Range	30-80°C	30-80°C	30-80°C	30-80°C
Size	H 140 x W 594 x D 518mm Aperture: H 140 x W 560 x D 550mm	H 139 x W 596 x D 530mm	Aperture: H 141 x W 560 x D 535mm	H 139 x W 595 x D 535mm
Additional Features	- Low temperature cooking, keep warm, plate warming, cup warming - Touch Control illuminated - Push-Pull opening mechanism	- Dough proving - Defrost gently - Pre-Warm plates, cups and glasses	- Defrost gently - Pull-out drawer and non-slip mat for additional stability - Pre-Warm plates, cups and glasses	- Pre-Warm plates, cups and glasses - Dough proving - Defrost gently

MODEL	AEG KDK912924M	New Bosch BIC7101B1B	Bosch BIC510NS0B	NEFF N34HA11G1B
Code	206183	302450	292119	289743
Description	29cm Warming Drawer	Series 8 Built-in warming drawer - Black	Series 6 14cm Warming Drawer	N70 29cm Warming Drawer - Graphite Grey
Place Settings	12	12 plates 64 Espresso Cups	14 Plates 64 espresso cups	40 plates 192 espresso cups
Temperature Range	30-80°C	30-80°C	40-80°C	30-80°C
Size	Aperture: H 295 x W 560 x D 535mm	H 140 x W 594 x D 518 mm	H 140 x W 594 x D 540mm Aperture: H 140 x W 560 x D 550mm	H 290 x W 594 x D 518mm Aperture: H 290 x W 560 x D 550mm
Additional Features	- Seamlessly integrates with the rest of your kitchen and perfectly matches your AEG oven - Pre-Warm plates, cups and glasses - Defrost gently	_	Push-pull mechanism: easy opening and closing thanks to a clever spring mechanism 4 Functions: keeping drinks and food warm, pre-warming of tableware, yeast dough proving, thawing of delicate foods	- Low temperature cooking, Keep warm, plate warming, cup warming - Touch Control illuminated - Push-Pull opening mechanism

Hobs

From gas to induction, our hobs offer their own benefits and features with various burners and cooking zone options.

Induction

Induction technology is the fastest, safest and most energy efficient way to cook on a hob, heating the pan directly with no pre-heat required.





Dual fuel

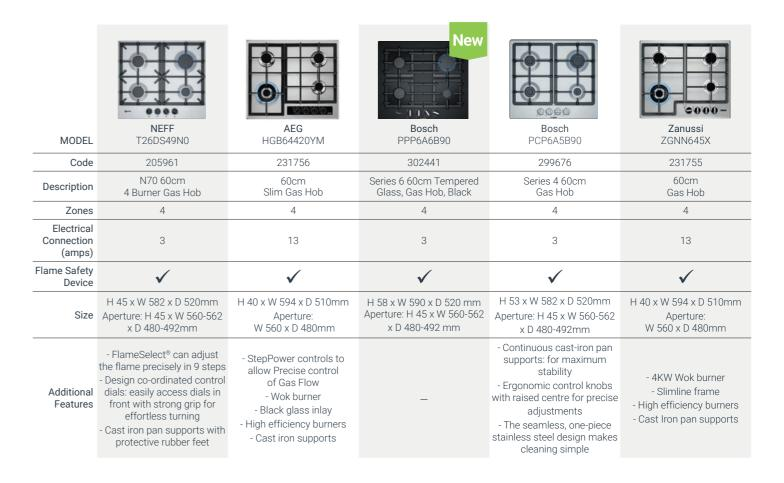
Get the best of both worlds with our dual fuel hob. Choose whether to use gas or electric to get your cooking just the way you want it.

Gas

A traditional choice that provides controlled cooking with instant heat and flexibility. All gas hobs feature flame safety devices for your peace of mind.



60cm Gas Hobs



75cm Gas Hobs

				New	New
MODEL	Samsung NA75D3030AS/EU	NEFF T27DS59N0	AEG HGB75420YM	AEG HGX75400SM	Bosch PPQ7A6B90
Code	272908	205962	231752	302695	302442
Description	Samsung 75cm Gas Hob - Stainless Steel	N70 75cm 5 Burner Gas Hob	75cm Slim Gas Hob	75cm Gas Hob	Series 6 75cm Tempered glass, Gas Hob, Black
Zones	5	5	5	5	5
Electrical Connection (amps)	13	3	13	13	3
Flame Safety Device	✓	✓	✓	✓	✓
Size	H 98 x W 750 x D 510mm Aperture: W 560-562 x D 480-490mm	H 53 x W 750 x D 520mm Aperture: H 45 x W 560-562 x D 480-492mm	H 40 x W 745 x D 510mm Aperture: W 560 x D 480mm	H 40 x W 745 x D 510mm Aperture: W 560 x D 480mm	H 58 x W 752 x D 520 mm Aperture: H 45 x W 560-562 x D 480-492 mm
Additional Features	- Triple Crown Burner for faster cooking - Wok Grate - Seamless rails to slide pots easily - Safety Shut Off	- FlameSelect® can adjust the flame precisely in 9 steps - Wok burner - Design co-ordinated control dials: easily access dials in front with strong grip for effortless turning - Cast iron pan supports with	- StepPower controls to allow Precise control of Gas Flow - Wok burner - Black glass inlay - High efficiency burners - Cast iron supports	- Speed Burners get you cooking up to 20% faster - Wok burner - Cast iron supports - Integrated ignition	_

MODEL PGQ7B5B90 HGB95522YM Code 292122 239019 Series 4 Gas Hob Description Gas Hob Zones 5 Electrical 13 Connection (amps) Flame Safety Device H 53 x W 750 x D 520mm W 857 x D 520mm Size Aperture: H 45 x W 560-562 Aperture: H 60 x W 830 x D 480mm x D 480-492mm - Wok burner: powerful - StepPower controls to cooking at up to 3.3kW allow Precise control of Continuous cast-iron pan Gas Flow Additional supports: for maximum - Wok burner Features stability - Cast iron supports - Ergonomic control knobs - Black glass inlay with raised center for precise

60cm Gas on glass Hobs

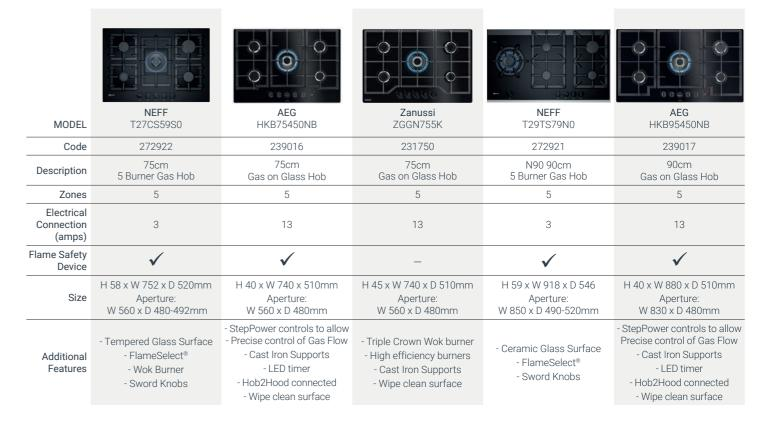
adjustments

MODEL	NEFF T26CS49S0	Samsung NA64D3000AK/U1	AEG HKB64450NB	Zanussi ZGGN645K
Code	272923	272907	239018	231753
Description	N70 60cm 4 Burner Gas Hob	Samsung 60cm Gas Hob - Black Glass	60cm Gas on Glass Hob	60cm Gas on Glass Hob
Zones	4	4	4	4
Electrical Connection (amps)	3	13	13	13
Flame Safety Device	✓	✓	✓	✓
Size	H 58 x W 590 x D 520mm Aperture: W 560 x D 480-492mm	H 98 x W 600 x D 520mm Aperture: W 560-562 x D 480-490mm	H 40 x W 590 x D 520mm Aperture: W 560 x D 480mm	H 45 x W 590 x D 510mm Aperture: W 560 x D 480mm
Additional Features	- Tempered Glass Surface - FlameSelect® - Sword Knobs	- Powerful Heat - Seamless rails to slide pots easily - Safety Shut Off - Easy Clean Grates	- StepPower controls allows Precise control of Gas Flow - Cast Iron Supports - LED timer - Hob2Hood connected - Wipe clean surface	- Triple Crown Wok burner - High efficiency burners - Cast Iron Supports - Wipe clean surface

- High efficiency burners

75cm Gas on glass Hobs

90cm	Gas	on	glass	Hobs
------	-----	----	-------	------



60cm Ceramic Hobs

MODEL	Zanussi ZHRN643K
Code	231746
Description	60cm 4 Zone Ceramic Hob
Control	Touch
Zones	4
Electrical Connection (amps)	32
Size	H 38 x W 590 x D 520mm
Additional Features	- Oval Zone - Touch Controls Falcon - Easy to Clean

60cm Induction Hobs

Samsung Samsung MODEL NZ64B4016FK/U1 NZ64B6056GK/U1 T56FHS1L0 T66FHX4L0 IPE64551FB Code 267198 272909 302446 300758 206537 N70 60cm N70 60cm Samsung 60cm Samsung 60cm 60cm Description Slim Fit Induction Hob Slim Fit Induction Hob Induction Hob Black Induction Hob Black 4 Zone Pure Induction Hob Multitouch+ Multitouch+ Illuminated controls Control Touch Touch 4 4 Zones Electrical 32 32 32 32 32 Connection (amps) H 44 x W 560 x D 490mm H 51 x W 592 x D 522 mm H 51 x W 592 x D 522 mm Size H 48 x W 590 x D 520mm H 48 x W 590 x D 520mm Aperture: H 51 x W 560-560 Aperture: H 51 x W 560-560 Aperture: W 560 x D 490mm x D 490-500 mm x D 490-500 mm - Unique Black Design - Slim Fit - Slim Fit Direct Access lets you (worktops >10mm) (worktops >10mm) adjust heat settings faster - Sliding Control - Sliding Control - MaxiSense® self-sizing - 4 Burner Additional - 4 Burner cooking zones detect the Features - Flex Zone Plus size and shape of each pan - Child Safty Lock - Child Safty Lock - Power booster - WiFi Control - WiFi Control - Bridge Function - 5 Year Warranty - 5 Year Warranty - Hob2Hood

MODEL	AEG IAE64421FB	AEG ILB64334CB	New AEG NII64G00AZ	AEG IAX64411CB	AEG IKB64401FB
Code	239015	239021	303191	303190	223853
Description	60cm Senseboil Induction Hob	60cm Plug and Play Induction Hob	60cm SaphirMatt Induction Hob	60cm SenseBoil Induction Hob	60cm 4 Zone Induction Hob
Control	Direct Touch	Direct Touch	Direct Touch	Direct Touch	Touch
Zones	4	4	4	4	4
Electrical Connection (amps)	32	13	32	32	32
Size	H 44 x W 590 x D 520mm Aperture: W 560 x D 490mm	H 44 x W 590 x D 520mm Aperture: W 560 x D 490mm	H 44 x W 610 x D 520mm Aperture: W 560 x D 490mm	H 44 x W 590 x D 520mm Aperture: W 560 x D 490mm	H 44 x W 590 x D 520mm Aperture: W 560 x D 490mm
Additional Features	- SenseBoil detects rising bubbles and automatically reduces zone to a low simmer - Touch slide controls - Bridging zone - Pause - Hob2Hood connected	- Touch controls - Zone timers - Pause - Hob2Hood connected	- SaphirMatt, up to 4 times more scratch resistant - FlexiBridge® zone - PowerBoost - Hob2Hood® connected	- SenseBoil detects rising bubbles and automatically reduces zone to a low simmer - Touch slide controls - PowerBoost - Hob2Hood® connected	- Hob2Hood - DirectAccess heat controls - Child lock - Illuminated controls - Power boost function

60cm Induction Hobs

80cm Induction Hobs

MODEL	New Bosch PIX631HC1E	Bosch PUE611BB5B	Zanussi ZITN643K	Samsung NZ85C6058FK/U1	NEFF T68FUV4L0
Code	302443	292123	231745	285172	289750
Description	60cm Series 6 Induction Hob Black	Series 4 Induction Hob - 60cm	59cm 4 Zone Induction Hob	Samsung 80cm Slim Fit Induction Hob	N90 Flex Induction Hob - 80cm
Control	Multitouch+	Touch	Touch	Touch	TwistPad
Zones	4	4	4	5	5
Electrical Connection (amps)	32	13	32	32	32
Size	H 51 x W 592 x D 522 mm Aperture: H 51 x W 560-560 x D 490- 500 mm	H 51 x W 592 x D 522mm Aperture: H 51 x W 560 x D 490-500mm	H 44 x W 590 x D 520mm Aperture: W 560 x D 490mm	H 48 x W 800 x D 520mm	H 51 x W 802 x D 522mm Aperture: H 51 x W 750 x D 490-500mm
Additional Features	- Hob2Hood - Power boost function - Highly responsive sliding controls - Count up timer	- TouchSelect: Selection of the desired cooking zone and easy setting of the desired power level - PowerBoost: up to 50% more power for faster heating on your induction hob - QuickStart: start straight away and select the desired cooking level	- Hob2Hood - Touch controls - Auto heat up	- Slim Fit (worktops >10mm) - Touch / Magnetic Knob - 5 Burner - Flex Zone Plus - Child Safty Lock - WiFi Control - 5 Year Warranty	- Twist Pad® - Our removable, magnetic control dial gives you precise and convenient control - Home Connect - monitor your hob via the App - Power Boost - An extra surge of heat when you need fast results

MODEL	New NEFF T58FHW1L0	AEG IKE85751FB	AEG IAE84421FB	AEG IKK86681FB	AEG IAE84411FB
Code	302447	270539	284572	284573	206535
Description	N70 80cm Induction Hob Black	80cm Induction Hob	80cm Induction Hob	80cm Induction Hob	80cm 4 Zone Induction Hob with SenseBoil®
Control	Multitouch+	Touch	Touch	Touch	Direct Touch
Zones	5	5	4	6	4
Electrical Connection (amps)	32	32	32	32	32
Size	H 51 x W 802 x D 522mm Aperture: H 51 x W 750 x D 490-500mm	H 44 x W 780 x D 520mm Aperture: W 750 x D 490mm	H 44 x W 780 x D 520mm	H 44 x W 780 x D 520mm	H 44 x W 750 x D 490mm Aperture: W 750 x D 490mm
Additional Features	-	- Left and Right Bridge - Hob2Hood - PowerBoost - Individual Zone Timers - Pause	- Power Boost - Direct Touch Control - Boil Sensor	-TotalFlex - Active Touch - Hob2Hood - Power Boost	- Self-sizing cooking zones - Hob2Hood - Direct access touch controls - Stop & go - Power boost - Control Position: Front Middle

80cm Induction Hobs



90cm Induction Hobs



Induction Hobs with Extractor

		New	New	New
MODEL	NEFF V56NBS1L0	Bosch PVS611B16E	AEG TCH74B01CB	NEFF V68AUX4C0
Code	302567	302565	303193	302445
Description	N50 Induction hob with integrated ventilation system	Series 4 Induction hob with integrated ventilation system 60cm surface mount without frame	70cm Induction Hob with Recirculation Extractor	N90 Induction hob with integrated ventilation system
Control	Touch	TouchSelect	Direct Touch	TwistPad Flex
Zones	4	4	4	2 flex induction cooking zones
Electrical Connection (amps)	32	32	32	32
Size	H 223 x W 592 x D 522 mm	H 223 x W 592 x D 522 mm	H 225 x W 700 x D 510mm Aperture: W 680 x D 490mm	H 223 x W 834 xD 527 mm
Additional Features	-	_	- Fits in a 60cm cabinet - Link 2 zones with the Bridge function - Automatic extraction control - Long life carbon filter - Auto pot detection	_

MODEL	AEG CCE84543FB	AEG CCE84779FBAEG	New Bosch PVS811B16E
Code	284571	267196	302566
Description	80cm Induction Hob with Recirculation Extractor	83cm Flexibridge Hob	Series 4 Induction hob with integrated ventilation system 80 cm surface mount without frame
Control	Touch	Direct Touch	TouchSelect
Zones	4	4	2 CombiZones
Electrical Connection (amps)	32	32	32
Size	H 212 x W 780 x D 520mm	H 212 x W 830 x D 515mm Aperture: W 780 x D 490mm	H 223 x W 802 x D 522 mm
Additional Features	- Hob2Hood - Boost function - 2in1 Filter Included - Combine 2 cooking zones with the Bridge function	- Extraction: Recirculation model only - 2in1 Filter included - Filter clean indicator - Double Flexibridge left and Right - Powerboost - Pause - Connected to MY AEG App.	_





We love these moments that make us realise we are at home

Our Cooktop-based Hood Control is one of these homely details that create real cooking comfort. Address different steam levels as well as your hood's light via your hob. This allows you to keep your focus on the hob while you control the hood right where the steam originates. Simply connect your oven to your registered Home Connect account.

Guided Air Technology

Equally powerful steam extraction all over the cooktop regardless of the pans or pots' location.

Models: I98WMM157B / 302456 I88WMM157B / 302457 Image for illustration purposes only

Hoods

Combi

Save space in the kitchen by installing a hob with the extractor built in.





Island

Make your island the real focus of the kitchen by complementing it with an island hood, combining the practicality of a hood with the elegant design statement of a centrepiece light.

Designer

Streamlined and elegant, a designer hood will bring a bold and unique feel to your kitchen.





Chimney

From traditional to ultra-modern styles, these designs will create a stunning statement piece in your home.

60cm Designer Hoods

13

H 375 x W 590 x D 32mm

Α

Minimum noise

- LED lighting

Size

Energy Rating

Additional Features

AEG NEFF DVE5671HR DVE5671HG DVX5661HB MODEL D65IHM1S0B 157606 285162 231782 303169 Code N50 60cm Designer Cooker Hood Matt Black 60cm Designer Glass Description 60cm Screen Hood 60cm Designer Hood Black Screen Hood 700m³/h 700m³/h 425/700m³/h intensive 575/710m3/h intensive Max. Extraction Rate **Speed Settings** 3 + intensive 3 + 2 Intensive 3 + 1 intensive 3 + 1 intensive Noise Level 58/67 dB(A) 54/73 dB(A) 54/73 dB(A) 52/66 dB(A) (ducted/recirculated) **Electrical Connection** 10 13 13 13 (amps) **Size** H 928-1198 x W 590 x D 499mm H 380 x W 598 x D 418mm H (1265-915) 380 x W 598 x D 418mm H 543 x W 598 x D 396mm **Energy Rating** Charcoal filter available as Silencetech - Charcoal and grease filter included accessory (MCFB78) Intensive speed setting - Breeze function Additional Features - Hob2Hood - Breeze function - LED lighting - Hob2Hood - LED lighting - Hob2Hood - LED lighting 90cm Designer 80cm Designer Hood Hood NEFF Zanussi Bosch MODEL DWK65DK60B ZFV916Y DWK85DK60B D95IHM1S0B 231787 Code 292125 292126 Series 2 60cm Chimney Cooker Series 2 80cm Chimney Cooker N50 90cm Designer Cooker Hood Description 60cm Designer Hood Hood - Black Hood - Black Black Max. Extraction Rate 430m³/h 365/600m3/h intensive 430m³/h 700m³/h 3 + 1 intensive **Speed Settings** 3 + 1 intensive 3 + 1 intensive 3 + intensive Noise Level 51/72 dB(A) 51/72 dB(A) 58/69 dB(A) 58/67 dB(A) (ducted/recirculated) **Electrical Connection**

13

H (1260-915) 403 x W 598 x

D 410mm

С

Charcoal filter available as

accessory (ECFB02)

- Grease filter included

- Hob2Hood

10

H 375 x W 790 x D 325mm

- Especially silent: maximum

hood performance, minimum

- Intensive speed setting:

removes strong kitchen odours quickly and effectively

90cm Designer Hoods



60cm Chimney Hoods



31 0330 123 4123 wickes.co.uk/kitchen

10

H 928-1198 x W 890 x D 499mm


B

- Intensive speed setting

- LED lighting

60cm Chimney Hoods





60cm Chimney Hoods

80cm Chimney 90cm Chimney Hoods Hoods

MODEL	Zanussi ZFT916Y	New NEFF D85IFN1S0B	Samsung NK36C5703TM/UR	NEFF D95BMP5N0B
Code	239046	302455	285237	210025
Description	60cm Chimney Cooker Hood Stainless Steel	N50 Wall-Mounted Cooker Hood	90cm Cooker Hood with Auto Connectivity	N70 90cm Chimney Cooker Hood Stainless Steel
Max. Extraction Rate	600m³/h	768 m³/h	668m³/h	427m³/h
Speed Settings	3	3-stages + intensive	4	3 + 2 intensive
Noise Level (ducted/recirculated)	68/73 dB(A)	56/68 dB (A)	72/75 dB(A)	55/66 dB(A)
Electrical Connection (amps)	10	10	13	10
Size	H 678 x W 598 x D 450mm	H 753-996 x W 790 x D 433mm	H 708 x W 898 x D 45mm	H 614-1064 x W 898 x D 500mm
Energy Rating	С	A+	А	А
Additional Features	Charcoal filter available as accessory (ECFB01) - Grease filter included - Hob2Hood	-	- Power Ventilation System - Dishwashable Aluminium Filter - Auto connectivity wirelessly	- Efficient Drive Motor - Intensive speed setting - Can be ducted or recirculated

90cm Chimney Hoods

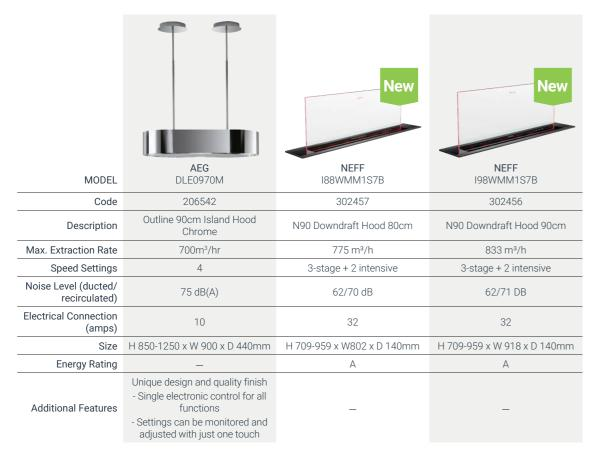
MODEL	AEG DBE5961HG	AEG DKB4950M	New Bosch DWB96BC60B	Zanussi ZFT919Y
Code	231784	157636	302452	231790
Description	90cm Chimney Hood	90cm Chimney Cooker Hood Stainless Steel	90cm Series 2 Wall-Mounted Cooker Hood Black	90cm Chimney Hood
Max. Extraction Rate	480/700m³/h intensive	603m³/h	619 m³/h	455/600m³/h intensive
Speed Settings	3 + 1 intensive	3	3	3 + 1 intensive
Noise Level (ducted/recirculated)	54/65 dB(A)	69/75 dB(A)	70/74 dB	62/68 dB(A)
Electrical Connection (amps)	13	10	13	13
Size	H (1204-759) 60 x W 898 x D 455mm	H 740-1090 x W 898 x D 500mm	H 635-935 x W 900 x D 53mm	H (1180-678) 60 x W 898 x D 450mm
Energy Rating	А	В	В	С
Additional Features	- Charcoal and grease filter included - Breeze function - Hob2Hood	- Charcoal and grease filter included - 2 x LED spotlights	-	 Charcoal filter available as accessory (ECFB01) Grease filter included Hob2Hood

90cm Chimney Hoods

Island Hoods

MODEL	Zanussi ZHC92352X	AEG DLE0431M	AEG DLE0431B	AEG DLE0630B
Code	205971	206541	206540	206539
Description	90cm Chimney Cooker Hood Stainless Steel & Glass	Moon 50cm Island Hood Chrome	Moon 50cm Island Hood Black	Gemini 66cm Island Hood Black
Max. Extraction Rate	500m³/h	350m³/hr	350m³/hr	350m³/hr
Speed Settings	3	3 + intensive	3 + intensive	3 + intensive
Noise Level (ducted/ recirculated)	69 dB(A)	70 dB(A)	70 dB(A)	70 dB(A)
Electrical Connection (amps)	3	3	3	3
Size	H 605-1020 x W 600 x D 500mm	H 850-1250 x W 500 x D 500mm	H 850-1250 x W 500 x D 500mm	H 850-1250 x W 655 x D 655mm
Energy Rating	С	-	_	_
Additional Features	Charcoal filter available as accessory (ECFB01) - 2 x LED spotlights - 2 x aluminium mesh grease filters	- Unique design and quality finish - Single electronic control for all functions - Settings can be monitored and adjusted with just one touch	Unique design and quality finish Single electronic control for all functions Settings can be monitored and adjusted with just one touch	Unique design and quality finish Single electronic control for all functions Settings can be monitored and adjusted with just one touch

Island Hoods



Canopy, Integrated & Ceiling Hoods

	NEFF	AEG	NEFF.	AEG
MODEL	D55MH56N0B	DGE5661HB	D46ED22N1B	DGE5661HM
Code	231668	285163	241268	231913
Description	N50 52cm Canopy Cooker Hood	Matt Black 54cm Canopy Hood	N50 60cm Telescopic Hood	60cm Integrated Hood
Max. Extraction Rate	650m³/h	580m³/h	400 m³/h	435/700m³/h intensive
Speed Settings	3 + intensive	3 + 1 intensive	3 + 1 intensive	3 + 1 intensive
Noise Level (ducted/ recirculated)	67 dB(A) / 74 dB(A)	67/74 dB(A)	62/69 dB(A)	67/74 dB(A)
Electrical Connection (amps)	3	13	10	13
Size	H 418 x W 520 x D 300mm	H 331 x W 540 x D 300mm	H 203 x W 598 x D 290mm	H 331 x W 540 x D 300mm
Energy Rating	D	А	А	А
Additional Features	- Designed to fit neatly under an overhead unit or cabinet - 2 LED Lights - Washable metal grease filters	- Hob2Hood - LED lighting	- Automatic intensive revert (6mins) - Automatic after running (10 minutes) - 2 metal grease filter cassettes	- Charcoal and grease filter included - Hob2Hood - Remote control included



Canopy, Integrated & Ceiling Hoods



	NEFF	AEG	AEG	New
MODEL	I95CAQ6N0B	DPB3932S	DDE5980G	GDG969AB
Code	205966	206234	157646	303168
Description	N50 90cm Ceiling Cooker Hood with Home Connect	90cm Telescopic Cooker Hood	90cm Downdraft Cooker Hood	90cm AutoSense Canopy Hood
Max. Extraction Rate	798m³/h	370m³/h	350/700m³/h intensive	400/680m ³ /h intensive
Speed Settings	3 + 2 intensive	3	3 + 2 Intensive	3 + 1 intensive
Noise Level (ducted/ recirculated)	56 dB	68/69 dB(A)	40/54 dB(A)	54 dB(A)
Electrical Connection (amps)	13	10	10	13
Size	H 300 x W 900 x D 500mm	H 179 x W 900 x D 284mm	H 407 x W 880 x D 95mm	H 459 x W 772 x D 300mm
Energy Rating	А	С	А	A++
Additional Features	- Home Connect - Hob-Hood Control with WiFi enabled hob T68TS6RN0 - softLight Dimmer Function - 2 metal grease filter cassettes and easy to clean inner frame	Discreet hood only visible when in use Pull out smoothly to activate, push back into place when idle Charcoal filter included	- Breeze function - Silent tech - Charcoal and grease filter included	- AutoSense detects steam, grease and odours and adjusts automatically - Perfect Illumination lighting - SilenceTech - Breeze function

Canopy, Integrated & Ceiling Hoods

	New		
MODEL	AEG GDE689HM	AEG GDP869PB	
Code	303146	303148	
Description	90cm Integrated Hood	90cm Pull Out Hood	
Max. Extraction Rate	445/775m³/h intensive	400/650m ³ /h intensive	
Speed Settings	3 + 1 intensive	3 + 1 intensive	
Noise Level (ducted/ recirculated)	57/60 dB(A)	55 dB(A)	
Electrical Connection (amps)	13	_	
Size	H 330 x W 900 x D 308mm	H 395 x W 898 x D 304mm	
Energy Rating	А	А	
Additional Features	- Hob2Hood® - LED strip lighting - Filter cleaning notification	- Perfect Illumination lighting - SilenceTech - Breeze function - Hob2Hood®	

Extras

	NEFF.	NEFF.	NEFF	NEFF	NEFF.
MODEL	Z51AII1X6	Z51ITI1X4	Z52JCC1N6	Z811DU0	Z51AIV1X6
Code	250166	263628	231413	231670	256914
Description	CleanAir Plus Anti- Pollen Recirculation kit for D65IHM1S0B & D95IHM1S0B – with chimney installation	Cleanair recirculation Kit for D46ED22N1B 241268	Clean Air Plus, Anti pollen recirculation module for 195CAQ6N0B	Fully ducted starter kit for Venting model T58TL6EN2	CleanAir Plus Anti-Pollen Recirculation kit for 157606 D65IHM1S0B & 157607 D95IHM1S0B - to be used in a 'CHIMLESS' Installation
Additional Features	- >90% odour reduction - Noise reduction up to 5dB - >99% of pollen is neutralised - Anti-fish functionality - Lifetime minimum 12 months - Improved performance up to 100m³h	- Anti-fish functionality - Noise reduction and improved air extraction	- Odour reduction >90% - Anti-fish functionality - Noise reduction up to 5 dB	- 1 x set of Acoustic Filters for reduced noise levels - Suitable for NEFF venting hobs	- >90% odour reduction - Noise reduction up to 5dB - >99% of pollen is neutralised

SAMSUNG

Master two dishes at once and save over 25% on your energy



With a hinged Flexible Door, you can access the whole oven or just the top half without losing heat from the bottom and ruining your meal. Dual Cook technology allows you to heat up only the top half, so you can save over 25% on energy and pre-heat up to 52% faster¹.



264874 - Samsung NV7B4355VAK/U4 A+ Series 4 Dual Cook Flex Smart Oven - Black Glass

¹25.3% energy savings and 52% faster pre-heating based on using only the top half of the oven. Internal testing on Series 5 NV7B5675LAK, upper vs. whole compartment for small cake baking at convection 165°C (IEC-60350)

Dual Cook Flex™







American Style Fridge Freezer with Beverage Center™

Enjoy fast and easy access to refreshingly cold and flavored water. The Beverage Center™ inside the fridge is easy to access, but less likely to get contaminated. It has a

dishwasher safe and BPA free 1.4L Autofill Pitcher for purified water, which can be infused with fruits or herbs, so it's always ready to drink.

302619 - Samsung RH69DG893ES9EU American Style Fridge Freezer with Beverage CENTER TM - Silver

Save over £1271 with top energy rated laundry appliances

Wash and dry your laundry effectively at cooler temperatures with an A rated Samsung Washing Machine and an A+++ Heat Pump Tumble Dryer and save over £1271 on your energy².

303638 - Samsung Series 6 WW11DG6B85LBU1 6 Smart 11KG Washing Machine with Autodose 303639 - Samsung Series 7 DV90T6240LB/S1 Smart 9KG Heat Pump Tumble Dryer



²£1271.13 saving based on 5 year running costs of Samsung A rated Washing Machines (£80.39 saving) compared to the average energy use of other manufacturer D rated washing machines (most purchased energy rating 2023, GFK), using 284 cycles/yr on an eco 40-60 program and Samsung A+++ Heat Pump Tumble Dryers (£1190.74 saving) versus the average energy usage of condenser tumble dryers, completing 260 cycles per year (Based on the EU Energy Label Standard). Comparison made against appliances sold in major UK retailers as of 21/09/23 as determined by Youreko, using an average 27.35p tariff.

Dishwashers

Slimline 45cm

If you need to save space in your kitchen, the slimline is perfect – and you won't lose any of the functionality or energy efficiency of a 60cm.





Standard 60cm

These dishwashers are ideal for a larger capacity.

They have flexible racking and a number of specialist programmes that deliver great results.

45cm Dishwashers

MODEL	Samsung DW50DG430B00EU	NEFF S875HKX21G	AEG FSE73507P	Bosch SPV2HKX42G	Zanussi ZSLN1211
Code	302618	302573	231726	302569	231728
Description	Samsung Series 5 45cm Integrated Dishwasher with Auto Door	N50 45cm Fully-Integrated Dishwasher Variable Hinge	45cm Slimline Dishwasher with cutlery drawer	Series 2 45cm Fully-integrated dishwasher	45cm Slimline Integrated Dishwasher
Programmes	6	7	7	5	5
Place Settings	9	10	10	10	9
Water Consumption	9L	8.9L	9.9L	8.9L	9.9L
Noise Level (dBA)	44	44	44	46	49
Energy Efficiency	D	Е	D	Е	F
Size	H 815 x W 450 x 550mm	H 815 x W 448 x D 550mm	H 818 x W 446 x D 550mm Aperture: H 880 x W 450 x D 550mm	H 815 x W 448 x D 550mm	H 818 x W 446 x D 550mm Aperture: H 880 x W 450 x D 550mm
Additional Features	- Auto Open door - Express Wash (60 mins) -Info Light - Flexible Interior Space - Self Clean Wash - Delay start -Child lock - Fixed hinge - 2 Year Warranty	_	- Clean utensils of all shapes & Description of the customizable MaxiFlex drawer - Beam on floor projects a red light onto the floor while the cycle is still in progress - Even closely stacked or larger dishes receive deep cleaning with SatelliteClean® - Tailor your dishwashing cycle effortlessly with QuickSelect - QuickLift adjust the basket height even when fully loaded - PerfectFit sliding hinge system		- AirDry dishwasher automatically opens the door in the final part of the cycle, letting fresh air inside – performing three times better than our closed-door systems. Automatic drying, with no extra effort from you - Every dish clean thanks to dual spray arms - Quick cycle - Rinse & hold -PerfectFit sliding hinge system

60cm Dishwashers

MODEL	Samsung DW60CG550B00EU	Samsung DW60BG830I00EU	NEFF S187ZCX03G	New NEFF S155ECX07G	NEFF S175HTX06G
Code	302617	285185	302572	302571	302570
Description	Series 7 Integrated Dishwasher with Auto Door & InfoLight	Series 11 60cm Integrated Dishwasher with Water Jet Clean	N70 60cm Fully-integrated dishwasher	N50 60cm Fully-integrated dishwasher	N50 60cm Fully- Integrated Dishwasher Variable Hinge
Programmes	7	9	7	7	6
Place Settings	14	14	14	14	13
Water Consumption	10.5L	8L	9L	9L	9L
Noise Level (dBA)	44	40 / 38 (with Quiet Wash)	40	40	46
Energy Efficiency	D	В	В	С	D
Size	H 815 x W 595 x D 550mm	H 815 x W 595 x D 552mm	H 815 x W 598 x D 550mm	H 815 x W 598 x D 550mm	H 815 x W 598 x D 550mm
Additional Features	- Auto Open door - Express Wash (60 mins) -Info Light - Flexible Interior Space - Self Clean Wash - Delay start -Child lock - Fixed hinge - 2 Year Warranty	- Sliding Hinge - Water Jet Clean - Cutlery Tray - Autodoor with Info Light - Express Wash (60mins) - Eco Wash - Quiet Wash - Delicate Wash - Flexible Interior Space - SmartThings Enabled	_	_	_



AEG ComfortLift Dishwashers

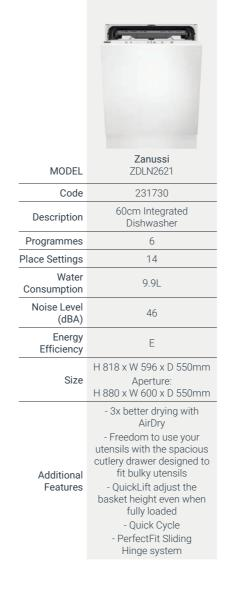
The ComfortLift feature allows you take the strain off your back. The bottom basket slides out and can be lifted with one click to a comfortable height to make loading and unloading easier.

60cm Dishwashers

MODEL	AEG FSK73917Z	AEG FSE84607P	AEG FSE74747P	AEG FSK83828P	New AEG FSK32610Z
Code	205977	239024	267197	239022	302701
Description	60cm Dishwasher	60cm Dishwasher	60cm Dishwasher	60cm Dishwasher	60cm AirDry Dishwasher
Programmes	7	7	7	_	5
Place Settings	14	13	15	14	13
Water Consumption	10.5L	10.5L	11L	11L	9.9L
Noise Level (dBA)	44	44	44	44	49
Energy Efficiency	D	С	С	D	Е
Size	H 818 x W 596 x D 550mm Aperture: H 880 x W 600 x D 550mm	H (min/max) 820/900 x W 600 x D 570mm	H 818 x W 596 x D 550mm	H 818 x W 596 x D 550mm	H 818 x W 596 x D 550mm Aperture: H 820-900 x W 600 x D 550mm
Additional Features	- Tailor your dishwashing cycle effortlessly with QuickSelect - GlassCare system securely holds stem glasses - Beam on floor projects a red light onto the floor while the cycle is still in progress - AirDry delivers up to 3x better drying performance when compared to closed-door systems PerfectFit Sliding Hinge system	- SprayZone intensively cleans dishes within the dedicated zone, removing even stubborn residue - Even closely stacked or larger dishes receive deep cleaning with SatelliteClean® - Tailor your dishwashing cycle effortlessly with QuickSelect - Beam on floor projects a red light onto the floor while the cycle is still in progress - QuickLift adjust the basket height even when fully loaded - 3 x better drying, with AirDry - PerfectFit Sliding Hinge system	- GlassCare system protects fragile glassware in both the upper & protects fragile glassware in both the upper & protects fragile glassware in both the upper & protects fragile glassware and protects fragile glassware. - Clean utensils of all shapes & protects with the customizable MaxiFlex drawer. - Even closely stacked or larger dishes receive deep cleaning with SatelliteClean. - Tailor your dishwashing cycle effortlessly with QuickSelect. - Beam on floor projects a red light onto the floor while the cycle is still in progress - QuickLift adjust the basket height even when fully loaded. - 3 x better drying, with AirDry. - PerfectFit Sliding Hinge system.	- ComfortLift for easy loading and unloading - QuickSelect offers optimal control over the dishwasher - Experience impeccable dishwashing with SatelliteClean®. This spray arm has three-times better coverage than the standard	- 3x better drying performance with AirDry - Quick Cycle - PerfectFit Sliding Hinge system

60cm Dishwashers







Laundry

Integrated washing machines

We have a wide selection of integrated washing machines to suit your needs.





Washer dryers

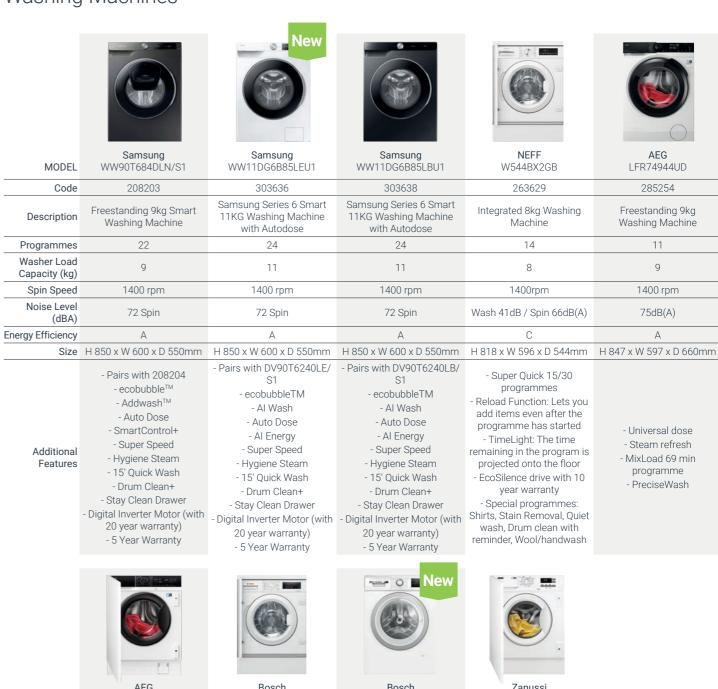
These space-saving models are a standard built-in size, but they can still wash large loads and dry items up to 4kg.

Freestanding washing machines

Freestanding washing machines can give you design flexibility whilst increasing load capacity.



Washing Machines



	MODEL	AEG LF7C8636BI	Bosch WIW28302GB	Bosch WAN28259GB	Zanussi Z712W43BI
AEG COL SON	Code	205988	292133	302707	205992
Total State	Description	Integrated 8kg Washing Machine	Series 6 Integrated 8kg Washing Machine	Series 4 Washing machine, front loader 9 kg 1400 rpm	Integrated 7kg Washing Machine
	Programmes	15	14	14	15
	Washer Load Capacity (kg)	8	8	9	7
	Spin Speed	1600rpm	1400rpm	1400rpm	1200rpm
	Noise Level (dBA)	70	66	72	52
	Energy Efficiency	В	С	А	D
	Size	H 819 x W 596 x D 540mm	H 819 x W 596 x D 544mm	H 845 x W 598 x D 590 mm	H 820 x W 596 x D 540mm
	Additional Features	- ProSteam - Wool plus programme - Aqua Control - Child safety lock	- ActiveWater Plus: For highly efficient use of water even with smaller loads thanks to automatic load detection - AllergyPlus: developed for allergy sufferers and people with sensitive skin	_	- Autoadjust weighs the load and adjusts the cycle time, water and energy accordingly - Flexitime allows you to adjust the length of a full cycle, so it's ready when you are

Tumble Dryers



Washer Dryers



- Heat pump

Washer Dryers



Accessories



0330 123 4123 wickes.co.uk/kitchen

consumption

Cooling

Our wide range of cooling appliances includes different designs, benefits and features by market-leading brands Samsung, Bosch, NEFF, AEG, Electrolux, Zanussi and CDA.



Fridges

Our fridges can be integrated, which is ideal for smaller kitchens. These products have a variety of capacities to suit any kitchen size.

Freezers

We have a range of frost-free freezers, which will ensure that the appliances are as efficient as possible.





Fridge Freezers

Choose a 50:50 or 70:30 split to suit your family's lifestyle requirements. If you have a large family or entertain regularly, there's also the option of one of our freestanding American fridge freezers.

Wine coolers

Wine coolers are stylish and can be easily integrated under your work surface or within a kitchen island. Optimum storage ensures your wine tastes better for longer by protecting it from heat, light and humidity.

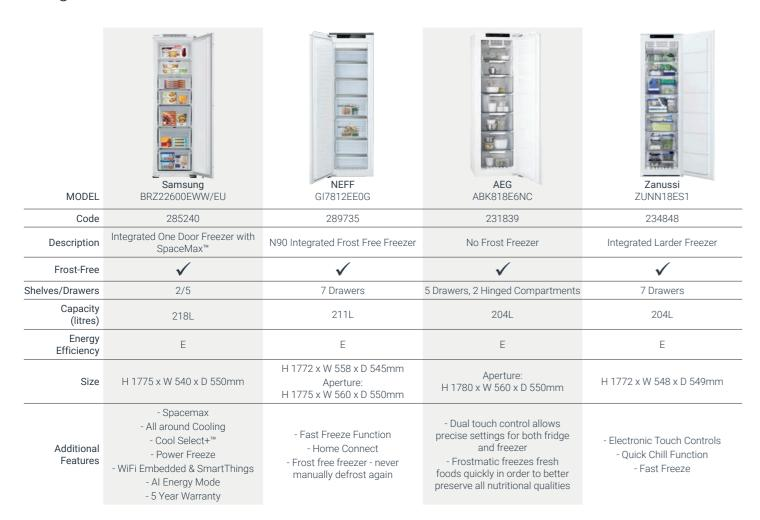


Integrated Fridges



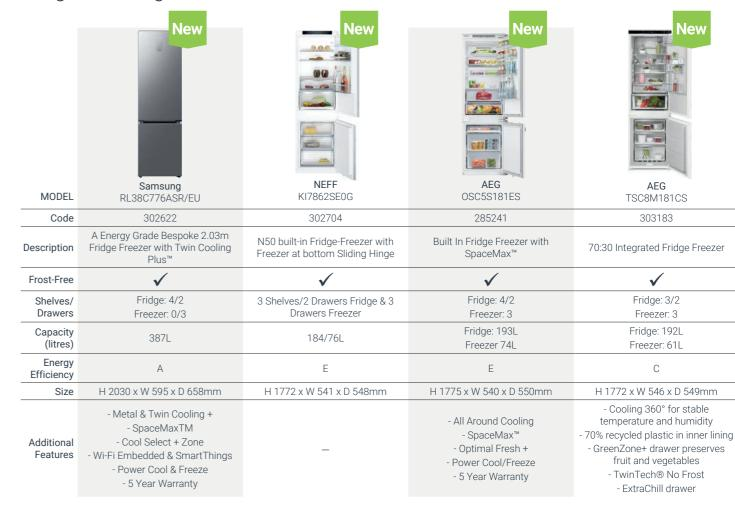


Integrated Freezers



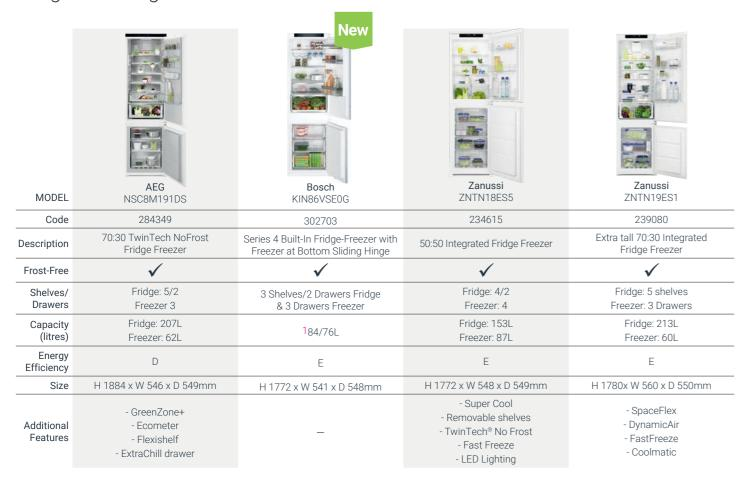


Integrated Fridge Freezers



	Y			
MODEL	AEG OSC6T185ES	AEG OSC6N181ES	AEG SCE819E5TS	AEG NSC7G181DS
Code	234612	284346	284347	284348
Description	50:50 Integrated Fridge Freezer	70:30 NoFrost Fridge Freezer	70:30 TwinTech NoFrost Fridge Freezer	70:30 TwinTech NoFrost Fridge Freezer
Frost-Free	✓	\checkmark	\checkmark	\checkmark
Shelves/ Drawers	Fridge: 3/2 Freezer: 4	Fridge: 5/2 Freezer: 3	Fridge: 5/1 Freezer: 3	Fridge: 5/1 Freezer: 3
Capacity (litres)	Fridge: 152L Freezer: 87L	Fridge: 195L Freezer: 62L	Fridge: 208L Freezer: 61L	Fridge: 194L Freezer: 62L
Energy Efficiency	Е	Е	Е	D
Size	H 1772 x W 546 x D 549mm	H 1780 x W 546 x D 549mm	H 1884 x W 546 x D 549mm	H 1780 x W 546 x D 549mm
Additional Features	- TwinTech® No Frost - DynamicAir - Touch electronic controls - FlexiShelf	- TwinTech® No Frost - Internal Electronic Control - Frostmatic - LED lighting	- TwinTech® No Frost - MultiSpace - DynamicAir - CustomFlex®	- GreenZone - TwinTech® No Frost Plus - DynamicAir - Touch Control with Ecometer

Integrated Fridge Freezers



Freestanding Fridge Freezers



Freestanding Fridge Freezers





Freestanding Fridge Freezers



Wine Coolers

MODEL	CDA FWC153SS	CDA FWC304SS/3	CDA FWC304BL/3	CDA FWC604SS/3
Code	149392	148784	161384	161385
Description	150mm Wine Cooler Stainless, Steel	300mm Wine Cooler Stainless, Steel	300mm Wine Cooler, Black	600mm Wine Cooler, Stainless Steel
Storage capacity (no of 75cl bottles)	7	20	20	45
Temperature range	5 - 20°C	5 - 20°C	5 - 20°C	5 - 20°C
Electronic temperature control	✓	✓	✓	✓
Touch control	\checkmark	\checkmark	\checkmark	\checkmark
Energy Efficiency	G	G	G	G
Noise (dBA)	40	40	40	40
Dimensions	H 820-890 x W 148 x D 525mm	H 820-890 x W 295 x D 570mm	H 820-890 x W 295 x D 570mm	H 820-890 x W 595 x D 570mm
Additional features	Includes: temperature alarm, humidity control, UV glass protection and LED interior lighting	Includes: temperature alarm, humidity control, UV glass protection and LED interior lighting	Includes: temperature alarm, humidity control, UV glass protection and LED interior lighting	Includes: temperature alarm, humidity control, UV glass protection and LED interior lighting

MODEL	CDA FWC604BL/3	AEG KWK884520T	AEG KWK884520M
Code	178452	302696	231725
Description	600mm Wine Cooler, Black	45cm Integrated Matt Black Wine Cellar	45cm Tall Integrated Wine Cooler
Storage capacity (no of 75cl bottles)	45	18	18
Temperature range	5 - 20°C	5 - 20°C	5 - 20°C
Electronic temperature control	✓	✓	✓
Touch control	✓	✓	✓
Energy Efficiency	G	F	F
Noise (dBA)	40	39	39
Dimensions	H 820-890 x W 595 x D 570mm	H 455 x W 596 x D 566mm	H 450 x W 560 x D 550mm
Additional features	Includes: temperature alarm, humidity control, UV glass protection and LED interior lighting	- Flexible storage for a range of bottles sizes and shapes - UV resistant glass door - Touch to open - Aligns with other AEG Matt Black appliances	Includes: temperature alarm, humidity control, UV glass protection and LED interior lighting

Take your kitchen to the next level

Find out more about some of the latest technology in our appliances to help make your life easier in the kitchen, providing great results and saving energy.



Steam cooking

Adding steam creates a more intense heat and humidity to keep your food moist on the inside and crispy on the outside. Perfect for baking and roasts.

Available across AEG, Samsung and NEFF.

Pyrolytic cleaning

Save yourself time with a self cleaning oven. Pyrolytic technology allows the oven to reach up to 500°C, turning dirt and grease to ash. This effortless cleaning is perfect for busy homes.

Available across AEG, Samsung, NEFF, Bosch and Zanussi.





Sense Boil

No more boiling over saucepans. A sensor on the hob detects rising bubbles and automatically adjusts the temperature settings, reducing it to a controlled simmer.

SenseBoil is available on selected AEG and Zanussi hobs.

Steam Clean

Be kinder to your clothes that don't need a full wash, instead give them a steam refresh. This refreshes odours and reduces wrinkles, including delicates, in just 25 minutes. It also uses just 2L of water, compared to some cycles that can use up to 150L.

Available on selected AEG.





Fresher food

With precise temperature controls and two separate air flows being circulated around the fridge and freezer, your food can stay fresher for longer without drying out, helping to minimise your food waste.

Available across AEG, Samsung and Zanussi.

Air dry

Let your dishwasher dry your dishes in the most natural and energy efficient way. During the final stage of the cycle the door automatically opens a small amount, letting the steam out and allowing for air to circulate so that everything dries perfectly.

Available across AEG, Samsung, NEFF and Zanussi.



Rangemaster



Rangemaster is Britain's best lovedrange cooker brand, synonymous withdesign, innovation, performance, quality and reliability - making it the design-conscious consumer's brand of choice.



Why choose a Rangemaster?

1. Style and choice.

We offer a wide range of styles, sizes and fuel types, making it easy for you to find the perfect Rangemaster for your kitchen.

2. The right ingredients

It can take weeks to carefully craft a Rangemaster. The highest gauge steel is pressed, cut, washed, polished, and finally enamelled with endurance finish. The frame is triple folded, creating a unique encasement for some of the highest quality components you'll find.

3. When it comes to cooking, experience matters.

There's over 185 years of manufacturing excellence at our factory in Royal Leamington Spa. Generations of local families have all played their part in making Rangemaster the success it is today.

Rangemaster Range Cookers

Infusion











Infusion 90 Infusion 100 Infusion 110 Fuel Type Electric Dual Fuel Electric **Dual Fuel** Electric Hob Induction Gas Induction Cast iron pan supports Number of hob zones/gas 5 5 5 6 5 5 Multizone (2 ceramic zones and flat griddle) Optional extra Optional extra Wok cradle -Cast aluminium griddle ✓ Teppanyaki griddle Available Available Available LPG conversion kits (hob) Traditional grill pan ✓ ✓ Glide out grill™ ✓ ✓ Deluxe glide out grill ✓ **√** Dual circuit variable grill 2/3/6 button timer/ programmable feature ✓ ✓ 79 79 79 79 79 LH Oven Capacity 67 67 79 79 RH Oven Capacity 82 LH Oven Function Fanned Fanned RH Oven Function Handy rack Telescopic shelf LH oven LH oven LH oven LH & RH LH & RH 4th cavity Storage Drawer AA A/A A/A Energy rating AA

Professional FX/FXP















rry	Black

Fuel Type	Electric	Dual Fuel	Dual Fuel
Hob	Induction	Gas	Gas
Cast iron pan supports	-	✓	✓
Number of hob zones/gas burners	5	5	5
Multizone (2 ceramic zones and flat griddle)	-	-	-
Wok cradle	-	✓	✓
Cast aluminium griddle	-	-	-
Teppanyaki griddle	-	✓	✓
LPG conversion kits (hob)	-	Available	Available
Grilling Functions	✓	✓	✓
Glide out grill™	-	-	-
Deluxe glide out grill	-	-	-
Dual circuit variable grill	-	-	-
2/3/6 button timer/programmable feature	✓	✓	✓
Single Oven Capacity	114	114	114
Half Oven Capacity (in divided mode)	49	49	49
Single Oven Function	Multif	unction	Multifunction
Half Oven Function	Multif	unction	Multifunction
Handy rack	-	-	-
Telescopic shelf	-	-	-
Pyrolytic liners	-	-	✓
Enamelled liners	✓	✓	-
3rd cavity	Storage	Drawer	Storage Drawer
Energy rating	AA	AA	AA

Professional FX 90 Professional FXP 90

59

*This guarantee does not affect your statutory rights.

Rangemaster Range Cookers

Classic





	Class	sic 90	Class	ic 100	Class	ic 110
Fuel Type	Electric	Dual Fuel / Gas	Electric	Dual Fuel / Gas	Electric	Dual Fuel / Gas
Hob	Induction	Gas	Induction	Gas	Induction	Gas
Cast iron pan supports	-	✓	-	✓	-	✓
Number of hob zones/gas burners	5	5	5	5	5/6	6
Multizone (2 ceramic zones and flat griddle)	-	-	-	-	-	-
Wok cradle	-	Optional extra	-	Optional extra	-	Optional extra
Cast aluminium griddle	-	✓	-	✓	-	✓
Teppanyaki griddle	-	Optional	-	Optional	-	Optional extra
LPG conversion kits (hob)	-	Available	-	Available	-	Available
Traditional grill pan	-	-	-	-	-	-
Glide out grill™	✓	✓	✓	✓	✓	✓
Deluxe glide out grill	-	-	-	-	-	-
Dual circuit variable grill	✓	✓	✓	✓	✓	✓
2/3/6 button timer/ programmable feature	✓	✓	✓	✓	✓	✓
LH Oven Capacity	79	79/86	79	79/86	79	79/86
RH Oven Capacity	67	67	82	82	79	79/86
LH Oven Function	Fanned	Electric / Gas	Fanned / Electric	Electric / Gas	Electric	Electric / Gas
RH Oven Function	Far	nned	Fanned / Electric	Fanned / Gas	Fanned	Fanned / Gas
Handy rack	✓	✓	✓	✓	✓	✓
Telescopic shelf	-	-	-	-	-	-
Catalytic liners	LH Oven	LH Oven	LH Oven	LH Oven	LH & RH	LH & RH
Enamelled liners	RH Oven	RH Oven	RH Oven	RH Oven	-	-
4th cavity	-		-	-	Storage	Drawer
Energy rating	A/A	A/A - A+/A	A/A	A/A - A+/A	A/A	A/A+

Professional+







	Profess	ional+ 90	Professional+ 100		Professional+ 110	
Fuel Type	Electric	Dual Fuel / Gas	Electric	Dual Fuel / Gas	Electric	Dual Fuel / Gas
Hob	Induction	Gas	Induction	Gas	Induction	Gas
Cast iron pan supports	-	✓	-	✓	-	✓
Number of hob zones/gas burners	5	5	5	5	5/6	6
Multizone (2 ceramic zones and flat griddle)	-	-	-	-	-	-
Wok cradle	-	Optional extra	-	Optional extra	-	Optional extra
Cast aluminium griddle	-	✓	-	✓	-	✓
Teppanyaki griddle	-	Optional extra	-	Optional extra	-	Optional extra
LPG conversion kits (hob)	-	Available	-	Available	-	Available
Traditional grill pan	-	-	-	-	-	-
Glide out grill™	✓	✓	✓	✓	✓	✓
Deluxe glide out grill	-	-	-	-	-	-
Dual circuit variable grill	✓	✓	✓	✓	✓	✓
2/3/6 button timer/ programmable feature	✓	✓	✓	✓	✓	✓
LH Oven Capacity	79	79/86	79	79/86	79	79/86
RH Oven Capacity	67	67	82	82	79	79/86
LH Oven Function	Fanned	Fanned / Gas	Fanned	Fanned / Gas	Electric	Electric / Gas
RH Oven Function	Far	nned	Far	ned	Fanned	Fanned / Gas
Handy rack	✓	✓	✓	✓	✓	✓
Telescopic shelf	-	-	-	-	-	-
Catalytic liners	LH Oven	LH Oven	LH Oven	LH Oven	LH & RH	LH & RH
Enamelled liners	RH Oven	RH Oven	RH Oven	RH Oven	-	-
4th cavity	-	-	-	-	Storage	Drawer
Energy rating	A/A	A/A - A+/A	A/A	A/A - A+/A	A/A	A/A - A+/A+

Rangemaster Range Cookers

Classic Deluxe











Energy rating

Classic Deluxe 90 Classic Deluxe 100 Classic Deluxe 110 Fuel Type Electric Dual Fuel Electric Dual Fuel Electric Hob Gas Induction Gas Induction Induction Gas Cast iron pan supports \checkmark Number of hob zones/ gas burners 5/6 7 5 5 Multizone (2 ceramic zones and flat griddle) ✓ Wok cradle Cast aluminium griddle Available Available Available \checkmark \checkmark \checkmark \checkmark \checkmark \checkmark \checkmark \checkmark LH Oven Capacity 79 79 79 79 79 RH Oven Capacity 82 79 79 LH Oven Function Multifunction Multifunction Multifunction RH Oven Function Handy rack Telescopic shelf Catalytic liners LH oven LH & RH LH & RH LH oven LH oven LH oven Enamelled liners RH Oven RH Oven RH Oven RH Oven 4th cavity **Proving Drawer**

A/A

A/A

A/A

A/A

A/A

A/A

63

Professional Deluxe





	Pro De	luxe 90	Pro Del	uxe 100	Pro Deluxe 110	
Fuel Type	Electric	Dual Fuel	Dual	Fuel	Electric	Dual Fuel
Hob	Induction	Induction	G	as	Induction	Gas
Cast iron pan supports	-	✓	-	✓	-	✓
Number of hob zones/gas burners	5	5	5	5	5	7
Multizone (2 ceramic zones and flat griddle)	-	-	-	-	-	-
Wok cradle	-	✓	-	✓	-	✓
Cast aluminium griddle	-	✓	-	✓	-	✓
Teppanyaki griddle	-	Optional extra	-	Optional extra	-	Optional extra
LPG conversion kits (hob)	-	Available	-	Available	-	Available
Traditional grill pan	-	-	-	-	-	-
Glide out grill™	-	-	-	-	-	-
Deluxe glide out grill	✓	✓	✓	✓	✓	✓
Dual circuit variable grill	✓	✓	✓	✓	✓	✓
2/3/6 button timer/ programmable feature	✓	✓	✓	✓	✓	✓
LH Oven Capacity	79	79	79	79	79	79
RH Oven Capacity	67	67	82	82	79	79
LH Oven Function	Multifu	unction	Multifu	ınction	Multifunction	
RH Oven Function	Fan	ned	Fan	ned	Fan	ned
Handy rack	✓	✓	✓	✓	✓	✓
Telescopic shelf	-	-	-	-	-	-
Catalytic liners	LH Oven	LH Oven	LH Oven	LH Oven	LH & RH	LH & RH
Enamelled liners	RH Oven	RH Oven	RH Oven	RH Oven	-	-
4th cavity	-	-	-	-	Proving Drawer	
Energy rating	A/A	A/A	AA	AA	A/A	A/A

*This guarantee does not affect your statutory rights.

Rangemaster Range Cookers

Kitchener





	Kitchener 90	Kitchener 100	Kitchener 110	
Fuel Type	Dual Fuel	Dual Fuel	Dual Fuel	
Hob	Gas	Gas	Gas	
Cast iron pan supports	✓	✓	✓	
Number of hob zones/gas burners	5	5	6	
Multizone (2 ceramic zones and flat griddle)	-	-	-	
Wok cradle				
ast aluminium griddle Optional extra		Optional extra	Optional extra	
Teppanyaki griddle				
LPG conversion kits (hob)	Available	Available	Available	
Traditional grill pan	✓	✓	✓	
Glide out grill™	✓	✓	✓	
Deluxe glide out grill	-	-	-	
Dual circuit variable grill	✓	✓	✓	
2/3/6 button timer/ programmable feature	✓	✓	✓	
LH Oven Capacity	79/86	79/86	79/86	
RH Oven Capacity	67	82	79	
LH Oven Function	Fanned	Fanned	Fanned	
RH Oven Function	Fanned	Fanned	Fanned	
Handy rack	✓	✓	✓	
Telescopic shelf	-	-	-	
Catalytic liners	LH oven	LH oven	LH & RH	
Enamelled liners	RH oven	RH oven	-	
4th cavity	-	-	Storage Drawer	
Energy rating	A/A	A/A	A/A	

Elise



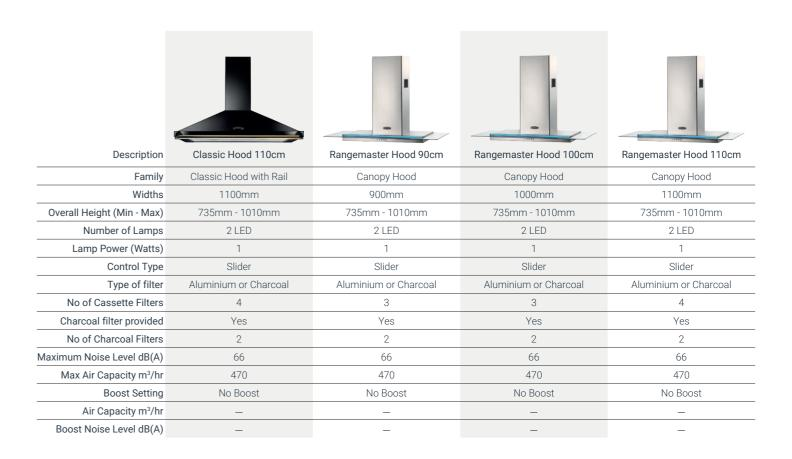


)						
te	Stainless Steel	Cream	China Blue	Cherry Red	Slate	В

	Elis	e 90	Elise	110
Fuel Type	Electric	Dual Fuel	Electric	Dual Fuel
Hob	Induction	Gas	Induction	Gas
Cast iron pan supports	-	✓	-	✓
Number of hob zones/gas burners	5	5	5	6
Multizone (2 ceramic zones and flat griddle)	-	-	-	-
Wok cradle	-	✓	-	✓
Cast aluminium griddle	-	-	-	-
Teppanyaki griddle	-	-	-	-
LPG conversion kits (hob)	-	Available	-	Available
Traditional grill pan	-	-	-	-
Glide out grill™	✓	✓	✓	✓
Deluxe glide out grill	-	-	-	-
Dual circuit variable grill	✓	✓	✓	✓
2/3/6 button timer/ programmable feature	-	-	-	-
LH Oven Capacity	79	79	79	73
RH Oven Capacity	67	67	79	73
LH Oven Function	Multifu	ınction	Multifu	ınction
RH Oven Function	Fan	ned	Fan	ned
Handy rack	✓	✓	✓	✓
Telescopic shelf	-	-	-	-
Catalytic liners	LH oven	LH oven	LH & RH	LH & RH
Enamelled liners	RH Oven	RH Oven	-	-
4th cavity	-	-	Storage	Drawer
Energy rating	A/A	A/A	A/A	A/A

Rangemaster Hoods





Rangemaster Hoods



Description	Opal Hood 90cm	Opal Hood 100cm	Elite Hood 110cm
Code	117347 117348	117344 117345	144479
Family	Opal Hood	Opal Hood	Elite Hood
Widths	900mm	1000mm	1100mm
Overall Height (Min - Max)	835mm - 1020mm	835mm - 1020mm	810mm - 1100mm
Number of Lamps	2 LED	2 LED	2 LED
Lamp Power (Watts)	1	1	1
Control Type	Touch Control	Touch Control	Push Button
Type of filter	Aluminium or Charcoal	Aluminium or Charcoal	Aluminium or Charcoal
No of Cassette Filters	3	3	4
Charcoal filter provided	Yes	Yes	Yes
No of Charcoal Filters	2	2	2
Maximum Noise Level dB(A)	67	67	67
Max Air Capacity m³/hr	605	605	610
Boost Setting	Boost	Boost	Boost
Air Capacity m ³ /hr	690	690	685
Boost Noise Level dB(A)	70	70	70



Each Leisure range cooker is prepared with methodical care, seasoned with thoughtfully selected, refined technologies and garnished with both rustic and modern designs.







		CK90C230	CK90F232	CK90G232	CK100D210K	CK100F232
	Cookmaster	Black: 119661	Black: 119657	Black: 119664	Black: 285041	Black: 117357
		Cream: 119663	Cream: 119658	Cream: 119665		Silver: 117356
D-4-il-	Cooker Fuel	Electric	Dual Fuel	Gas	Electric	Dual Fuel
Details	Colours	Black, Cream	Black, Cream	Black, Cream	Black	Black, Silver
	Pan support type	Ceramic glass	Cast Iron	Cast Iron	Ceramic glass	Cast Iron
Hob Features	Ignition	-	Mains push button	Mains push button	-	Mains push button
Burners/	No. Of Burners/Heating zones	5	5	5	5	7
Heating zones	Wok burner	-	✓	✓	-	✓
Timer	Туре	Programmable LED Timer and clock	Programmable LED Timer and clock	LED Timer and clock	Programmable LED Timer and clock	Programmable LED Timer and clock
T 1 00 0	Function	Grill	Grill	Grill	Grill	Grill
Top Left Cavity	Telescopic runner system	✓	✓	✓	-	✓
	Oven type	Fan	Fan	Conventional	Fan	Fan
	Volume (litre)	63L	63L	63L	63L	63L
Bottom Left Cavity	Energy Rating	A	A	A÷	A	A
	Oven temp range	80-240°C	80-240°C	Gas mark 1 - 9	80-240°C	80-240°C
	Removable inner door glass	✓	✓	✓	✓	✓
	Catalytic liners on side walls	✓	✓	✓	✓	✓
	Telescopic runner system	✓	✓	✓	Shelf pos 2	Shelf pos 2
	Oven type	Fan	Fan	Fan	Conventional	Conventional
	Volume (litre)	79L	79L	79L	65L	65L
Top Right	Energy Rating	A	A	Α	A	Α
Cavity	Oven temp range	80-240°C	80-240°C	80-240°C	80-240°C	80-240°C
	Removable inner door glass	✓	✓	✓	✓	✓
	Catalytic liners on side walls	✓	✓	✓	✓	✓
Bottom Right Cavity	Function	n/a	n/a	n/a	Storage	Storage
	Number of shelves	6	6	6	5	5
Accessories included	Grill Pan set	✓	✓	✓	✓	✓
ii loidded	Grill Pan handle	✓	✓	✓	✓	✓
	Net Weight (kg)	87.2	90.1	92.4	91.2	99.6
Dimensions & Weights	Gross Weight (kg)	97	100	102	102.2	108.4
	W x H X D (mm)	900 x 900 x 600	900 x 900 x 600	900 x 900 x 600	1000 x 900 x 600	1000 x 900 x 600
	Adjustable feet for levelling	✓	✓	✓	✓	✓
	Minimum Fuse Protection	40A	32A	13A	40A	32A
Installation	LPG conversion kit available	n/a	✓	-	-	✓
	Flame Safety Device (FSD) (Gas + DF only)	n/a	✓	✓	-	✓
Energy rating		A/A	A/A	A+/A	A/A	A/A

LEISURE



A/A/A





		CS90C530	CS90F530	CS90D530X	CS100F520	CS100D510X	CS110F722
	Cuisinemaster	Stainless Steel: 119655	Stainless Steel: 119653	Stainless Steel: 285043	Stainless Steel: 117354	Stainless Steel: 285042	Stainless Steel:117349
		Black: 119656	Black: 119654		Black: 117355		Black: 117350
Details	Cooker Fuel	Electric	Dual Fuel	Electric	Dual Fuel	Electric	Dual Fuel
Details	Colours	Stainless Steel, Black	Stainless Steel, Black	Stainless Steel	Stainless Steel, Black	Stainless Steel	Stainless Steel, Black
	Dedicated hob top griddle	-	✓	-	✓	-	✓
Details Hob Features Burners/ Heating zones Timer Top Left Cavity Bottom Left Cavity Top Right Cavity Bottom Right Cavity	Pan support type	Ceramic Glass	Cast Iron	Ceramic Glass	Cast Iron	Ceramic Glass	Cast Iron
	Ignition	-	Automatic		Automatic		Automatic
Details Cooke Colour Burners/ Heating zones Timer Type Top Left Cavity Bottom Left Cavity Bottom Left Cavity Top Right Cavity Bottom Right Cavity Accessories included Pan string ignition Cooke in the properties of the	No. Of Burners/Heating zones	5	5	5	5+1	5	5+1
	Wok burner	-	✓	-	✓	-	✓
Timer	Туре	Programmable LED Timer and clock	Programmable with graphical display				
	Туре	Conventional Oven + Grill	Conventional Oven + Grill	Grill	Grill	Grill	Grill
Top Loft Cavity	Removable Door Glass	✓	✓	✓	✓	✓	✓
Top Left Cavity	Telescopic runner system	✓	✓	-	✓	-	✓
	Energy Rating	A	Α	A	Α	Α	Α
	Oven type	Fan	Fan	Fan	Fan	Fan	Multi-function
	Volume (litre)	63L	63L	63L	63L	63L	72L
Bottom Left Cavity	Energy Rating	A	Α	A	Α	Α	Α
	Oven temp range	80-240°C	80-240°C	80-240°C	80-240°C	80-240°C	80-240°C
	Removable inner door glass	✓	✓	✓	✓	✓	✓
	Catalytic liners on side walls	✓	✓	✓	✓	✓	✓
	Telescopic runner system	✓	✓	Shelf pos 2	Shelf pos 2	Shelf pos 2	Shelf pos 2
	Oven type	Fan	Fan	n/a	Conventional with slow cook	Conventional with slow cook	Conventional with slow cook
Tan Diaht	Volume (litre)	79L	79L	n/a	33L	33L	33L
Cavity	Energy Rating	A	Α	n/a	Α	Α	Α
	Oven temp range	80-240°C	80-240°C	n/a	50-240°C	50-240°C	50-240°C
	Removable inner door glass	√	✓	n/a	✓	✓	✓
	Oven type	n/a	n/a	Fan	Conventional	Conventional	Fan
	Volume (litre)	n/a	n/a	79L	65L	65L	63L
Datta Dialat	Energy Rating	n/a	n/a	A	Α	Α	Α
Cavity	Oven temp range	n/a	n/a	80-240°C	80-240°C	80-240°C	80-240°C
		n/a	n/a	✓	✓	✓	✓
	Catalytic liners on side walls	n/a	n/a	n/a	✓	✓	✓
A	Number of shelves	6	6	5	6	6	6
	Grill Pan set	✓	✓	✓	✓	✓	✓
	Grill Pan handle	✓	✓	✓	✓	✓	8
D: .	Net Weight (kg)	90.9	99.6	87.0	99.6	98.9	99.6
& Weights	Gross Weight (kg)	103	108.4	102.4	108.4	109	108.4
	W x H X D (mm)	900 x 900 x 600	900 x 900 x 600	1000 x 900 x 600	1000 x 900 x 600	1000 x 900 x 600	1100 x 900 x 600
Installation	Adjustable feet for levelling	✓	✓	✓	✓	✓	✓
otanation	LPG conversion kit available	n/a	✓	n/a	✓	n/a	✓

A/A/A

A/A/A

Leisure Hoods

Model	H92PX	H92PK	H102PX	H102PK
Code	104080	104081	104078	104079
Hood Style	Chimney Hood	Chimney Hood	Chimney Hood	Chimney Hood
Recirculation Filter Included	Yes	Yes	Yes	Yes
Control	Simple Push Button Controls			
Dishwasher Safe Grease Filter	Yes	Yes	Yes	Yes
Number of Grease Filters	3	3	3	3
Number of Speeds	3	3	3	3
Illumination	2 x 1.5W LED Lights			
Extraction Capacity (m³/h)	190-325-590	190-325-590	190-325-590	190-325-590
Total Power Consumption (W)	216	216	216	216
Noise Level (dBA)	47-63-70	47-63-70	47-63-70	47-63-70
Overall Energy Efficiency Class	С	С	С	С
Fluid Dynamics (Motor) Efficiency Class	D	D	D	D
Lighting (Lamp) Efficiency Class	А	А	А	А
Grease Filtering Efficiency Class	С	С	С	С
Average Energy Consumption of the Hood per Year	94.3	94.3	94.3	94.3
Width (cm)	90	90	100	100
Colour	Stainless Steel	Black	Stainless Steel	Black

0330 123 4123 wickes.co.uk/kitchen

A/A/A

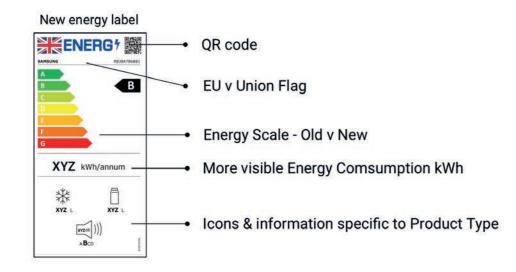
Energy efficiency rating for appliances

What's Changed?

- With a high demand for energy efficient appliances, brands began breaking through the previously set standards finding more ways for products to improve efficiency.. In 2010, the grading system expanded, introducing ratings of A+, A++ and even A+++.
- These new ratings blurred the lines between gradings and made it harder for buyers to assess an appliances' true energy efficiency.
- Today's scale has been reverted to a simpler system, with appliances awarded a rating between A and G.
- This means some products that previously rated highly, falling within the A+ categories, have shifted down the scale. This does not mean they have decreased in efficiency.
- This new, simpler scale makes it easier for buyers to detect energy efficiency. It also encourages brands to produce products that are even more energy efficient. You can now find the latest energy rating labels on all new appliances and bulbs.

How to recognise a rescaled product

ENERGY OF THE PROPERTY OF THE



What do we mean by energy efficient?

If an appliance is deemed energy efficient, it operates effectively using less energy. An energy-efficient appliance saves you money and helps you live sustainably.

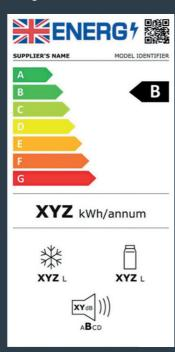
The formula to calculate energy efficiency considers how much power an appliance uses and produces. This means we look for the product that uses the least energy to provide the right amount of power.

Which product categories are changing?

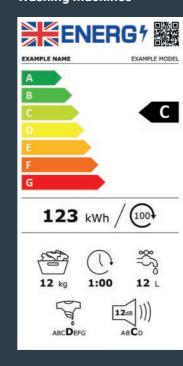
Fridges/Freezers, Washing Machines, Washer-Dryers, Dishwashers and Wine Coolers are now on the new rating system.

Changes to further product categories will occur in 2026, this will include Tumble Dryers, Range Cookers, Ovens and Hoods.

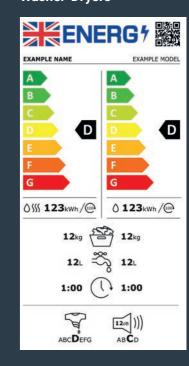
Fridges/Freezers



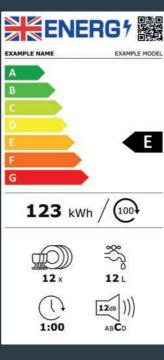
Washing Machines



Washer-Dryers



Dishwashers



Wine Coolers













For more ideas, inspiration and to stay up to date on our latest kitchen offers, follow us on Pinterest, Instagram, Facebook and TikTok and sign up to our emails at wickes.co.uk









Visit wickes.co.uk or call 0330 123 4123

Wickes Building Supplies Limited, Vision House, 19 Colonial Way, Watford, WD24 4JL.

Wickes take every care to ensure that the product design, descriptions, specifications and techniques of constructing our products are accurate at the date of printing. We constantly strive to improve our products and this may result from time to time in changes to our ranges. Please check that design, descriptions, specifications and techniques of construction described in this brochure are still valid at the time of purchase. Colours in this Brochure are as accurate as the print process will allow. © Wickes Building Supplies Limited 2024. All rights reserved. No part of this publication may be produced or transmitted in any form or by any means electronic, mechanical, photocopying, recordings or otherwise or stored in any retrieval system of any nature without the written permission of the copyright holder and the publisher.

