LUCECO

Specification Sheet

EXTERIOR LED WALL LIGHT

Product Features

- Exterior single and twin wall lights with adjustable LED heads
- Die-cast aluminium housing for increased durability
- \cdot Suitable for use and ambient, decorative or security lighting
- \cdot PIR option available for twin head version

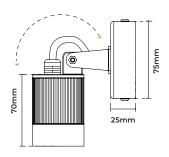




CAT NO.	ТҮРЕ	LUMINAIRE LUMENS	WATTAGE
LEXWS4B40	Single Head	360	5W
LEXWT7B40	Twin Head	720	10W
LEXWT7B40P	Twin Head PIR	720	10W

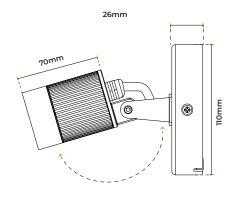
Product Drawing

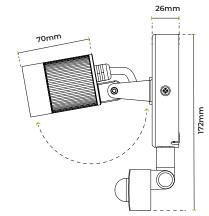
LEXWS4B40



LEXWT7B40







CAT NO.	WEIGHT (kg)	EFFICACY (Llm/cW)	CRI	FREQUENCY (Hz)	IK RATING	TEMP RANGE (°C)	AMBIENT TEMP RATED LIFE (°C)	L/B RATED LIFE
LEXWS4B40	0.4	72	>80	50-60	IK04	0 to +25	25	L70/B50
LEXWT7B40	0.77	72	>80	50-60	IK04	0 to +25	25	L70/B50
LEXWT7B40P	0.8	72	>80	50-60	IK04	0 to +25	25	L70/B50

Specification Sheet

LUCEC

STANDARD	DESCRIPTION				
EN 60598-1	Luminaires – General requirements				
EN 60598-2-1	Luminaires – Fixed general purpose				
EN 61000-3-2	Electromagnetic compatibility (EMC) – Part 3-2: Limits - for harmonic current emissions				
EN 61000-3-3	Limits - Limitation of voltage changes, voltage fluctuations and flicker in public low-voltage supply syster for equipment with rated current ≤ 16 A per phase and not subject to conditional connection				
EN 61547	Equipment for general lighting purposes – EMC immunity requirements				
EN 55015	Limits and methods of measurement of radio disturbance characteristics of electrical lighting and similar equipment				

